

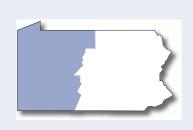
Hospital Performance Report

30 Common Medical Procedures and Treatments

Federal Fiscal Year 2004 (October 1, 2003 - September 30, 2004)



Pennsylvania Health Care Cost Containment Council September 2005



Counties included in this Report

Allegheny

Armstrong

Beaver

Bedford

Blair

Butler

Cambria

Cameron

Clarion

Clearfield

Crawford

Elk

Erie

Fayette

Forest

Greene

Indiana

Jefferson

Lawrence

McKean

Mercer

Potter

Somerset

Venango

Warren

Washington

Westmoreland

Table of Contents

Key Findings	1
Understanding this Report	2
Descriptions	6
Diagnoses	
Abnormal Heartbeat	8
Blood Clot in Extremities	10
Blood Clot in Lung	12
Chronic Obstructive Pulmonary Disease (COPD)	14
Congestive Heart Failure (CHF)	16
Diabetes with Amputation	18
Diabetes – Medical Management	20
Heart Attack – Medical Management	22
Intestinal Obstruction	24
Kidney Failure	26
Kidney and Urinary Tract Infections	28
Pneumonia – Aspiration	30
Pneumonia – Infectious	32
Respiratory Failure with Mechanical Ventilation	34
Respiratory Failure without Mechanical Ventilation	36
Septicemia	38
Stomach and Intestinal Bleeding	40
Stroke – Hemorrhagic	42
Stroke – Non-Hemorrhagic	44
Procedures	
Abdominal Aortic Aneurysm Repair	46
Colorectal Procedures	48
Gallbladder Removal – Laparoscopic	50
Gallbladder Removal – Open	52
Heart Attack – Angioplasty/Stent	54
Hip Fracture – Surgical Repair	56
Hysterectomy – Abdominal	58
Hysterectomy – Vaginal	60
Prostatectomy – Radical	62
Prostatectomy – Transurethral	64
Removal of Blockage of Neck Vessels	66

Key Findings

- Patient mortality decreased significantly in nine of the 24 treatment categories between 2002 and 2004 (in categories where three years of mortality data were available). The largest decline was in Aspiration Pneumonia, where the mortality decreased from 15.5% in 2002 to 12.9% in 2004. No procedure or treatment group showed a significant increase in mortality.
- The overall mortality rate for conditions reported for both 2002 and 2004 decreased significantly, from 4.5% in 2002 to 4.2% in 2004.
- The overall readmission rate for conditions reported for both 2002 and 2004 increased significantly, rising from 18.1% in 2002 to 18.8% in 2004.
- The overall readmission rate for complication or infection for conditions reported for both 2002 and 2004 also increased significantly, rising from 4.3% in 2002 to 4.4% in 2004.
- Among the conditions reported, Respiratory Failure with Mechanical Ventilation had the highest readmission rate for complication or infection at 12.3%, and Hysterectomy - Vaginal had the lowest rate at 2.0%.

- There were 57,822 readmissions for any reason in 2004 (for the categories covered in the report). These readmissions amounted to approximately \$1.9 billion in charges and 357,000 hospital days.
- There were 14,075 readmissions for a complication or infection in 2004 (for the categories covered in the report). These readmissions amounted to approximately \$601 million in charges and 107,000 hospital days. If readmissions for complication or infection were decreased by just 15%, then over \$90 million in charges would have been saved.
- The following conditions had significant increases in their rates of readmission from 2002 to 2004:

For these conditions, a longer length of stay in the initial hospitalization was more likely to result in a readmission within 30 days.

In addition, statewide readmission rates for complication or infection for Pneumonia - Infectious decreased significantly, declining from 6.0% in 2002 to 5.6% in 2004.

• There was wide variation in length of stay among hospitals. The condition with the most variation was Diabetes with Amputation, where hospitals' average length of stay ranged from 5.4 to 23.7 days after taking patient risk factors into account.

		mission Ra Any Reasor			mission Ra cation or Ir	
Condition	2002	2003	2004	2002	2003	2004
Stroke - Non-Hemorrhagic	13.9	14.8	15.1	4.8	5.4	5.3
Gallbladder Removal - Laparoscopic	6.6	7.0	7.5	1.9	2.0	2.3
Kidney and Urinary Tract Infections	16.7	17.4	18.2	3.9	4.1	4.3
Congestive Heart Failure	25.5	26.0	26.9	4.2	4.2	4.5

Understanding this Report

Foreword

The Pennsylvania Health Care Cost Containment Council (PHC4) was established as an independent state agency by the General Assembly and the Governor of the Commonwealth of Pennsylvania in 1986. To help improve the quality and restrain the cost of health care, PHC4 promotes health care competition through the collection, analysis and public dissemination of uniform cost and qualityrelated information. Thanks to the vision of its General Assembly, Pennsylvania has begun to build a new health care marketplace where purchasers, consumers, providers, payors, and policy makers can make more informed decisions about the delivery of health care. This Hospital Performance Report is one of a series of public reports designed to achieve this goal. Information about additional treatment and surgical categories is posted on the PHC4 Web site at www.phc4.org.

What is the purpose of the report?

Before we make a major purchase, we normally familiarize ourselves with as much information as we can gather about the available products or services. By comparing what we can learn about the quality of the product, as well as what will be charged for it, we decide on what we believe is the best quality product for the best possible price. It should be the same with health care services. Unfortunately,

the information available to consumers and purchasers to make such decisions is limited and often not widely accessible. PHC4's Hospital Performance Report can help to fill that vacuum of information and assist consumers and purchasers in making more informed health care decisions. This report can also serve as an aid to providers in highlighting additional opportunities for quality improvement and cost containment. It should not be used in emergency situations.

What is new in this report?

Clinical Conditions – This report now includes 30 conditions based on ICD-9-CM (International Classification of Diseases, Ninth Revision, Clinical Modification) codes, which specify the clinical reason(s) for a patient's hospitalization. Of the 30 codebased conditions, there are 19 diagnoses and 11 procedures. Descriptions of these conditions are on pages 6 and 7.

About this report

- This report covers inpatient hospital discharges during Federal Fiscal Year (FFY) 2004, which includes data from October 1, 2003 through September 30, 2004.
- This report is divided into three regional versions and is hospitalspecific.
- All Pennsylvania general and most specialty general acute care hospitals, regardless of bed size, are included.

• The hospital names have been shortened in many cases for formatting purposes. Hospital names may be different today than during the time period covered in this report due to mergers and name changes. A list of changes can be found on the PHC4 Web site at www.phc4.org.

Where does the data come from?

Pennsylvania hospitals are required by law to submit certain information to PHC4. The data compiled for the purpose of this publication is reported as it was submitted to PHC4 by Pennsylvania hospitals. The data was subject to standard verification processes by PHC4. In addition, hospitals are required to submit data indicating, in simple terms, "how sick the patient was" or, in technical jargon, a "severity score." The data is then risk-adjusted.

Accounting for high-risk patients

Even though two patients may be admitted to the hospital with the same illness, there may be differences in the seriousness of their conditions. In order to report fair comparisons among hospitals, PHC4 uses a complex mathematical formula to "risk-adjust" the mortality, length of stay and readmission data, meaning that hospitals receive "extra credit" for treating patients that are more seriously ill or at a greater risk than others. Risk-adjusting the

data is important because sicker patients may be more likely to die, stay in the hospital longer, or be readmitted.

A sophisticated patient risk classification system called Atlas Outcomes[™] is used to collect clinical information about hospital patients and to predict each patient's chance of mortality and expected length of stay. Atlas Outcomes[™] is a clinical information system developed by MediQual Systems, Inc.®, a business of Cardinal Health. This system is based on electronically available admit/discharge/transfer and laboratory data, as well as selected clinical data abstracted from the patient record, including EKG readings, vital signs, medical history, imaging, pathology and operative results. PHC4 also independently adjusts for other risk factors, such as poverty rate or the presence of cancer in the patient population included in this report.

A comprehensive description of the risk-adjustment techniques used for this report can be found in the *Technical Notes* on PHC4's Web site at www.phc4.org.

What is measured in the report and why is it important?

PHC4's mission is to provide the public with information that will help to improve the quality of health care services while also providing opportunities to restrain costs. The measurement of quality in health care is not an exact science. There may be a number of ways to define quality; however, for the purposes of this report, six measures are suggested. With the exception of volume of cases, each of these measures has been adjusted for patient risk. (For more information, see the previous section entitled, Accounting for high-risk patients.)

• *Volume of Cases* – For each hospital, the number of cases for each condition, after exclusions, is reported. This can give a patient or a purchaser an idea of the experience each facility has in treating such patients. Studies have suggested that, in at least some areas, the volume of cases treated by a physician or hospital can be a factor in the success of the treatment.

The number of cases represents separate hospital admissions, not individual patients. A patient readmitted several times would be included each time in the number of cases. Outcome data are not reported for hospitals that had

Understanding the Symbols

Symbols representing ratings for risk-adjusted mortality, readmissions, and length of stay outliers are displayed in the report. These symbols reflect a comparison of a hospital's actual rate and what is expected.

- Significantly higher than expected.
- O Not significantly different than expected.
- Significantly lower than expected.

fewer than five cases evaluated for a measure; such low volume cannot be considered meaningful and, as such, the outcome data are not displayed. Not Reported appears in the table when this occurs.

Note: Small or specialty hospitals may report low volume due to the unique patient population they serve or geographic location.

- Risk-Adjusted Mortality PHC4 has used risk-adjusted mortality statistics as a measure of quality since it began publishing reports in 1989. To determine the mortality rating, PHC4 compares the number of patients one could reasonably expect to die in a given hospital in a given condition with the actual number of deaths.
- *Risk-Adjusted Length of Stay* The length of time a patient stays in the hospital can reflect how successful the hospital is in providing treatment and has an impact on the resources used in delivering treatment.
- Risk-Adjusted Length of Stay
 Outliers Length of stay "outliers" are abnormally short or
 long hospitalizations those
 individual hospitalizations where
 the difference between the actual
 and expected length of stay was
 in the top (long length of stay
 outliers) or bottom (short length
 of stay outliers) 5% of all statewide hospitalizations. They are
 the hospitalizations where the
 difference between the actual and
 expected length of stay was above
 or below the normal range for all

hospitalizations in the state. For any one hospital, the outlier rate is the number of outliers divided by the total number of hospitalizations. Length of stay may be an important quality of care indicator; however, many factors affect length of stay, some of which are beyond the hospital's control. Abnormally short or long hospital stays may result from factors, such as payor expectations, complications, clinical treatment advancements, or avoidable admissions due to inadequate health and social support in the community. Reported ratings should be interpreted cautiously and do not necessarily indicate high or low quality care.

• Risk-Adjusted Readmissions -A readmission is defined as a subsequent acute care hospitalization, for any reason in any Pennsylvania hospital, where the admit date is within 30 days of the discharge date of the original hospitalization. To determine the risk-adjusted readmission rating, PHC4 compares the number of patients one could reasonably expect to be readmitted in a given hospital in a given condition with the actual number of readmissions. The methodology was designed to limit planned readmissions; however, some may still be included. While some re-hospitalizations can be expected, high quality care may

- lessen the need for subsequent hospitalizations.
- Risk-Adjusted Readmissions for Complication/Infection The risk-adjusted readmission rating (discussed above) takes into consideration all subsequent hospitalizations within 30 days of the discharge date of the original hospitalization. However, this measure includes only readmissions with a principal diagnosis of a complication/infection (see the Technical Notes on the PHC4 Web site, www.phc4.org, for a detailed description).

Other data issues

- **Do Not Resuscitate Cases** The mortality analysis includes Do Not Resuscitate (DNR) cases. Since DNR is defined and utilized differently across PA hospitals, such records are retained in the analysis to avoid potential biases in mortality ratings.
- Not all data is reported for all measures. For example, readmission rates are not reported for Heart Attack – Medical Management because subsequent admissions are often planned.

Hospital charges

This report also includes the average hospital charge for each of the 30 code-based conditions. While charges are what the hospital reports on the billing form, they may not accurately represent the amount a hospital receives in

payment for the services it delivers. Hospitals usually receive less in actual payments than the listed charge. However, charges are the only data compiled that reflect the relative cost of all services provided by hospitals. Consequently, hospital charges are used almost universally by those attempting to assess the costs of health care.

A look at the financial data submitted by hospitals to PHC4 can shed some light on the relationship between the amount hospitals charge or bill for services, and the amount they receive in Net Patient Revenue (NPR). According to PHC4's Hospital Financial Analysis 2004, Volume One, Pennsylvania hospitals received, on average statewide, \$.29 in NPR for every dollar that they charged in Fiscal Year 2004 (ending 7/1/03 through 6/30/04).

Within the geographic area covered in this report, hospitals received, on average, \$.34 in NPR for every dollar charged. Broken down even further, hospitals within Southwestern Pennsylvania received, on average, \$.33 in NPR for every dollar charged, Northwestern Pennsylvania hospitals received an average of \$.36 on the dollar, and hospitals in the Southern Allegheny regions (Somerset, Johnstown, Altoona areas) received an average of \$.40 on the dollar.

These regional figures are aggregate only and cannot be

applied to individual hospitals or individual average charges for conditions to calculate actual payment figures. This is due to substantial variation in hospital charges from hospital to hospital and from insurance product line to product line. There is also substantial variation in actual payments that hospitals receive for specific services. Actual payments to hospitals are imposed by Medicare and Medicaid, or result from negotiations with insurance companies, other thirdparty payors, and even individual patients.

How to use the report

- Patients/Consumers can use this report as an aid in making decisions about where to seek treatment for the conditions detailed in this report. As with any health care decision, PHC4 urges the reader to use this report in conjunction with a physician or other health care provider when making a health care decision.
- Group Benefits Purchasers/ Insurers can use this report as part of a process in determining where employees, subscribers, members, or participants should go for their health care.
- Health Care Providers can use this report as an aid in identifying opportunities for quality improvement and cost containment.

- Policy Makers/Public Officials can use this report to enhance their understanding of health care issues, to ask provocative questions, to raise public awareness of important issues and to help constituents identify quality health care options.
- All of the previously mentioned groups can use this
 information to raise important
 questions about why differences
 exist in the quality and efficiency
 of care.

This report can be used as a tool. It should not be used to generalize about the overall quality of care at a hospital, but instead to examine hospital performance in specific treatment categories. The measurement of quality is highly complex, and the information used to capture such measures is limited. A hospital death is frequently an unavoidable consequence of a patient's medical condition. Hospitals and physicians may do everything right, and the patient can still die. However, the statistical methods used eliminate many of the clinical and medical differences among the patients in different hospitals, thereby allowing us to explore the real differences in the measures presented in this report. The pursuit of these issues can play an important and constructive role in raising the quality while restraining the cost of health care in the Commonwealth of Pennsylvania.

Non-compliant hospitals

Hospitals are required under Pennsylvania law (Act 14) to submit timely, accurate health care data to PHC4. PHC4, acting upon the advice of its Technical Advisory Group, a panel of physicians and other health care experts, has determined that hospitals missing the required UB-92 data or patient severity scores in excess of or equal to 10% overall are non-compliant with state law and are excluded from this report. These hospitals are listed below. Although hospitalization data specific to noncompliant hospitals is not shown in this report, these records have been included in the overall analysis for the measures included in this report, and thus are reflected in the statewide and regional totals.

Hospitals excluded from this report due to non-compliance

No hospitals were excluded due to non-compliance.

Code-Based Diagnosis Descriptions

Abnormal Heartbeat: Abnormal heart rate or rhythm including tachycardia, bradycardia, fibrillation, flutter and heart block. Does not include heart attack, congenital heart defects, or heart valve disorders.

Blood Clot in Extremities:

Inflammation of a blood vessel with the formation of a thrombus (blood clot) in a deep or superficial vein involving the legs, arms, and other parts of the body. Includes deep vein thrombosis (DVT).

Blood Clot in Lung: The formation of a thrombus (blood clot) and/or infarction (damage or death) of the lung tissue. Often called pulmonary embolism or pulmonary infarct.

Chronic Obstructive Pulmonary Disease (COPD): Chronic lung disease where breathing is difficult due to airway narrowing, excess mucus production or inflammation. It is caused most frequently by bronchitis, asthma, or emphysema.

Congestive Heart Failure (CHF):

Heart failure occurs when the heart loses its ability to pump enough blood through the body. Heart failure usually worsens over time as the heart gradually loses its pumping ability and works less efficiently, resulting in high blood pressure and fluid collection in the lungs.

Diabetes with Amputation:

Includes patients who have diabetes and undergo an amputation of the arm, leg, or toe.

Diabetes - Medical Management:

Includes patients hospitalized for control of blood sugar. Conditions include coma, high blood sugar crisis, and fluid imbalances. Kidney, eye,

nerve, or blood vessel damage related to diabetes are included.

Heart Attack - Medical

Management: A heart attack (myocardial infarction) occurs when there is blockage or obstruction in the blood vessels that supply oxygen to the heart muscle causing an infarction (damage or death) to an area of the heart. Included are heart attack patients who were treated without a balloon (angioplasty) procedure or open heart surgery.

Intestinal Obstruction: Partial or complete blockage of the intestine often caused by scar tissue, tumors, twisting and kinking, or decreased blood supply that prevents the contents in the intestine from passing beyond the blockage.

Kidney Failure: Short and longterm kidney (renal) failure due to high blood pressure, heart disease, or damage to kidney tissue. Does not include dialysis or transplants.

Kidney and Urinary Tract Infections: Acute and chronic infections of the kidney and urinary tract. Does not include urinary stone or urinary symptoms, such as frequency, bleeding, or pain.

Pneumonia – Aspiration:

Inflammation of the lungs and bronchial tubes caused by inhaling foreign material, such as food, drink, vomit, or secretions from the mouth into the lungs. Does not include infectious pneumonia.

Pneumonia – Infectious: Simple pneumonia (inflammation of the lung) includes viral and bacterial pneumonia, as well as pleurisy, an inflammation of the membrane surrounding the lungs.

Respiratory Failure with

Mechanical Ventilation: Failure of the lungs to support the exchange of essential gases (oxygen and carbon dioxide), making the use of mechanical ventilation necessary. A mechanical ventilator ("breathing machine") delivers oxygen through a tube placed in the mouth or nose into the trachea (windpipe). The breathing machine can be set to help or completely control breathing.

Respiratory Failure without Mechanical Ventilation: Inability of the lungs to support the exchange of essential gases (oxygen and carbon dioxide) without the need for mechanical ventilation.

Stomach and Intestinal Bleeding:

Bleeding from ulcers or areas of inflammation in the stomach, small or large intestine, rectum, or esophagus (muscular tube that connects the mouth to the stomach).

Septicemia: Also known as blood poisoning, is a system-wide infection of the patient's blood. Does not include post-operative or post-injury infections.

Stroke – Hemorrhagic: Stroke is a cardiovascular disease that affects the blood vessels supplying blood to the brain. In hemorrhagic strokes, a blood vessel in the brain breaks or ruptures and causes bleeding (hemorrhage) within or around the brain.

Stroke – Non-hemorrhagic: In ischemic (non-hemorrhagic) strokes, a blood clot blocks a blood vessel in the brain or an artery leading to the brain. This is the most common type of stroke. Transient ischemic attack (temporary stroke symptoms) is not included.

Code-Based Procedure Descriptions

Abdominal Aortic Aneurysm

Repair: An abdominal aortic aneurysm (AAA) is a bulge in the aorta (the aorta is the main blood vessel coming from the heart that supplies blood to all organs) in the abdomen. Does not include endovascular (minimally invasive graft technique) repairs or ruptured aneurysm repairs.

Colorectal Procedures: The majority of colorectal procedures are performed in relation to the presence of cancer or diverticulitis (inflammation of part of the lower digestive tract). Does not include patients with abdominal trauma.

Gallbladder Removal -

Laparoscopic: Cholecystectomy is the operation for removal of the gallbladder. Included are patients who underwent this type of surgery carried out with a laparoscope (microscopic camera) through 3 or 4 small incisions.

Gallbladder Removal - Open:

Traditional gallbladder removal surgery that is carried out through an incision in the right side of the upper abdomen.

Heart Attack - Angioplasty/Stent:

Treatment (called percutaneous translumial coronary angioplasty or PTCA) of a heart attack using special balloons to open up obstructed arteries and increase blood flow to the heart. Often, a stent (a mesh tube) is inserted in the blocked or narrowed artery to open it wider and prevent renarrowing or recurring blockage. Does not include coronary artery bypass graft surgery (CABG).

Hip Fracture - Surgical Repair:

Fracture ("broken bone") of the hip involves the top portion of the femur (thigh bone). Surgical repair includes inserting a pin, rod or screw into the bone to hold the fracture together for healing or may also include a partial or total hip joint replacement.

Hysterectomy – Abdominal: An operation, performed through an abdominal incision, to remove the uterus (womb) and sometimes the ovaries and fallopian tubes. This type of surgery is performed when vaginal or laparoscopic approaches are deemed inappropriate for a variety of conditions, including female cancers, uterine fibroids, endometriosis, pelvic trauma, and uterine or vaginal prolapse.

Hysterectomy – Vaginal: Includes hysterectomy through a vaginal approach and those laparoscopically (use of microscopic camera) assisted. Includes hysterectomy performed for a variety of conditions such as female cancers, pelvic trauma, uterine fibroids, and endometriosis.

Prostatectomy – Radical: Radical prostatectomy is the surgical removal of the entire prostate. This type of surgery is usually performed when localized cancer is present.

Prostatectomy – Transurethral:

This type of surgery involves the surgical removal of part of the prostate gland and is usually done to relieve urinary symptoms caused by benign (non-cancerous) enlargement of the prostate.

Removal of Blockage of Neck

Vessels: This procedure, also known as a carotid endarterectomy, is performed to prevent strokes. It involves removal of blockages, complete or partial, in the two arteries (carotid arteries) that supply the brain with blood and oxygen.

Information about additional treatment and surgical categories is posted on the Web site at www.phc4.org

Abnormal Heartbeat

					Outlie	r Cases		Readmi	ssion Rating	
		Mortality	Length	Short Len	gth of Stay	Long Len	gth of Stay	For	For Complication	Лионамо
Hospital	Cases	Rating	of Stay	%	Rating	%	Rating	Any Reason	or Infection	Average Charge
Aliquippa Community	58	•	4.9	1.7	•	10.3	•	•	•	\$15,445
Allegheny General	501	⊙	3.4	3.2	⊙	4.0	⊙	⊙	⊙	\$21,519
Alle-Kiski	282	⊙	3.4	6.1	⊙	3.6	⊙	·	⊙	\$16,084
Altoona	288	⊙	3.4	8.8		4.2	⊙	•	•	\$15,433
Armstrong County Memorial	120	⊙	3.7	2.5	⊙	3.4	⊙	⊙	⊙	\$12,346
Bon Secours Holy Family	114	\odot	3.4	5.5	⊙	2.7	⊙	⊙	⊙	\$10,674
Bradford Regional	103	⊙	3.0	5.9	⊙	1.0	⊙	⊙	⊙	\$12,610
Brookville	54	⊙	2.6	3.7	⊙	0.0	⊙	⊙	⊙	\$7,793
Brownsville General	48	\odot	2.8	4.2	⊙	0.0	⊙	⊙	⊙	\$9,400
Butler Memorial	414	⊙	3.1	3.9	⊙	2.0	0	⊙	⊙	\$12,304
Canonsburg General	142	⊙	3.4	5.8	⊙	2.9	⊙	·	⊙	\$16,845
Charles Cole Memorial	46	⊙	3.0	6.7	⊙	0.0	⊙	·	⊙	\$9,178
Clarion	129	⊙	2.5	11.1	•	0.8	0	⊙	•	\$7,987
Clearfield	101	⊙	3.6	3.0	⊙	3.0	⊙	0	⊙	\$12,303
Conemaugh Valley Memorial	363	O	3.5	6.1	•	3.9	•	0	O	\$16,812
Corry Memorial	35	O	2.9	11.8	•	0.0	•	0	0	\$12,104
DuBois Regional	208	⊙	2.7	8.2	•	0.5	0	0	•	\$11,167
Elk Regional	79	O	2.8	10.1	•	0.0	0	0	O	\$16,165
Ellwood City	60	O	4.1	1.7	•	5.1	O	0	•	\$10,777
Forbes Regional	317	O	3.9	4.5	•	3.5	O	•	•	\$17,209
Frick	132	⊙	3.7	3.1	⊙	4.6	⊙	⊙	⊙	\$10,970
Greene County Memorial	55	⊙	2.3	9.1	•	0.0	•	•	•	\$7,078
Hamot	493	⊙	3.3	9.2	•	3.3	⊙	⊙	⊙	\$18,341
Highlands	64	⊙	2.9	4.7	⊙	0.0	⊙	⊙	⊙	\$8,783
Indiana Regional	202	⊙	3.4	3.5	⊙	4.0	⊙	⊙	⊙	\$13,682
Jameson Memorial	252	⊙	3.2	5.2	⊙	2.8	⊙	·	⊙	\$11,910
Jefferson Regional	505	⊙	3.5	6.4	⊙	4.0	⊙	•	⊙	\$12,509
Kane Community	29	⊙	3.5	0.0	⊙	0.0	⊙	⊙	⊙	\$11,739
Latrobe Area	294	⊙	3.3	6.5	⊙	2.4	0	⊙	⊙	\$15,760
Magee-Womens	0	NR	NR	NR	NR	NR	NR	NR	NR	NR
Meadville	170	⊙	3.5	3.0	⊙	2.4	⊙	•	⊙	\$9,273
Medical Center Beaver	320	⊙	3.6	4.7	⊙	3.4	⊙	⊙	⊙	\$12,186
Mercy Jeannette	136	⊙	4.0	2.2	⊙	5.2	•	·	•	\$14,184
Mercy Pittsburgh	431	⊙	4.2	2.8	0	9.4	•	⊙	⊙	\$20,763
Meyersdale Community	14	•	3.1	0.0	•	0.0	•	•	⊙	\$10,968

- Significantly higher than expected.
- Not significantly different than expected.
- O Significantly lower than expected.
- NR Not reported. Had fewer than five cases evaluated.

Abnormal Heartbeat

					Outlie	r Cases	Readmi	1		
		Mortality	Length	Short Ler	ngth of Stay	Long Len	gth of Stay	For Any	For Complication	Avorago
Hospital	Cases	Rating	of Stay	%	Rating	%	Rating	Reason	or Infection	Average Charge
Millcreek Community	50	⊙	4.3	0.0	•	10.2	•	•	O	\$16,153
Miners	25	⊙	3.9	0.0	⊙	4.2	⊙	⊙	•	\$14,662
Monongahela Valley	291	⊙	4.0	2.8	⊙	5.9	⊙	⊙	•	\$17,584
Monsour	37	⊙	4.9	0.0	⊙	22.2			•	\$20,490
Nason	49	⊙	3.3	4.1	\odot	4.1	⊙	\odot	•	\$9,714
Ohio Valley General	162	⊙	3.2	2.5	\odot	1.3	0	⊙	•	\$14,553
Punxsutawney Area	64	⊙	3.0	3.1	⊙	0.0	⊙	⊙	•	\$8,479
Saint Vincent Health	438	⊙	3.2	7.4		2.1	0	⊙	•	\$30,896
Sewickley Valley	227	⊙	3.2	5.0	\odot	1.8	0	\odot	•	\$11,199
Sharon Regional	239	⊙	3.8	2.1	0	4.2	⊙	⊙	•	\$16,143
Somerset Center Health	151	O	3.7	3.4	•	7.4	•	O	O	\$10,932
St Clair Memorial	444	⊙	3.9	3.6	\odot	4.8	⊙	\odot	•	\$15,476
Suburban General/Pgh	90	⊙	3.1	6.7	⊙	0.0	0	⊙	•	\$15,545
Titusville Area	34	⊙	2.9	8.8	⊙	0.0	⊙	⊙	•	\$9,356
Tyrone	21	⊙	4.2	0.0	\odot	10.0	⊙	⊙	•	\$10,613
Uniontown	215	⊙	3.5	3.3	\odot	3.3	⊙	⊙	•	\$10,082
United Community	64	⊙	2.8	9.5	⊙	1.6	⊙	⊙	•	\$13,066
UPMC Bedford	68	⊙	2.6	5.9	⊙	1.5	⊙	⊙	•	\$7,800
UPMC Braddock	130	⊙	3.9	2.4	⊙	4.8	⊙	⊙	•	\$13,847
UPMC Horizon	165	⊙	3.4	6.7	⊙	5.5	⊙	⊙	•	\$11,727
UPMC Lee Regional	215	⊙	3.4	7.5	⊙	6.6	⊙	⊙	•	\$12,355
UPMC McKeesport	234	⊙	4.0	5.1	⊙	6.8	⊙	⊙	•	\$15,507
UPMC Northwest	167	O	3.3	4.8	•	1.8	•	•	•	\$10,303
UPMC Passavant	422	⊙	3.4	5.8	•	1.9	0	•	•	\$18,500
UPMC Passavant Cranberry	34	⊙	3.4	0.0	⊙	0.0	⊙	⊙	•	\$17,998
UPMC Presby Shadyside	1,265	⊙	3.8	3.8	⊙	5.4	⊙	⊙	•	\$25,092
UPMC South Side	135	⊙	4.1	1.5	•	7.4	•	•	•	\$18,548
UPMC St Margaret	305	0	3.4	4.6	•	2.0	0	•	O	\$19,858
Warren General	94	0	4.1	1.1	•	6.5	0	•	•	\$13,956
Washington	373	•	3.6	6.5	•	5.4	•	•	•	\$16,948
Western Pennsylvania	440	•	3.6	2.8	0	4.4	•	•	•	\$20,052
Westmoreland Regional	411	⊙	3.5	4.4	•	2.9	•	•	•	\$14,809
Windber	69	•	2.8	5.8	•	0.0	•	•	•	\$10,408
Western Pennsylvania	13,698		3.5	4.9		3.9				\$16,868
TOTAL: Statewide	41,030		3.5	5.0		5.0				\$25,211



[•] Not significantly different than expected.

NR Not reported. Had fewer than five cases evaluated.

O Significantly lower than expected.

Blood Clot in Extremities

Outlier Cases

					Vutile	i Cases		
		Mortality	Length	Short Ler	ngth of Stay	Stay Long Length of Stay		
Hospital	Cases	Rating	of Stay	%	Rating	%	Rating	Average Charge
Aliquippa Community	15	0	5.9	0.0	<u></u>	20.0	•	\$6,521
Allegheny General	66	O	3.7	7.6	<u></u>	4.5	•	\$10,917
Alle-Kiski	87	O	4.6	5.7	<u></u>	5.7	•	\$8,385
Altoona	51	0	3.9	5.9	O	3.9	•	\$7,829
Armstrong County Memorial	44	0	4.0	4.5	O	4.5	•	\$4,551
Bon Secours Holy Family	14	0	5.7	0.0	O	7.1	•	\$6,740
Bradford Regional	24	0	5.1	4.2	<u></u>	4.2	•	\$6,313
Brookville	36	0	3.7	2.8	O	0.0	•	\$4,576
Brownsville General	7	•	4.5	0.0	O	0.0	⊙	\$4,973
Butler Memorial	97	0	4.0	2.1	⊙	3.1	•	\$6,271
Canonsburg General	36	0	5.9	0.0	<u></u>	13.9	•	\$10,140
Charles Cole Memorial	18	0	4.9	0.0	O	11.1	•	\$5,743
Clarion	27	0	4.2	0.0	<u></u>	0.0	•	\$4,753
Clearfield	28	⊙	4.7	0.0	⊙	3.6	•	\$8,263
Conemaugh Valley Memorial	103	0	4.2	10.7	•	5.8	•	\$8,564
Corry Memorial	17	⊙	4.1	0.0	⊙	0.0	•	\$5,701
DuBois Regional	32	O	4.6	3.1	<u></u>	0.0	•	\$8,735
Elk Regional	22	0	3.6	0.0	⊙	0.0	•	\$5,088
Ellwood City	7	0	5.9	0.0	⊙	14.3	•	\$8,089
Forbes Regional	85	⊙	4.9	0.0	0	6.0	•	\$8,214
Frick	47	0	4.3	2.2	<u></u>	0.0	•	\$5,186
Greene County Memorial	19	0	4.1	10.5	O	0.0	•	\$5,314
Hamot	65	⊙	4.9	4.6	⊙	6.2	•	\$10,892
Highlands	21	0	4.0	9.5	<u></u>	0.0	•	\$4,131
Indiana Regional	40	⊙	4.4	5.0	⊙	2.5	•	\$6,875
Jameson Memorial	61	0	5.1	0.0	O	3.3	•	\$6,098
Jefferson Regional	124	0	4.7	4.9	<u></u>	0.8	0	\$5,790
Kane Community	14	•	3.5	7.1	•	0.0	•	\$5,878
Latrobe Area	27	•	3.1	18.5	•	7.4	•	\$5,956
Magee-Womens	6	⊙	3.6	33.3	•	0.0	•	\$10,139
Meadville	46	⊙	5.4	2.2	•	4.3	•	\$5,738
Medical Center Beaver	103	⊙	4.7	5.8	•	4.9	•	\$7,086
Mercy Jeannette	39	⊙	4.4	5.1	•	2.6	•	\$5,296
Mercy Pittsburgh	65	⊙	5.2	6.3	•	6.3	•	\$12,104
Meyersdale Community	9	<u> </u>	4.7	0.0	<u></u>	0.0	<u> </u>	\$5,584

- Significantly higher than expected.
- Not significantly different than expected.
- O Significantly lower than expected.
- NR Not reported. Had fewer than five cases evaluated.

Blood Clot in Extremities

Outlier Cases

		Montalitu	Length	Short Length of Stay		Long Len	gth of Stay	Average
Hospital	Cases	Mortality Rating	of Stay	%	Rating	%	Rating	Charge
Millcreek Community	29	0	5.4	3.4	<u> </u>	3.4	<u> </u>	\$8,284
Miners	8	•	3.8	0.0	⊙	0.0	•	\$8,034
Monongahela Valley	74	⊙	5.4	1.4	•	12.2	•	\$10,236
Monsour	7	<u> </u>	5.0	14.3	⊙	0.0	⊙	\$7,934
Nason	10	⊙	3.8	10.0	•	0.0	⊙	\$3,524
Ohio Valley General	15	0	4.6	6.7	•	6.7	O	\$9,112
Punxsutawney Area	15	0	5.7	0.0	•	6.7	O	\$4,623
Saint Vincent Health	73	⊙	4.8	2.7	0	5.5	⊙	\$15,208
Sewickley Valley	42	0	3.9	7.3	•	0.0	O	\$7,389
Sharon Regional	41	0	4.1	5.0	•	5.0	O	\$9,290
Somerset Center Health	36	⊙	5.1	5.6	0	5.6	O	\$6,921
St Clair Memorial	68	0	4.7	3.0	•	3.0	O	\$9,429
Suburban General/Pgh	32	0	3.8	3.2	•	3.2	O	\$7,762
Titusville Area	11	⊙	4.6	0.0	0	9.1	O	\$6,437
Tyrone	6	0	5.4	0.0	•	16.7	O	\$6,646
Uniontown	43	0	4.7	2.3	•	4.7	O	\$5,292
United Community	15	0	3.9	6.7	•	0.0	O	\$6,668
UPMC Bedford	12	0	2.7	16.7	•	0.0	O	\$3,593
UPMC Braddock	29	0	4.2	6.9	•	0.0	O	\$9,034
UPMC Horizon	50	0	3.8	6.0	•	2.0	O	\$5,025
UPMC Lee Regional	36	0	4.6	0.0	⊙	2.9	O	\$7,662
UPMC McKeesport	49	0	4.5	10.2	•	8.2	O	\$10,575
UPMC Northwest	33	0	3.5	9.1	•	6.1	O	\$5,331
UPMC Passavant	61	0	4.6	4.9	•	4.9	O	\$11,418
UPMC Passavant Cranberry	4	NR	NR	NR	NR	NR	NR	NR
UPMC Presby Shadyside	184	0	4.2	4.4	⊙	3.3	O	\$16,267
UPMC South Side	40	0	5.2	0.0	•	2.6	O	\$9,002
UPMC St Margaret	73	0	4.2	6.8	⊙	0.0	0	\$10,773
Warren General	23	0	4.6	4.3	•	0.0	O	\$7,668
Washington	59	•	4.1	8.6	•	0.0	O	\$8,523
Western Pennsylvania	60	•	3.7	13.8	•	5.2	•	\$12,531
Westmoreland Regional	78	⊙	4.3	3.8	⊙	2.6	⊙	\$7,161
Windber	20	•	4.2	0.0	•	0.0	O	\$5,186
Western Pennsylvania	2,838		4.5	4.8		4.0		\$8,448
TOTAL: Statewide	7,839		4.4	5.0		5.0		\$13,829



[•] Not significantly different than expected.

NR Not reported. Had fewer than five cases evaluated.

O Significantly lower than expected.

Blood Clot in Lung

Outlier Cases

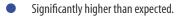
		Mortality	Length	Short Length of Stay		Long Len	gth of Stay	Average	
Hospital	Cases	Rating	of Stay	%	Rating	%	Rating	Charge	
Aliquippa Community	4	NR	NR	NR	NR	NR	NR	NR	
Allegheny General	85	0	5.0	8.4	•	4.8	•	\$19,651	
Alle-Kiski	56	0	5.8	1.9	•	1.9	•	\$15,415	
Altoona	36	0	4.7	8.8	•	0.0	•	\$10,896	
Armstrong County Memorial	20	0	4.8	5.0	•	0.0	•	\$9,754	
Bon Secours Holy Family	9	0	5.9	0.0	•	11.1	•	\$11,057	
Bradford Regional	11	O	5.5	0.0	•	9.1	•	\$9,992	
Brookville	36	0	4.1	8.8	•	0.0	•	\$7,091	
Brownsville General	12	⊙	5.9	0.0	•	0.0	•	\$9,903	
Butler Memorial	25	•	4.7	9.5	•	0.0	•	\$9,644	
Canonsburg General	16	O	6.2	0.0	⊙	0.0	•	\$16,219	
Charles Cole Memorial	14	0	6.4	0.0	·	0.0	•	\$9,365	
Clarion	15	⊙	4.3	7.7	⊙	0.0	•	\$6,963	
Clearfield	8	0	5.8	0.0	•	0.0	•	\$15,333	
Conemaugh Valley Memorial	65	0	5.6	4.7	•	4.7	•	\$15,176	
Corry Memorial	7	0	4.9	0.0	•	0.0	•	\$10,315	
DuBois Regional	18	0	5.3	5.6	⊙	0.0	•	\$15,443	
Elk Regional	2	NR	NR	NR	NR	NR	NR	NR	
Ellwood City	13	0	7.0	7.7	•	7.7	•	\$9,697	
Forbes Regional	55	0	7.0	0.0	•	5.5	•	\$17,195	
Frick	16	0	5.5	0.0	•	7.1	•	\$9,456	
Greene County Memorial	6	0	5.0	0.0	•	0.0	•	\$8,161	
Hamot	71	0	6.6	0.0	•	2.9	•	\$18,669	
Highlands	5	⊙	4.1	0.0	⊙	0.0	•	\$8,636	
Indiana Regional	44	O	5.4	7.1	•	4.8	•	\$10,969	
Jameson Memorial	43	O	6.7	4.8	⊙	7.1	•	\$11,427	
Jefferson Regional	72	⊙	6.0	5.6	•	4.2	•	\$10,457	
Kane Community	3	NR	NR	NR	NR	NR	NR	NR	
Latrobe Area	32	0	5.1	3.3	•	0.0	•	\$14,079	
Magee-Womens	5	•	5.5	0.0	•	20.0	•	\$18,469	
Meadville	44	•	6.9	0.0	•	7.3	⊙	\$9,904	
Medical Center Beaver	61	⊙	6.1	3.4	•	5.2	•	\$12,029	
Mercy Jeannette	17	•	5.7	0.0	•	0.0	•	\$11,075	
Mercy Pittsburgh	36	•	8.1	2.9	•	17.6	•	\$26,675	
Meyersdale Community	0	NR	NR	NR	NR	NR	NR	NR	

- Significantly higher than expected.
- Not significantly different than expected.
- O Significantly lower than expected.
- R Not reported. Had fewer than five cases evaluated.

Blood Clot in Lung

Outlier Cases

		M Pt.	1	Short Length of Stay		Long Length of Stay		
Hospital	Cases	Mortality Rating	Length of Stay	%	Rating	%	Rating	Average Charge
Millcreek Community	4	NR	NR	NR	NR	NR	NR	NR
Miners	11	•	4.8	9.1	•	0.0	0	\$11,615
Monongahela Valley	33	<u> </u>	6.7	3.1	⊙	6.3	0	\$16,394
Monsour	1	NR	NR	NR	NR	NR	NR	NR
Nason	13	·	6.7	0.0	•	7.7	·	\$10,677
Ohio Valley General	10	⊙	5.3	0.0	⊙	10.0	⊙	\$15,769
Punxsutawney Area	5	⊙	5.6	0.0	⊙	0.0	⊙	\$8,362
Saint Vincent Health	75	\odot	6.8	2.7	⊙	12.3		\$31,328
Sewickley Valley	33	⊙	5.5	0.0	⊙	6.3	•	\$14,450
Sharon Regional	26	•	5.1	4.0	•	0.0	0	\$12,539
Somerset Center Health	14	⊙	6.1	0.0	•	0.0	•	\$11,007
St Clair Memorial	74	⊙	5.8	5.6	•	9.7	•	\$15,355
Suburban General/Pgh	5	•	6.6	0.0	•	0.0	•	\$16,007
Titusville Area	14	•	4.4	14.3	•	0.0	0	\$8,090
Tyrone	1	NR	NR	NR	NR	NR	NR	NR
Uniontown	29	•	5.9	0.0	•	0.0	•	\$7,807
United Community	3	NR	NR	NR	NR	NR	NR	NR
UPMC Bedford	15	•	4.8	0.0	•	0.0	•	\$7,980
UPMC Braddock	16	•	5.5	0.0	•	0.0	•	\$11,255
UPMC Horizon	31	0	5.6	6.7	•	0.0	•	\$10,177
UPMC Lee Regional	27	•	5.6	0.0	•	0.0	•	\$13,344
UPMC McKeesport	23	•	6.0	14.3	•	9.5	•	\$17,529
UPMC Northwest	41	0	5.3	2.6	•	5.1	O	\$10,725
UPMC Passavant	88	0	5.9	2.4	•	2.4	•	\$18,094
UPMC Passavant Cranberry	6	•	3.4	0.0	•	0.0	•	\$11,736
UPMC Presby Shadyside	221	•	5.3	5.6	•	3.2	•	\$29,071
UPMC South Side	6	0	6.1	0.0	•	0.0	•	\$17,948
UPMC St Margaret	56	•	5.1	5.9	•	0.0	•	\$16,289
Warren General	10	•	7.6	0.0	•	10.0	•	\$14,253
Washington	28	•	4.2	10.7	•	0.0	•	\$12,980
Western Pennsylvania	71	•	5.2	11.4	•	2.9	•	\$22,660
Westmoreland Regional	19	•	6.9	0.0	•	10.5	•	\$13,127
Windber	7	•	5.6	0.0	•	0.0	•	\$9,659
Western Pennsylvania	1,978		5.7	4.2		4.2		\$16,248
TOTAL: Statewide	5,527		5.8	5.0		5.0		\$23,953



 $[\]odot$ Not significantly different than expected.

NR Not reported. Had fewer than five cases evaluated.

O Significantly lower than expected.

Chronic Obstructive Pulmonary Disease (COPD)

					Outlie	r Cases		Readmi	1	
		Mortality	Lammath	Short Len	gth of Stay	Long Len	gth of Stay	For	For	Avenage
Hospital	Cases	Rating	Length of Stay	%	Rating	%	Rating	Any Reason	Complication or Infection	Average Charge
Aliquippa Community	40	O	5.4	2.6	⊙	0.0	⊙	⊙	•	\$9,013
Allegheny General	219	⊙	4.4	6.9	⊙	4.1	⊙	⊙	•	\$15,887
Alle-Kiski	237	O	4.0	10.6	•	3.0	⊙	•	•	\$9,485
Altoona	232	⊙	4.3	11.1	•	4.9	•	⊙	⊙	\$9,783
Armstrong County Memorial	107	\odot	4.6	5.8	\odot	3.8	⊙	⊙	⊙	\$6,128
Bon Secours Holy Family	103	•	5.0	2.1	•	4.1	•	•	•	\$8,744
Bradford Regional	119	•	4.8	4.2	•	2.5	•	0	O	\$8,428
Brookville	90	⊙	4.4	2.3	O	0.0	0	⊙	•	\$5,514
Brownsville General	84	•	4.7	2.4	•	1.2	•	•	•	\$7,010
Butler Memorial	213	•	4.5	3.8	•	0.9	0	•	O	\$8,174
Canonsburg General	145	⊙	4.3	5.5	•	3.4	•	⊙	⊙	\$10,645
Charles Cole Memorial	85	O	4.4	4.7	⊙	5.9	⊙	⊙	⊙	\$5,492
Clarion	86	O	3.9	5.9	O	2.4	⊙	O	•	\$5,423
Clearfield	107	O	4.9	3.7	⊙	4.7	⊙	⊙	•	\$8,230
Conemaugh Valley Memorial	242	O	4.1	5.5	⊙	3.4	⊙	⊙	⊙	\$11,349
Corry Memorial	51	<u></u>	4.2	0.0	<u></u>	0.0	⊙	O	0	\$8,765
DuBois Regional	168	<u></u>	3.3	9.0	•	0.6	0	⊙	0	\$7,443
Elk Regional	86	O	3.6	9.4	⊙	0.0	0	O	•	\$5,585
Ellwood City	107	O	4.6	4.8	\odot	1.0	0	O	•	\$6,774
Forbes Regional	275	\odot	5.0	3.3	\odot	7.4	⊙	O	⊙	\$11,286
Frick	166	⊙	4.5	4.2	⊙	2.4	•		•	\$7,428
Greene County Memorial	98	⊙	3.9	7.4	•	2.1	•	0	O	\$6,459
Hamot	204	\odot	4.2	5.4	\odot	1.5	0	0	⊙	\$12,887
Highlands	95	•	4.5	2.2	•	2.2	•	•	O	\$5,818
Indiana Regional	221	•	4.1	4.5	•	0.9	0	•	O	\$7,975
Jameson Memorial	296	⊙	4.7	3.1	•	4.8	•	⊙	•	\$7,391
Jefferson Regional	529	•	5.3	3.7	•	7.9		•	O	\$8,633
Kane Community	77	•	3.9	5.2	O	1.3	•	O	0	\$7,298
Latrobe Area	323	•	4.7	3.8	•	5.0	•	O	0	\$9,929
Magee-Womens	0	NR	NR	NR	NR	NR	NR	NR	NR	NR
Meadville	169	•	5.4	4.2	•	11.5		⊙	O	\$7,810
Medical Center Beaver	320	•	5.3	1.9	0	8.6	•	•	0	\$9,753
Mercy Jeannette	123	•	4.4	5.7	•	1.6	•	•	⊙	\$7,922
Mercy Pittsburgh	341	•	4.5	4.2	•	4.8	•	0	⊙	\$14,620
Meyersdale Community	25	•	4.3	4.0	•	0.0	0	⊙	•	\$6,937

- Significantly higher than expected.
- Not significantly different than expected.
- O Significantly lower than expected.
- NR Not reported. Had fewer than five cases evaluated.

Chronic Obstructive Pulmonary Disease (COPD)

					Outlie	r Cases	Readmi			
		M. at Pta	1 41.	Short Len	gth of Stay	Long Len	gth of Stay	For	For	
Hospital	Cases	Mortality Rating	Length of Stay	%	Rating	%	Rating	Any Reason	Complication or Infection	Average Charge
Millcreek Community	72	O	4.9	2.8	⊙	5.6	⊙	0	•	\$9,763
Miners	62	⊙	3.7	3.3	⊙	0.0	⊙	•	•	\$7,634
Monongahela Valley	272	<u></u>	4.9	1.9	0	3.0	⊙	0	O	\$10,423
Monsour	35	O	8.4	0.0	⊙	34.3		•	⊙	\$18,967
Nason	48	O	4.3	4.3	⊙	4.3	⊙	⊙	•	\$5,658
Ohio Valley General	105	⊙	4.7	5.7	⊙	1.9	⊙	⊙	•	\$8,061
Punxsutawney Area	73	•	4.4	4.1	•	6.8	•	•	•	\$5,501
Saint Vincent Health	216	•	4.1	11.6		3.7	•	0	O	\$17,791
Sewickley Valley	243	O	4.3	5.9	•	2.1	0	0	O	\$8,244
Sharon Regional	175	•	4.2	2.3	•	1.7	0	•	•	\$7,941
Somerset Center Health	146	•	4.8	9.0	•	11.7		•	•	\$8,326
St Clair Memorial	260	⊙	4.6	3.1	•	4.7	•	0	O	\$10,329
Suburban General/Pgh	138	⊙	4.9	1.5	⊙	4.4	⊙	•	•	\$11,319
Titusville Area	102	⊙	3.9	11.8		2.9	\odot	•	⊙	\$4,866
Tyrone	47	O	5.2	0.0	⊙	2.1	\odot	⊙	⊙	\$8,097
Uniontown	334	⊙	5.3	2.7	⊙	5.8	⊙	0	•	\$7,210
United Community	90	O	4.2	5.6	⊙	2.2	⊙	0	•	\$7,870
UPMC Bedford	43	⊙	3.1	20.9	•	0.0	⊙	0	•	\$5,907
UPMC Braddock	208	O	4.7	3.9	⊙	3.9	⊙	⊙	⊙	\$9,394
UPMC Horizon	179	⊙	4.5	4.5	⊙	1.7	0	⊙	•	\$8,615
UPMC Lee Regional	127	•	4.3	3.2	•	4.0	•	•	•	\$11,229
UPMC McKeesport	295	•	5.0	4.4	•	4.4	•	•		\$10,281
UPMC Northwest	241	⊙	3.5	3.4	•	0.4	0	•	O	\$5,321
UPMC Passavant	336	•	5.2	3.1	•	7.3	•	•	•	\$14,028
UPMC Passavant Cranberry	37	•	4.9	0.0	•	5.4	•	0	•	\$11,321
UPMC Presby Shadyside	449	⊙	4.2	5.2	•	3.2	•	•	O	\$18,384
UPMC South Side	123	0	4.7	5.8	•	1.7	0	0	0	\$11,310
UPMC St Margaret	310	•	4.5	5.8	•	4.5	•	0	O	\$13,319
Warren General	51	•	4.3	5.9	•	7.8	•	•	O	\$8,358
Washington	413	0	4.6	3.7	•	3.7	0	0	0	\$9,498
Western Pennsylvania	224	•	4.3	8.1	•	2.7	•	0	0	\$13,616
Westmoreland Regional	294	•	4.7	2.1	0	2.7	•	0	0	\$9,232
Windber	76	•	3.5	6.8	•	0.0	0	0	0	\$7,607
Western Pennsylvania	11,607		4.6	4.8		4.1				\$9,857
TOTAL: Statewide	28,970		4.6	5.0		5.0				\$16,891

Significantly higher than expected.

[•] Not significantly different than expected.

O Significantly lower than expected.

NR Not reported. Had fewer than five cases evaluated.

Congestive Heart Failure (CHF)

					Outlie	r Cases	Readm	1		
		Mortality	Length	Short Len	gth of Stay	Long Len	gth of Stay	For	For Complication	Avenage
Hospital	Cases	Rating	of Stay	%	Rating	%	Rating	Any Reason	or Infection	Average Charge
Aliquippa Community	137	⊙	5.3	4.5	⊙	3.8	⊙	•	•	\$10,301
Allegheny General	473	⊙	4.9	7.3	•	4.9	⊙	0	•	\$17,570
Alle-Kiski	842	O	4.6	5.1	⊙	1.9	0	•		\$12,373
Altoona	472	⊙	4.6	5.8	⊙	4.0	⊙	⊙	•	\$10,870
Armstrong County Memorial	189	⊙	4.8	8.7	•	3.8	⊙	⊙	•	\$7,603
Bon Secours Holy Family	187	⊙	4.8	3.4	•	3.4	•	•	•	\$8,887
Bradford Regional	162	⊙	4.8	7.0	•	3.2	•	•	•	\$9,472
Brookville	88	⊙	4.4	4.8	⊙	0.0	0	⊙	•	\$6,712
Brownsville General	78	\odot	4.7	3.8	\odot	2.6	⊙	⊙	•	\$7,876
Butler Memorial	499	\odot	4.7	5.1	\odot	2.5	0	⊙	•	\$10,227
Canonsburg General	196	O	5.3	5.4	⊙	5.4	⊙	•	•	\$14,655
Charles Cole Memorial	101	\odot	4.6	0.0	0	2.1	⊙	⊙	•	\$6,480
Clarion	124	⊙	4.0	6.0	⊙	1.7	⊙	0	•	\$6,467
Clearfield	283	⊙	5.4	3.3	⊙	4.3	⊙	0	•	\$9,749
Conemaugh Valley Memorial	564	•	4.6	9.0	•	4.4	⊙	0	O	\$12,975
Corry Memorial	89	<u></u>	4.1	3.4	•	1.1	⊙	0	•	\$7,958
DuBois Regional	259	⊙	4.2	5.7	⊙	2.4	⊙	0	•	\$10,316
Elk Regional	169	⊙	4.1	6.6	⊙	0.6	0	0	•	\$8,049
Ellwood City	138	⊙	5.2	1.5	⊙	2.2	⊙	⊙	•	\$7,461
Forbes Regional	557	\odot	5.3	3.2	0	4.3	⊙	•	•	\$13,613
Frick	350	⊙	4.8	2.9	•	3.2	•	•	•	\$9,225
Greene County Memorial	120	⊙	3.7	5.2	⊙	0.0	0	⊙	•	\$7,182
Hamot	526	\odot	4.6	12.4		3.8	⊙	0	•	\$14,368
Highlands	124	•	4.0	9.1	•	0.8	0	•	•	\$6,156
Indiana Regional	356	•	4.6	5.3	•	3.2	•	0		\$9,330
Jameson Memorial	546	⊙	4.9	5.5	•	3.8	•	•	•	\$9,010
Jefferson Regional	800	0	5.3	5.4	•	5.9	•	•	•	\$9,766
Kane Community	65	•	4.9	0.0	•	1.6	•	0	0	\$8,149
Latrobe Area	481	⊙	4.8	3.7	•	4.8	•	•	•	\$11,402
Magee-Womens	1	NR	NR	NR	NR	NR	NR	NR	NR	NR
Meadville	257	•	5.0	2.8	•	3.2	•	0	•	\$8,251
Medical Center Beaver	734	•	5.2	5.0	•	5.4	•	0	•	\$11,590
Mercy Jeannette	294	•	4.9	1.8	0	2.8	•	•	•	\$10,356
Mercy Pittsburgh	598	•	5.8	3.2	0	8.9	•	0	•	\$19,222
Meyersdale Community	41	•	4.4	5.3	•	0.0	0	0	O	\$7,095

- Significantly higher than expected.
- Not significantly different than expected.
- O Significantly lower than expected.
- NR Not reported. Had fewer than five cases evaluated.

Congestive Heart Failure (CHF)

					Outlie	r Cases		Readm	ission Rating	
		Mortality	Length	Short Len	gth of Stay	Long Len	gth of Stay	For Any	For Complication	Avorago
Hospital	Cases	Rating	of Stay	%	Rating	%	Rating	Reason	or Infection	Average Charge
Millcreek Community	111	•	5.4	2.8	•	2.8	•	•	O	\$11,698
Miners	48	•	3.7	11.4	•	0.0	•	•	•	\$9,137
Monongahela Valley	605	•	5.5	1.5	0	5.6	•	•	•	\$13,987
Monsour	60	•	7.0	0.0	•	10.5	0	0	O	\$17,352
Nason	84	•	4.6	3.7	•	3.7	0	0	O	\$6,495
Ohio Valley General	253	O	5.0	2.9	\odot	1.6	0	⊙	•	\$10,695
Punxsutawney Area	147		5.3	1.4	\odot	3.6	⊙	⊙	⊙	\$6,458
Saint Vincent Health	555	O	4.8	9.1		6.6	⊙	0	O	\$19,737
Sewickley Valley	338	⊙	4.6	5.0	⊙	2.2	0	⊙	•	\$9,582
Sharon Regional	311	\odot	5.8	2.0	0	7.1	⊙	⊙	⊙	\$13,287
Somerset Center Health	124	\odot	4.8	5.7	\odot	5.7	⊙	⊙	⊙	\$9,718
St Clair Memorial	538	O	5.4	2.5	0	6.6	⊙	⊙	O	\$12,294
Suburban General/Pgh	228	\odot	5.0	0.9	0	4.5	⊙	⊙	⊙	\$13,668
Titusville Area	105	⊙	3.6	8.8	⊙	0.0	0	⊙	⊙	\$5,510
Tyrone	76	\odot	4.0	1.4	\odot	1.4	⊙	⊙	O	\$7,111
Uniontown	441	\odot	5.5	1.9	0	5.2	⊙	0	O	\$7,946
United Community	113	\odot	4.4	3.7	\odot	1.8	⊙	⊙	⊙	\$9,019
UPMC Bedford	109	\odot	3.5	13.2		0.0	0	⊙	⊙	\$6,625
UPMC Braddock	257	O	5.2	5.2	\odot	3.2	⊙	⊙	O	\$13,691
UPMC Horizon	400	⊙	4.6	5.2	⊙	2.6	0	⊙	•	\$9,515
UPMC Lee Regional	343	\odot	5.6	4.6	\odot	7.6		⊙	⊙	\$12,412
UPMC McKeesport	410	\odot	4.9	6.5	\odot	3.2	⊙	⊙		\$14,114
UPMC Northwest	329	•	4.2	6.4	⊙	0.6	0	•		\$7,017
UPMC Passavant	433	O	5.1	4.8	\odot	5.3	⊙	⊙	•	\$17,631
UPMC Passavant Cranberry	21	•	4.3	4.8	•	0.0	•	•	•	\$13,794
UPMC Presby Shadyside	1,616	•	5.2	3.6	0	6.1	•	•	•	\$22,265
UPMC South Side	222	⊙	6.1	1.4	0	6.0	⊙	0	•	\$15,724
UPMC St Margaret	505	0	4.5	5.2	•	2.6	0	•	•	\$14,225
Warren General	122	•	5.1	3.5	•	3.5	•	•	•	\$11,180
Washington	585	•	4.7	4.0	•	3.2	0	0	O	\$11,741
Western Pennsylvania	568	•	4.9	3.6	•	3.3	•	•	•	\$17,077
Westmoreland Regional	549	•	5.0	3.0	0	2.6	0	•	•	\$11,729
Windber	118	•	4.0	5.4	•	0.9	0	•	•	\$8,597
Western Pennsylvania	21,627		4.9	4.7		4.1				\$12,707
TOTAL:Statewide	57,090		5.0	5.0		5.0				\$21,603

Significantly higher than expected.

 $[\]odot$ Not significantly different than expected.

O Significantly lower than expected.

NR Not reported. Had fewer than five cases evaluated.

Diabetes with Amputation

Readmission Rating

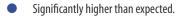
				neauiii	ission kaung	
Hospital	Cases	Mortality Rating	Length of Stay	For Any Reason	For Complication or Infection	Average Charge
Aliquippa Community	2	NR	NR	NR	NR	NR
Allegheny General	30	O	9.9	•	0	\$34,612
Alle-Kiski	18	O	10.2	•	0	\$22,982
Altoona	6	O	10.1	•	•	\$30,468
Armstrong County Memorial	5	O	16.8	•	O	\$23,311
Bon Secours Holy Family	0	NR	NR	NR	NR	NR
Bradford Regional	9	•	13.3	•	•	\$32,355
Brookville	2	NR	NR	NR	NR	NR
Brownsville General	1	NR	NR	NR	NR	NR
Butler Memorial	3	NR	NR	NR	NR	NR
Canonsburg General	0	NR	NR	NR	NR	NR
Charles Cole Memorial	4	NR	NR	NR	NR	NR
Clarion	4	NR	NR	NR	NR	NR
Clearfield	3	NR	NR	NR	NR	NR
Conemaugh Valley Memorial	34	O	10.7	0	0	\$31,058
Corry Memorial	1	NR	NR	NR	NR	NR
DuBois Regional	8	⊙	7.3	•	O	\$23,514
Elk Regional	4	NR	NR	NR	NR	NR
Ellwood City	5	⊙	8.7	•	⊙	\$13,050
Forbes Regional	5	⊙	12.4	•	⊙	\$33,198
Frick	8	O	6.4	0	O	\$10,184
Greene County Memorial	2	NR	NR	NR	NR	NR
Hamot	35	⊙	8.4	•	•	\$36,990
Highlands	6	O	6.0	•	0	\$9,883
Indiana Regional	7	O	9.5	0	O	\$26,814
Jameson Memorial	6	•	NR	NR	NR	\$22,169
Jefferson Regional	18	O	10.2	0	0	\$19,461
Kane Community	2	NR	NR	NR	NR	NR
Latrobe Area	13	⊙	9.0	•	O	\$20,912
Magee-Womens	0	NR	NR	NR	NR	NR
Meadville	8	•	11.6	•	•	\$15,468
Medical Center Beaver	32	⊙	8.8	•	•	\$17,468
Mercy Jeannette	8	•	8.8	•	•	\$15,458
Mercy Pittsburgh	17	⊙	9.8	•	⊙	\$39,311
Meyersdale Community	1	NR	NR	NR	NR	NR

- Significantly higher than expected.
- Not significantly different than expected.
- O Significantly lower than expected.
- NR Not reported. Had fewer than five cases evaluated.

Diabetes with Amputation

Readmission Rating

				Keaam	ission Kating	
Hospital	Cases	Mortality Rating	Length of Stay	For Any Reason	For Complication or Infection	Average Charge
Millcreek Community	13	O	8.5	•	•	\$26,454
Miners	3	NR	NR	NR	NR	NR
Monongahela Valley	6	0	11.4	NR	NR	\$33,457
Monsour	1	NR	NR	NR	NR	NR
Nason	3	NR	NR	NR	NR	NR
Ohio Valley General	13	O	7.1	•	0	\$22,655
Punxsutawney Area	2	NR	NR	NR	NR	NR
Saint Vincent Health	37	O	6.0	0	0	\$44,591
Sewickley Valley	14	O	8.3	0	0	\$21,864
Sharon Regional	5	O	18.1	NR	NR	\$31,242
Somerset Center Health	6	O	9.8	0	0	\$18,369
St Clair Memorial	19	0	8.7	•	0	\$25,085
Suburban General/Pgh	1	NR	NR	NR	NR	NR
Titusville Area	2	NR	NR	NR	NR	NR
Tyrone	0	NR	NR	NR	NR	NR
Uniontown	10	O	9.2	•	0	\$12,433
United Community	1	NR	NR	NR	NR	NR
UPMC Bedford	3	NR	NR	NR	NR	NR
UPMC Braddock	2	NR	NR	NR	NR	NR
UPMC Horizon	5	O	8.6	•	0	\$14,144
UPMC Lee Regional	2	NR	NR	NR	NR	NR
UPMC McKeesport	8	O	5.7	•	0	\$17,835
UPMC Northwest	8	O	5.7	•	0	\$12,171
UPMC Passavant	15	•	10.5	•	0	\$35,320
UPMC Passavant Cranberry	1	NR	NR	NR	NR	NR
UPMC Presby Shadyside	58	O	8.3	0	0	\$45,958
UPMC South Side	6	•	5.7	•	0	\$23,288
UPMC St Margaret	12	0	9.9	0	0	\$30,320
Warren General	0	NR	NR	NR	NR	NR
Washington	14	•	10.0	•	0	\$27,391
Western Pennsylvania	23	•	10.5	•	0	\$47,730
Westmoreland Regional	15	⊙	7.0	•	0	\$12,227
Windber	5	•	6.6	•	0	NR
Western Pennsylvania	620		8.8			\$28,205
TOTAL: Statewide	2,062		10.1			\$57,118



[•] Not significantly different than expected.

NR Not reported. Had fewer than five cases evaluated.

O Significantly lower than expected.

Diabetes - Medical Management

Readmission Rating


				neauiii	ission kating	
Hospital	Cases	Mortality Rating	Length of Stay	For Any Reason	For Complication or Infection	Average Charge
Aliquippa Community	43	O	4.4	0	⊙	\$6,931
Allegheny General	187	⊙	3.5	•	O	\$13,269
Alle-Kiski	128	0	3.4	•	•	\$8,162
Altoona	117	0	3.5	•	•	\$7,098
Armstrong County Memorial	43	0	3.5	•	O	\$5,165
Bon Secours Holy Family	34	O	4.5	•	•	\$7,181
Bradford Regional	50	O	3.1	0	•	\$4,972
Brookville	24	0	3.2	•	•	\$4,691
Brownsville General	20	0	3.7	•	O	\$5,476
Butler Memorial	112	0	3.7	•	•	\$6,729
Canonsburg General	59	•	4.3	•	•	\$8,738
Charles Cole Memorial	37	0	4.2	•	O	\$4,938
Clarion	43	0	3.0	•	O	\$4,913
Clearfield	49	0	3.6	•	O	\$5,283
Conemaugh Valley Memorial	160	0	3.7	•	•	\$8,224
Corry Memorial	11	0	4.2	•	O	\$5,612
DuBois Regional	80	0	3.1	•	•	\$8,684
Elk Regional	41	0	3.1	•	O	\$5,388
Ellwood City	32	0	4.8	•	•	\$7,850
Forbes Regional	164	0	4.1	•	•	\$8,578
Frick	60	0	3.6	•	•	\$5,871
Greene County Memorial	20	0	3.1	•	•	\$5,141
Hamot	134	0	4.0	•	O	\$11,070
Highlands	24	O	3.2	•	•	\$3,617
Indiana Regional	80	⊙	3.3	•	•	\$6,376
Jameson Memorial	146	0	3.5	•	O	\$6,087
Jefferson Regional	158	0	4.2	0	•	\$7,153
Kane Community	18	⊙	3.4	•	•	\$4,900
Latrobe Area	103	O	3.3	0	•	\$6,749
Magee-Womens	3	NR	NR	NR	NR	NR
Meadville	51	•	3.8	•	•	\$5,792
Medical Center Beaver	166	•	3.8	•	•	\$7,277
Mercy Jeannette	46	⊙	3.3	•	•	\$5,929
Mercy Pittsburgh	175	•	3.5	•	•	\$10,606
Meyersdale Community	18	O	3.2	0	O	\$4,806

- Significantly higher than expected.
- Not significantly different than expected.
- O Significantly lower than expected.
- IR Not reported. Had fewer than five cases evaluated.

Diabetes - Medical Management

Readmission Rating

				Keadm	ission Kating	
Hospital	Cases	Mortality Rating	Length of Stay	For Any Reason	For Complication or Infection	Average Charge
Millcreek Community	47	O	3.6	0	<u></u>	\$7,188
Miners	15	O	3.7	0	O	\$10,910
Monongahela Valley	137	O	4.3	0	O	\$9,526
Monsour	14	O	5.7	0	O	\$12,109
Nason	15	O	4.2	•	0	\$4,952
Ohio Valley General	41	•	3.8	•	•	\$7,525
Punxsutawney Area	16	O	3.4	•	O	\$5,571
Saint Vincent Health	119	•	3.9	•	O	\$16,762
Sewickley Valley	77	•	3.6	•	•	\$7,774
Sharon Regional	114	⊙	4.0	•	•	\$8,469
Somerset Center Health	39	0	4.4	0	O	\$7,429
St Clair Memorial	122	O	4.0	•	0	\$8,595
Suburban General/Pgh	29	•	4.9	•	•	\$8,585
Titusville Area	31	0	3.5	0	O	\$4,707
Tyrone	12	O	5.5	•	O	\$5,585
Uniontown	126	O	4.1	•	0	\$5,891
United Community	32	•	3.1	0	•	\$6,934
UPMC Bedford	17	0	2.5	0	O	\$5,667
UPMC Braddock	72	O	3.8	•	O	\$6,612
UPMC Horizon	81	O	3.8	•	0	\$7,932
UPMC Lee Regional	59	0	4.0	0	O	\$6,855
UPMC McKeesport	177	O	3.6	•	O	\$9,582
UPMC Northwest	89	O	3.7	•	0	\$6,020
UPMC Passavant	98	•	4.1	•	•	\$10,880
UPMC Passavant Cranberry	6	O	4.1	•	0	\$6,749
UPMC Presby Shadyside	418	O	4.1	•	O	\$16,632
UPMC South Side	53	•	4.1	•	•	\$10,387
UPMC St Margaret	91	0	3.6	0	O	\$11,591
Warren General	23	O	3.5	•	O	\$9,118
Washington	121	•	3.6	•	•	\$9,305
Western Pennsylvania	210	•	3.9	•	•	\$11,660
Westmoreland Regional	99	•	3.1	•	O	\$6,760
Windber	17	•	2.7	•	•	\$6,827
Western Pennsylvania	5,263		3.8			\$8,951
TOTAL:Statewide	15,917		3.8			\$16,322



[•] Not significantly different than expected.

NR Not reported. Had fewer than five cases evaluated.

O Significantly lower than expected.

Heart Attack - Medical Management

Outlier Cases

		Transfer to Acute	Mortality	Lammth	Short Len	gth of Stay	Long Len	gth of Stay	Avanana
Hospital	Cases	Care	Rating	Length of Stay	%	Rating	%	Rating	Average Charge
Aliquippa Community	15	70.7	· ·	6.7	0.0	·	0.0	0	\$17,784
Allegheny General*	316	1.0	0	5.6	6.2	<u></u>	7.3	<u></u>	\$29,874
Alle-Kiski	137	47.6	⊙	5.7	5.5	⊙	1.8	•	\$16,338
Altoona*	201	8.0	⊙	5.3	5.2	⊙	2.9	•	\$15,813
Armstrong County Memorial	58	35.9	⊙	5.7	6.0	<u></u>	4.0	⊙	\$7,428
Bon Secours Holy Family*	88	5.0	⊙	5.2	2.6	<u></u>	2.6	⊙	\$13,299
Bradford Regional	10	69.7	⊙	4.6	0.0	•	0.0	•	\$8,061
Brookville	19	58.3	⊙	5.2	0.0	•	0.0	•	\$9,652
Brownsville General	20	43.2	O	6.5	0.0	•	10.5	•	\$12,158
Butler Memorial*	117	8.2	⊙	5.4	5.0	•	4.0	•	\$16,127
Canonsburg General	29	58.5	⊙	5.9	13.6	•	4.5	•	\$17,196
Charles Cole Memorial	24	37.5	<u></u>	7.3	0.0	•	5.0	•	\$10,584
Clarion	37	47.5	<u></u>	4.0	9.7	•	0.0	•	\$7,323
Clearfield	34	49.1	<u></u>	6.0	3.7	•	3.7	⊙	\$12,324
Conemaugh Valley Memorial*	193	7.2	O	5.2	7.2	•	1.8	•	\$18,106
Corry Memorial	16	38.1	<u></u>	5.1	0.0	•	0.0	⊙	\$10,167
DuBois Regional*	106	2.0	<u></u>	4.2	4.1	•	1.0	⊙	\$16,805
Elk Regional	60	32.5	O	5.0	1.8	•	1.8	•	\$11,444
Ellwood City	1	NR	NR	NR	NR	NR	NR	NR	NR
Forbes Regional	100	62.7	O	6.4	1.2	⊙	8.6	⊙	\$17,616
Frick	51	48.8	⊙	5.7	2.3	•	0.0	⊙	\$10,297
Greene County Memorial	26	51.0	⊙	3.8	16.7	•	0.0	⊙	\$7,291
Hamot*	251	3.4	0	4.6	10.6		1.8	0	\$21,950
Highlands	5	88.5	⊙	NR	NR	NR	NR	NR	\$7,681
Indiana Regional	52	37.3	⊙	6.1	4.8	•	2.4	⊙	\$15,115
Jameson Memorial*	94	38.9	⊙	5.6	6.8	⊙	1.1	⊙	\$12,933
Jefferson Regional*	92	3.8	⊙	7.0	1.4	⊙	10.8	⊙	\$16,506
Kane Community	18	37.5	⊙	5.6	0.0	•	0.0	⊙	\$10,107
Latrobe Area	87	60.8	⊙	6.2	1.5	⊙	3.1	⊙	\$14,753
Magee-Womens	0	NR	NR	NR	NR	NR	NR	NR	NR
Meadville	45	63.2	•	6.0	6.3	•	3.1	⊙	\$11,694
Medical Center Beaver*	125	4.3	•	5.3	5.4	•	0.9	0	\$14,271
Mercy Jeannette	56	50.5	•	6.0	8.9	•	6.7	⊙	\$11,579
Mercy Pittsburgh*	129	0.0	•	6.1	6.4	⊙	4.5	•	\$29,749
Meyersdale Community	14	8.3	<u></u>	5.1	9.1	<u></u>	0.0	<u></u>	\$7,968

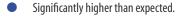
- Significantly higher than expected.
- Not significantly different than expected.
- O Significantly lower than expected.
- NR Not reported. Had fewer than five cases evaluated.

^{*} Indicates hospitals that provided advanced cardiac services (angioplasty/stent procedures) during the report period. This information is provided since patients admitted to facilities that do not provide advanced cardiac services may be transferred, for further diagnosis and treatment, to facilities that provide these services.

Heart Attack - Medical Management

Outlier Cases

						Outile	i Cases		,
		Transfer	Martalitu	Lameth	Short Ler	gth of Stay	Long Len	gth of Stay	Avenage
Hospital	Cases	to Acute Care	Mortality Rating	Length of Stay	%	Rating	%	Rating	Average Charge
Millcreek Community	14	70.6	•	4.3	0.0	0	0.0	0	\$19,461
Miners	27	20.0	•	6.0	0.0	•	0.0	O	\$13,598
Monongahela Valley*	90	43.9	•	6.7	1.4	•	6.8	0	\$17,940
Monsour	12	36.8	⊙	9.2	0.0	⊙	9.1	⊙	\$25,697
Nason	4	NR	NR	NR	NR	NR	NR	NR	NR
Ohio Valley General	32	55.0	⊙	6.1	3.7	⊙	0.0	⊙	\$13,875
Punxsutawney Area	15	73.7		5.9	0.0	⊙	0.0	⊙	\$9,342
Saint Vincent Health*	155	0.7	⊙	4.8	3.0	⊙	2.3	⊙	\$33,369
Sewickley Valley	49	58.8	⊙	6.2	5.0	⊙	5.0	⊙	\$15,486
Sharon Regional*	68	6.5	⊙	6.6	3.4	⊙	6.9	⊙	\$20,560
Somerset Center Health*	78	37.9	•	7.7	3.4	•	10.2	O	\$13,203
St Clair Memorial*	148	2.2	•	5.8	2.3	•	2.3	O	\$15,422
Suburban General/Pgh	58	34.9	⊙	5.7	3.7	⊙	5.6	⊙	\$17,210
Titusville Area	10	57.1	•	6.1	0.0	•	0.0	O	\$9,844
Tyrone	17	41.4	⊙	4.2	0.0	⊙	0.0	⊙	\$8,739
Uniontown*	135	31.4	⊙	6.2	0.8	0	11.3		\$11,768
United Community	19	41.2	•	4.3	0.0	⊙	0.0	⊙	\$13,037
UPMC Bedford	47	39.1	•	3.6	9.5	•	0.0	O	\$7,316
UPMC Braddock	42	58.1	⊙	5.2	0.0	⊙	0.0	O	\$13,257
UPMC Horizon	109	46.9	⊙	5.5	9.6	⊙	4.3	⊙	\$13,821
UPMC Lee Regional*	112	15.4	⊙	4.7	9.4	⊙	2.1	⊙	\$13,762
UPMC McKeesport	127	46.8	⊙	6.1	1.9	⊙	3.7	⊙	\$20,384
UPMC Northwest	49	47.4	⊙	5.3	2.5	⊙	5.0	⊙	\$8,089
UPMC Passavant*	218	9.6	⊙	5.7	4.6	⊙	4.6	⊙	\$22,495
UPMC Passavant Cranberry	4	NR	NR	NR	NR	NR	NR	NR	NR
UPMC Presby Shadyside*	491	2.2	⊙	5.8	4.2	⊙	5.4	⊙	\$35,011
UPMC South Side	55	37.0	⊙	7.0	0.0	⊙	9.8	⊙	\$19,758
UPMC St Margaret	147	46.4	0	5.0	9.0	•	0.7	0	\$18,611
Warren General	45	44.8	⊙	5.1	5.4	•	0.0	O	\$11,469
Washington*	101	3.3	•	5.1	6.9	•	4.6	O	\$17,082
Western Pennsylvania*	200	1.7	⊙	5.1	4.0	⊙	2.3	⊙	\$26,446
Westmoreland Regional*	212	6.9	⊙	5.7	2.6	⊙	3.7	•	\$15,456
Windber	28	47.7	⊙	5.0	0.0	⊙	0.0	•	\$11,267
Western Pennsylvania	5,544	28.6		5.6	4.8		3.9		\$19,113
TOTAL: Statewide	15,706	27.6		5.7	5.0		5.0		\$27,489



[•] Not significantly different than expected.

O Significantly lower than expected.

NR Not reported. Had fewer than five cases evaluated.

^{*} Indicates hospitals that provided advanced cardiac services (angioplasty/stent procedures) during the report period. This information is provided since patients admitted to facilities that do not provide advanced cardiac services may be transferred, for further diagnosis and treatment, to facilities that provide these services.

Intestinal Obstruction

Outlier Cases

							7	
		Mortality	Length	Short Len	gth of Stay	Long Len	gth of Stay	Average
Hospital	Cases	Rating ´	of Stay	%	Rating	%	Rating	Charge
Aliquippa Community	13	⊙	5.0	0.0	⊙	7.7	•	\$7,971
Allegheny General	76	O	4.6	5.3	O	2.6	O	\$14,103
Alle-Kiski	106	0	3.8	6.8	⊙	1.0	0	\$8,826
Altoona	100	O	3.9	6.2	•	6.2	O	\$7,957
Armstrong County Memorial	32	•	4.1	3.2	•	3.2	•	\$5,896
Bon Secours Holy Family	35	0	5.1	0.0	⊙	2.9	⊙	\$7,095
Bradford Regional	14	0	6.2	0.0	⊙	21.4	•	\$9,781
Brookville	12	•	3.5	0.0	•	0.0	•	\$4,552
Brownsville General	7	•	3.3	0.0	•	0.0	•	\$5,809
Butler Memorial	39	•	3.4	0.0	•	0.0	•	\$5,174
Canonsburg General	34	•	4.1	3.0	•	0.0	•	\$8,443
Charles Cole Memorial	12	•	3.4	0.0	•	0.0	•	\$5,826
Clarion	5	•	3.1	0.0	•	0.0	•	\$4,747
Clearfield	15	•	4.7	6.7	•	6.7	•	\$7,537
Conemaugh Valley Memorial	39	•	4.5	2.6	•	7.7	•	\$9,206
Corry Memorial	16	•	4.0	6.3	•	0.0	•	\$5,839
DuBois Regional	16	•	3.7	0.0	•	6.3	•	\$8,995
Elk Regional	6	⊙	3.1	0.0	•	0.0	•	\$5,610
Ellwood City	15	•	3.9	6.7	•	0.0	•	\$5,880
Forbes Regional	77	•	4.6	1.3	•	4.0	•	\$9,663
Frick	40	•	4.6	2.6	•	2.6	•	\$6,327
Greene County Memorial	17	•	2.9	11.8	•	0.0	•	\$4,857
Hamot	83	•	4.5	8.5	•	3.7	•	\$14,767
Highlands	19	•	4.1	0.0	•	5.3	•	\$4,375
Indiana Regional	31	•	3.8	3.2	•	0.0	•	\$7,674
Jameson Memorial	39	•	3.7	13.5		8.1	•	\$7,992
Jefferson Regional	76	\odot	4.6	4.0	\odot	2.7	⊙	\$6,724
Kane Community	15	•	2.9	7.1	•	0.0	•	\$5,121
Latrobe Area	48	⊙	4.6	6.5	⊙	6.5	⊙	\$9,882
Magee-Womens	9	•	2.0	22.2	•	0.0	•	\$7,418
Meadville	55	•	5.0	0.0	•	8.2	•	\$7,709
Medical Center Beaver	53	•	4.1	11.3	•	1.9	0	\$8,151
Mercy Jeannette	25	•	3.9	8.0	⊙	8.0	⊙	\$8,223
Mercy Pittsburgh	81	O	3.8	7.7	•	2.6	•	\$10,860
Meyersdale Community	5	O	4.2	0.0	•	0.0	•	\$5,738

- Significantly higher than expected.
- Not significantly different than expected.
- O Significantly lower than expected.
- NR Not reported. Had fewer than five cases evaluated.

Intestinal Obstruction

Outlier Cases

		Mortality	Length	Short Length of Stay		Long Len	gth of Stay	Average
Hospital	Cases	Rating	of Stay	%	Rating	%	Rating	Charge
Millcreek Community	9	⊙	5.0	0.0	•	11.1	•	\$13,358
Miners	4	NR	NR	NR	NR	NR	NR	NR
Monongahela Valley	50	\odot	4.0	2.0	\odot	2.0	⊙	\$7,525
Monsour	8	\odot	3.8	0.0	\odot	0.0	⊙	\$11,341
Nason	24	•	4.1	0.0	0	0.0	0	\$5,132
Ohio Valley General	41	⊙	5.0	2.4	•	4.9	•	\$10,043
Punxsutawney Area	18	•	4.2	0.0	O	11.8	0	\$5,005
Saint Vincent Health	112	•	4.7	4.5	0	5.4	0	\$20,519
Sewickley Valley	40	•	4.2	2.6	•	0.0	•	\$9,222
Sharon Regional	49	•	4.3	2.2	•	6.5	•	\$9,309
Somerset Center Health	16	•	3.8	6.7	•	0.0	0	\$6,383
St Clair Memorial	90	•	3.9	4.5	•	0.0	0	\$8,627
Suburban General/Pgh	22	•	4.3	0.0	o	4.8	0	\$7,297
Titusville Area	16	•	4.2	18.8		6.3	•	\$4,682
Tyrone	20	•	5.1	0.0	•	10.0	•	\$6,433
Uniontown	49	•	4.9	2.0	0	2.0	0	\$6,517
United Community	11	•	3.2	0.0	•	0.0	•	\$6,872
UPMC Bedford	16	•	3.4	0.0	•	0.0	•	\$4,270
UPMC Braddock	26	•	3.6	0.0	•	4.0	•	\$6,003
UPMC Horizon	47	•	4.2	8.5	•	2.1	•	\$8,352
UPMC Lee Regional	47	•	3.8	14.9		2.1	•	\$6,688
UPMC McKeesport	95	•	3.5	9.1	•	2.3	•	\$8,803
UPMC Northwest	16	•	4.3	20.0	•	0.0	•	\$6,343
UPMC Passavant	95	•	4.2	6.7	•	3.4	•	\$12,449
UPMC Passavant Cranberry	15	•	2.3	14.3	•	0.0	0	\$10,487
UPMC Presby Shadyside	254	0	4.6	4.4	•	6.0	•	\$18,288
UPMC South Side	25	•	4.8	4.3	•	4.3	•	\$11,999
UPMC St Margaret	88	•	4.0	8.0	•	3.4	•	\$11,685
Warren General	16	•	4.2	12.5	0	0.0	0	\$8,598
Washington	84	•	4.5	6.1	•	4.9	•	\$10,194
Western Pennsylvania	72	•	4.1	4.2	•	0.0	•	\$12,687
Westmoreland Regional	81	•	4.9	2.5	•	5.1	•	\$10,161
Windber	9	•	3.0	22.2	⊙	0.0	0	\$5,557
Western Pennsylvania	2,830		4.2	5.3		3.6		\$10,073
TOTAL: Statewide	8,289		4.4	5.0		5.0		\$16,188

- Significantly higher than expected.
- Not significantly different than expected.
- O Significantly lower than expected.
- NR Not reported. Had fewer than five cases evaluated.

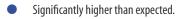
Kidney Failure

					Outlie	r Cases	Readm	-		
		Mortality	Length	Short Len	gth of Stay	Long Len	gth of Stay	For	For Complication	Лионама
Hospital	Cases	Rating	of Stay	%	Rating	%	Rating	Any Reason	or Infection	Average Charge
Aliquippa Community	34	•	6.8	0.0	⊙	7.1	⊙	·	•	\$11,853
Allegheny General	162	⊙	5.9	5.3	⊙	3.3	•	⊙	⊙	\$24,656
Alle-Kiski	130	⊙	5.4	6.5	⊙	4.9	•	⊙	⊙	\$13,871
Altoona	88		5.9	6.7	\odot	6.7	•	⊙	⊙	\$14,055
Armstrong County Memorial	42	⊙	6.1	0.0	⊙	0.0	⊙	⊙	⊙	\$8,305
Bon Secours Holy Family	102	⊙	6.6	0.0	0	4.5	⊙	·		\$12,315
Bradford Regional	7	⊙	6.0	16.7	⊙	0.0	⊙	0	•	\$17,322
Brookville	14	⊙	5.2	0.0	⊙	0.0	⊙	0	•	\$8,157
Brownsville General	12	O	5.5	10.0	⊙	0.0	0	0	0	\$10,182
Butler Memorial	173	<u></u>	5.7	0.0	0	1.8	⊙	0	0	\$11,970
Canonsburg General	29	O	6.3	7.1	O	7.1	0	0	0	\$15,090
Charles Cole Memorial	32	•	6.7	0.0	⊙	0.0	0	0	0	\$8,005
Clarion	38	<u></u>	4.5	2.9	•	0.0	0	0	0	\$6,911
Clearfield	14	⊙	6.9	0.0	•	7.1	0	0	0	\$12,884
Conemaugh Valley Memorial	245	⊙	5.8	5.0	•	2.7	O	0	0	\$16,555
Corry Memorial	9	⊙	4.4	22.2	⊙	0.0	⊙	0	⊙	\$8,195
DuBois Regional	79	⊙	5.0	9.3	⊙	1.3	⊙	0	⊙	\$18,194
Elk Regional	25	O	4.0	16.7	•	0.0	0	0	0	\$7,265
Ellwood City	26	O	5.0	0.0	⊙	0.0	0	0	0	\$8,715
Forbes Regional	135	<u></u>	5.7	5.6	•	2.4	0	0	0	\$13,469
Frick	57	<u></u>	6.6	1.9	⊙	5.7	0	0	0	\$11,709
Greene County Memorial	8	⊙	4.4	14.3	⊙	14.3	⊙	0	•	\$8,256
Hamot	188	0	5.9	7.8	⊙	3.4	⊙	0	•	\$19,343
Highlands	18	<u></u>	4.8	5.9	⊙	0.0	0	0	0	\$5,744
Indiana Regional	56	•	5.4	2.1	⊙	2.1	0	0	0	\$11,198
Jameson Memorial	89	⊙	6.8	0.0	0	2.4	⊙	0	•	\$12,056
Jefferson Regional	151	O	6.3	5.7	O	6.4	0	0	0	\$8,783
Kane Community	15	<u></u>	7.0	0.0	⊙	8.3	0	0	0	\$7,916
Latrobe Area	114	O	5.8	2.9	⊙	1.9	0	0	0	\$12,943
Magee-Womens	3	NR	NR	NR	NR	NR	NR	NR	NR	NR
Meadville	57	0	6.6	9.6	O	3.8	O	0	•	\$10,382
Medical Center Beaver	163	0	5.8	6.1	•	2.7	O	•	0	\$12,709
Mercy Jeannette	93	•	6.1	2.3	•	2.3	O	•	O	\$11,929
Mercy Pittsburgh	179	⊙	6.8	4.8	⊙	7.2	⊙	•	⊙	\$22,707
Meyersdale Community	4	NR	NR	NR	NR	NR	NR	NR	NR	NR

- Significantly higher than expected.
- Not significantly different than expected.
- O Significantly lower than expected.
- NR Not reported. Had fewer than five cases evaluated.

Kidney Failure

					Outlie	r Cases		Readm		
		Mortality	Length	Short Len	gth of Stay	Long Len	gth of Stay	For Any	For Complication	Average
Hospital	Cases	Rating	of Stay	%	Rating	%	Rating	Reason	or Infection	Charge
Millcreek Community	33	⊙	4.9	0.0	•	0.0	•	•	⊙	\$10,099
Miners	6	⊙	3.3	16.7	⊙	0.0	•	•	⊙	\$7,567
Monongahela Valley	93	⊙	7.2	1.2	•	4.9	•	•	•	\$15,346
Monsour	10	⊙	6.6	11.1	•	0.0	•	•	•	\$14,058
Nason	10	⊙	7.3	0.0	⊙	10.0	•	•	•	\$10,616
Ohio Valley General	35	0	5.5	3.0	•	0.0	•	0	0	\$11,749
Punxsutawney Area	20	•	4.4	6.7	•	0.0	0	0	O	\$6,132
Saint Vincent Health	160	0	5.8	6.8	•	2.7	•	0	0	\$32,441
Sewickley Valley	72	0	5.5	7.2	•	4.3	•	0	0	\$13,571
Sharon Regional	62	0	6.9	8.6	•	3.4	•	0	0	\$17,672
Somerset Center Health	42	O	5.6	8.6	•	5.7	0	0	O	\$9,875
St Clair Memorial	145	0	6.6	1.6	•	2.3	0	0	O	\$14,563
Suburban General/Pgh	38	0	5.5	5.4	•	0.0	0	0	O	\$11,827
Titusville Area	12	⊙	4.5	0.0	⊙	0.0	⊙	•	•	\$7,418
Tyrone	3	NR	NR	NR	NR	NR	NR	NR	NR	NR
Uniontown	72	•	7.1	3.2	•	11.1		•	⊙	\$11,349
United Community	27	⊙	4.7	8.7	⊙	0.0	•	•	O	\$11,120
UPMC Bedford	6	⊙	2.9	16.7	\odot	0.0	⊙	•	⊙	\$6,732
UPMC Braddock	93	⊙	5.8	8.1	⊙	2.3	•	•		\$13,804
UPMC Horizon	122	0	5.9	5.2	•	2.6	0	0	O	\$12,712
UPMC Lee Regional	135	0	6.4	6.3	•	4.8	0	0	O	\$14,695
UPMC McKeesport	150	•	5.3	9.7		1.4	0	0	O	\$15,342
UPMC Northwest	46	⊙	4.6	7.1	⊙	0.0	•	•	•	\$8,088
UPMC Passavant	147	0	6.5	3.7	•	4.4	•	0	0	\$20,002
UPMC Passavant Cranberry	1	NR	NR	NR	NR	NR	NR	NR	NR	NR
UPMC Presby Shadyside	633	0	6.0	3.9	•	4.9	•	0	0	\$29,910
UPMC South Side	80	0	6.0	5.3	•	1.3	0	•	O	\$16,392
UPMC St Margaret	176	⊙	5.7	6.1	⊙	4.2	•	•	•	\$18,606
Warren General	11	•	6.5	0.0	⊙	0.0	•	•	•	\$11,382
Washington	130	•	6.0	4.1	•	4.1	0	0	•	\$15,667
Western Pennsylvania	130	O	5.7	1.7	•	5.9	0	0	0	\$18,967
Westmoreland Regional	97	⊙	6.0	7.8	•	5.6	•	•	•	\$13,709
Windber	39	•	4.5	9.4	•	0.0	•	•	•	\$7,914
Western Pennsylvania	5,428		5.9	4.9		3.7				\$16,476
TOTAL: Statewide	14,960		6.0	5.0		5.0				\$26,024



• Not significantly different than expected.

O Significantly lower than expected.

NR Not reported. Had fewer than five cases evaluated.


Kidney and Urinary Tract Infections

			_		Outlie	r Cases	Readmission Rating		_	
		Montolitu	Lammth	Short Len	gth of Stay	Long Len	gth of Stay	For	For	A
Hospital	Cases	Mortality Rating	Length of Stay	%	Rating	%	Rating	Any Reason	Complication or Infection	Average Charge
Aliquippa Community	53	O	5.4	1.9	•	11.5	•	•	O	\$7,299
Allegheny General	157	O	3.8	9.7	•	5.2	•	•	•	\$13,566
Alle-Kiski	197	O	3.9	5.1	•	1.0	0	•	0	\$8,210
Altoona	189	0	4.3	5.9	•	5.9	•	•	O	\$8,880
Armstrong County Memorial	118	O	4.6	3.4	•	6.0	•	•	O	\$5,356
Bon Secours Holy Family	28	•	5.4	3.7	⊙	11.1	•	•	•	\$7,385
Bradford Regional	58	•	4.1	5.3	·	3.5	•	•	O	\$6,644
Brookville	69	O	4.5	3.0	•	3.0	•	•	•	\$5,379
Brownsville General	35	O	4.9	2.9	•	8.6	•	•	O	\$6,376
Butler Memorial	197	⊙	3.5	3.6	⊙	0.5	0	•	O	\$6,053
Canonsburg General	72	⊙	3.9	5.6	⊙	2.8	⊙	•	0	\$7,902
Charles Cole Memorial	39	O	3.8	5.1	•	0.0	•	•	•	\$4,887
Clarion	87	O	3.6	4.6	•	2.3	•	•	•	\$4,972
Clearfield	40	O	4.1	0.0	•	5.0	•	•	O	\$5,821
Conemaugh Valley Memorial	137	0	3.8	6.6	•	2.9	•	•	O	\$9,191
Corry Memorial	40	O	3.9	0.0	•	0.0	•	•	•	\$6,072
DuBois Regional	58	•	3.5	3.4	·	1.7	•	•	0	\$8,170
Elk Regional	34	⊙	3.2	8.8	⊙	0.0	⊙	•	⊙	\$6,185
Ellwood City	49	⊙	4.0	0.0	\odot	0.0	⊙	•	⊙	\$4,831
Forbes Regional	230	⊙	4.2	2.2	0	1.8	0	•	O	\$8,964
Frick	67	•	4.8	6.3	⊙	7.9	⊙	•	⊙	\$7,693
Greene County Memorial	54	⊙	3.8	0.0	\odot	0.0	⊙	•	⊙	\$4,907
Hamot	119	⊙	3.9	7.6	\odot	3.4	⊙	•	•	\$11,611
Highlands	37	O	3.5	2.7	•	0.0	•	•		\$4,223
Indiana Regional	171	•	4.1	4.1	•	3.6	⊙	•	•	\$7,594
Jameson Memorial	193	⊙	4.2	5.3	\odot	3.7	⊙	•	•	\$6,741
Jefferson Regional	298	•	4.3	5.1	⊙	3.7	⊙	·	•	\$6,137
Kane Community	18	⊙	3.6	5.6	\odot	0.0	\odot	0	⊙	\$4,939
Latrobe Area	113	⊙	4.2	0.9	0	2.7	⊙	•	⊙	\$8,342
Magee-Womens	18	•	2.5	16.7	⊙	0.0	⊙	•	•	\$11,506
Meadville	71	•	4.7	1.4	⊙	8.5	⊙	•	0	\$6,471
Medical Center Beaver	242	•	4.4	3.9	⊙	4.7	⊙	•	0	\$8,899
Mercy Jeannette	88	⊙	4.1	3.4	•	6.8	•	•	•	\$6,921
Mercy Pittsburgh	257	•	4.4	5.1	•	6.7	•	•	•	\$12,345
Meyersdale Community	22	O	4.0	4.8	•	0.0	•	•	O	\$5,878

- Significantly higher than expected.
- Not significantly different than expected.
- O Significantly lower than expected.
- NR Not reported. Had fewer than five cases evaluated.

Kidney and Urinary Tract Infections

					Outlie	r Cases		Readm	ission Rating	
		Mortality	Length	Short Len	gth of Stay	Long Len	gth of Stay	For Any	For Complication	Average
Hospital	Cases	Rating	of Stay	%	Rating	%	Rating	Reason	or Infection	Charge
Millcreek Community	45	<u></u>	4.4	4.5	•	0.0	•	•	•	\$7,693
Miners	31	⊙	3.7	9.7	⊙	0.0	⊙	⊙	O	\$7,610
Monongahela Valley	178	⊙	5.0	1.1	0	6.8	⊙	•	O	\$8,714
Monsour	36	⊙	5.6	0.0	⊙	14.3	•	⊙	⊙	\$12,093
Nason	39	\odot	3.0	7.7	⊙	5.1	⊙	⊙	⊙	\$4,344
Ohio Valley General	54	⊙	4.1	1.9	⊙	5.7	⊙	⊙	⊙	\$8,801
Punxsutawney Area	58	⊙	4.6	0.0	⊙	5.3	⊙	·	•	\$5,779
Saint Vincent Health	109	\odot	4.2	7.3	⊙	5.5	⊙	0	•	\$15,318
Sewickley Valley	136	\odot	3.9	6.7	⊙	0.0	0	⊙	⊙	\$8,729
Sharon Regional	165	⊙	4.5	4.2	•	4.8	•	•	•	\$7,700
Somerset Center Health	82	⊙	4.8	6.1	⊙	8.5	⊙	⊙	⊙	\$7,328
St Clair Memorial	246	⊙	4.8	3.3	⊙	6.3	⊙	0	O	\$9,453
Suburban General/Pgh	71	⊙	4.8	1.4	⊙	5.7	⊙	·	⊙	\$9,030
Titusville Area	65	⊙	3.9	3.1	⊙	1.6	⊙	⊙	O	\$5,031
Tyrone	45	⊙	4.2	2.4	⊙	0.0	⊙	·	O	\$6,453
Uniontown	174	⊙	5.2	1.7	0	8.1	⊙	0	O	\$6,418
United Community	62	⊙	3.9	0.0	⊙	1.6	⊙	·	⊙	\$7,114
UPMC Bedford	55	⊙	2.9	12.7		0.0	⊙	⊙	O	\$4,495
UPMC Braddock	105	⊙	4.3	2.9	⊙	2.9	⊙	0	O	\$8,248
UPMC Horizon	77	⊙	3.8	3.9	⊙	1.3	⊙	⊙	⊙	\$6,836
UPMC Lee Regional	101		4.0	5.2	⊙	8.3	⊙	⊙	⊙	\$8,623
UPMC McKeesport	89	⊙	3.8	9.0	⊙	4.5	⊙	⊙	•	\$9,803
UPMC Northwest	118	⊙	3.9	5.1	⊙	1.7	⊙	⊙	O	\$5,187
UPMC Passavant	137	⊙	3.7	8.9	•	0.0	0	•	•	\$10,620
UPMC Passavant Cranberry	38	⊙	3.1	17.1	•	0.0	⊙	·	•	\$10,126
UPMC Presby Shadyside	448	\odot	3.9	7.9		4.5	⊙	⊙	•	\$16,218
UPMC South Side	100	\odot	5.2	4.1	⊙	7.2	⊙	⊙	⊙	\$11,496
UPMC St Margaret	240	⊙	3.9	4.2	⊙	2.1	0	⊙	⊙	\$11,168
Warren General	22	⊙	4.5	0.0	⊙	0.0	⊙	⊙	O	\$7,577
Washington	188	•	4.0	1.6	0	4.3	0	0	•	\$8,280
Western Pennsylvania	202	•	3.7	7.0	⊙	3.0	⊙	·	•	\$11,976
Westmoreland Regional	144	⊙	3.8	4.2	•	2.1	•	•	•	\$7,690
Windber	55	⊙	2.9	11.1	•	0.0	•	•	•	\$6,750
Western Pennsylvania	7,375		4.1	4.8		3.9				\$8,745
TOTAL: Statewide	20,942		4.3	5.0		5.0				\$16,616



[•] Not significantly different than expected.

NR Not reported. Had fewer than five cases evaluated.

O Significantly lower than expected.


Pneumonia - Aspiration

				Outlier Cases				Readmi		
		Montolitu	Lammeth	Short Len	gth of Stay	Long Len	gth of Stay	For	For Complication	A
Hospital	Cases	Mortality Rating	Length of Stay	%	Rating	%	Rating	Any Reason	or Infection	Average Charge
Aliquippa Community	30	⊙	8.9	0.0	⊙	0.0	•	•	⊙	\$16,466
Allegheny General	40	⊙	7.7	2.9	•	8.8	•	⊙	⊙	\$26,787
Alle-Kiski	117	0	6.7	2.7	•	4.5	⊙	⊙	⊙	\$14,864
Altoona	64	•	7.6	6.1	⊙	4.1	⊙	⊙	⊙	\$15,331
Armstrong County Memorial	52		7.0	7.9	⊙	5.3	⊙	⊙	⊙	\$10,887
Bon Secours Holy Family	26	\odot	7.4	0.0	⊙	4.8	⊙	⊙	⊙	\$10,955
Bradford Regional	6	O	5.7	0.0	⊙	0.0	⊙	⊙	⊙	\$9,595
Brookville	19	⊙	6.8	0.0	⊙	0.0	⊙	⊙	⊙	\$8,878
Brownsville General	15	⊙	7.3	0.0	⊙	0.0	⊙	⊙	⊙	\$11,012
Butler Memorial	111	\odot	5.9	3.0	⊙	2.0	⊙	0	⊙	\$10,917
Canonsburg General	34	O	7.5	3.3	⊙	0.0	⊙	⊙	0	\$16,987
Charles Cole Memorial	24	<u></u>	7.1	0.0	⊙	0.0	⊙	O	O	\$7,621
Clarion	16	O	4.6	0.0	⊙	0.0	•	•	0	\$5,835
Clearfield	12	·	5.1	10.0	⊙	0.0	·	O	0	\$11,072
Conemaugh Valley Memorial	84	⊙	7.9	2.9	⊙	5.9	O	O	0	\$21,451
Corry Memorial	2	NR	NR	NR	NR	NR	NR	NR	NR	NR
DuBois Regional	13	·	5.1	8.3	⊙	0.0	O	O	0	\$9,424
Elk Regional	12	O	7.7	0.0	⊙	0.0	⊙	⊙	⊙	\$11,823
Ellwood City	4	NR	NR	NR	NR	NR	NR	NR	NR	NR
Forbes Regional	59	O	8.5	0.0	⊙	10.0	•	⊙	0	\$21,130
Frick	40	\odot	5.9	5.4	⊙	0.0	⊙	⊙	⊙	\$10,265
Greene County Memorial	35	\odot	4.8	6.3	⊙	0.0	⊙	⊙	⊙	\$6,902
Hamot	51	O	7.4	4.3	⊙	4.3	⊙	0	O	\$20,985
Highlands	4	NR	NR	NR	NR	NR	NR	NR	NR	NR
Indiana Regional	134	O	6.2	4.3	⊙	1.7	⊙	⊙	⊙	\$11,704
Jameson Memorial	86	\odot	8.0	5.3	⊙	4.0	⊙	⊙	⊙	\$13,821
Jefferson Regional	80	\odot	6.9	6.8	⊙	2.7	⊙	⊙	⊙	\$11,068
Kane Community	8	\odot	6.0	0.0	⊙	0.0	⊙	⊙	⊙	\$11,400
Latrobe Area	88	⊙	5.5	6.6	⊙	2.6	⊙	⊙	⊙	\$11,967
Magee-Womens	0	NR	NR	NR	NR	NR	NR	NR	NR	NR
Meadville	74	•	7.8	0.0	⊙	5.9	•	•	⊙	\$11,182
Medical Center Beaver	149	•	7.1	1.7	⊙	6.6	0	•	⊙	\$13,633
Mercy Jeannette	56	•	7.8	4.2	⊙	4.2	•	•	⊙	\$13,861
Mercy Pittsburgh	147	•	7.6	10.2	•	7.3	•	0	⊙	\$22,821
Meyersdale Community	11	•	5.4	25.0	•	0.0	•	0	•	\$8,905

- Significantly higher than expected.
- Not significantly different than expected.
- O Significantly lower than expected.
- NR Not reported. Had fewer than five cases evaluated.

Pneumonia - Aspiration

				Outlier Cases		Readmission Rating		1		
		Mortality	Length	Short Len	gth of Stay	Long Len	gth of Stay	For	For Complication	Average
Hospital	Cases	Rating	of Stay	%	Rating	%	Rating	Any Reason	or Infection	Charge
Millcreek Community	12	<u></u>	6.5	0.0	⊙	11.1	⊙	0	O	\$11,652
Miners	18	⊙	5.4	0.0	⊙	0.0	⊙	⊙	O	\$12,444
Monongahela Valley	76	⊙	8.5	0.0	⊙	5.9	⊙	0	O	\$17,887
Monsour	12	⊙	8.2	8.3	⊙	0.0	⊙	⊙	•	\$23,645
Nason	3	NR	NR	NR	NR	NR	NR	NR	NR	NR
Ohio Valley General	14	⊙	6.9	0.0	•	0.0	⊙	•	•	\$12,330
Punxsutawney Area	6	⊙	6.8	0.0	⊙	0.0	⊙	⊙	•	\$8,123
Saint Vincent Health	36	\odot	7.3	6.5	\odot	6.5	⊙	⊙	•	\$27,482
Sewickley Valley	49		6.4	0.0	\odot	2.6	⊙	⊙	⊙	\$12,413
Sharon Regional	33	•	6.3	4.2	•	8.3	⊙	•	•	\$12,600
Somerset Center Health	31	⊙	9.5	0.0	⊙	20.0		0	O	\$15,810
St Clair Memorial	86	⊙	7.4	4.3	⊙	1.4	⊙	0	O	\$14,411
Suburban General/Pgh	32	⊙	6.7	6.5	⊙	3.2	⊙	•	O	\$16,018
Titusville Area	8	•	5.8	0.0	⊙	0.0	•	0	0	\$8,885
Tyrone	2	NR	NR	NR	NR	NR	NR	NR	NR	NR
Uniontown	77	·	8.5	0.0	⊙	4.6	•	0	0	\$12,195
United Community	18	⊙	5.9	0.0	⊙	0.0	⊙	0	⊙	\$8,847
UPMC Bedford	3	NR	NR	NR	NR	NR	NR	NR	NR	NR
UPMC Braddock	27	⊙	6.2	4.0	⊙	0.0	⊙	0	O	\$13,261
UPMC Horizon	66	⊙	5.5	10.2	\odot	0.0	⊙	⊙	⊙	\$11,518
UPMC Lee Regional	27	⊙	6.8	4.8	\odot	4.8	⊙		⊙	\$15,894
UPMC McKeesport	53	⊙	6.4	7.8	⊙	5.9	⊙	⊙	•	\$14,624
UPMC Northwest	90	⊙	5.5	6.0	⊙	2.4	⊙	⊙	O	\$8,074
UPMC Passavant	175	⊙	6.2	5.7	⊙	1.9	⊙	⊙	⊙	\$18,806
UPMC Passavant Cranberry	10	⊙	5.1	10.0	⊙	10.0	⊙	0	⊙	\$17,735
UPMC Presby Shadyside	319	⊙	6.6	7.6	⊙	4.9	⊙	0	O	\$28,660
UPMC South Side	52	⊙	8.2	7.0	⊙	9.3	⊙	0	O	\$18,717
UPMC St Margaret	133	⊙	6.1	3.4	\odot	1.7	⊙	⊙	O	\$19,393
Warren General	15	⊙	6.7	0.0	⊙	0.0	⊙	0	⊙	\$15,201
Washington	63	⊙	6.3	1.7	•	0.0	•	0	•	\$13,033
Western Pennsylvania	73	⊙	6.6	4.3	•	2.9	⊙	0	•	\$22,255
Westmoreland Regional	113	•	6.7	5.2	⊙	1.0	•	0	⊙	\$12,399
Windber	12	⊙	6.7	0.0	•	0.0	•	•	0	\$12,815
Western Pennsylvania	3,448		6.8	4.6		3.8				\$15,968
TOTAL: Statewide										



[•] Not significantly different than expected.

NR Not reported. Had fewer than five cases evaluated.

O Significantly lower than expected.

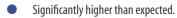
Pneumonia - Infectious

					Outlie	Readm	ission Rating			
				Short Length of Stay Long Length of Stay			For For			
Hospital	Cases	Mortality Rating	Length of Stay	%	Rating	%	Rating	Any Reason	Complication or Infection	Average Charge
Aliquippa Community	161	•	6.5	4.6	•	9.8	•	•	O	\$11,017
Allegheny General	320	⊙	4.9	9.5	•	6.2	⊙	•	⊙	\$18,254
Alle-Kiski	499	⊙	5.1	6.3	O	4.4	⊙	·	⊙	\$12,103
Altoona	386	⊙	5.0	7.9		4.3	⊙	·	⊙	\$10,661
Armstrong County Memorial	219		5.6	1.9	0	2.4	⊙	·	⊙	\$7,888
Bon Secours Holy Family	165	\odot	5.2	5.0	O	5.6	\odot	•	⊙	\$9,661
Bradford Regional	143	⊙	5.4	4.4	O	2.2	O	0	0	\$9,332
Brookville	175	⊙	5.0	6.5	⊙	3.0	⊙	•	•	\$6,491
Brownsville General	102	⊙	5.7	2.0	•	0.0	0	•	⊙	\$7,653
Butler Memorial	372	⊙	4.6	5.5	•	1.4	0	•	•	\$8,261
Canonsburg General	260	⊙	5.3	5.2	•	2.4	⊙	•		\$12,189
Charles Cole Memorial	160		5.2	2.7	•	4.7	\odot	•		\$7,135
Clarion	190	⊙	4.8	2.8	•	1.1	0	•	⊙	\$6,833
Clearfield	192	⊙	5.3	3.3	\odot	3.8	\odot	•	⊙	\$8,737
Conemaugh Valley Memorial	309	⊙	5.2	3.7	⊙	5.3	⊙	0	0	\$13,998
Corry Memorial	193	⊙	4.8	5.4	⊙	3.8	⊙	·	⊙	\$10,051
DuBois Regional	221	•	4.6	6.1	•	3.8	•	•	•	\$10,148
Elk Regional	179	⊙	4.2	12.8	•	0.6	0	•	•	\$6,680
Ellwood City	110	•	5.3	1.0	0	1.0	0	•	•	\$7,729
Forbes Regional	506	⊙	5.6	7.0	•	7.2		•	•	\$13,596
Frick	235	•	5.1	2.6	•	2.6	•	•	O	\$9,059
Greene County Memorial	143	⊙	4.4	2.1	•	0.0	0	0	0	\$7,108
Hamot	368	•	4.9	5.3	•	3.1	•	•	•	\$14,718
Highlands	85	•	4.8	3.7	•	3.7	•	0	0	\$6,679
Indiana Regional	358	•	5.0	2.9	O	2.0	0	0	0	\$9,123
Jameson Memorial	568	⊙	5.6	4.4	•	5.1	•	•	•	\$9,273
Jefferson Regional	685	⊙	5.8	2.7	0	5.5	•	•	O	\$9,023
Kane Community	67	⊙	5.1	0.0	•	1.6	•	0	O	\$8,847
Latrobe Area	334	⊙	5.0	5.6	•	4.3	•	•	•	\$10,637
Magee-Womens	19	⊙	3.7	5.6	•	0.0	•	•	•	\$13,310
Meadville	249	•	5.3	2.5	•	3.3	•	0	•	\$7,434
Medical Center Beaver	578	⊙	5.7	3.9	•	5.0	•	•	•	\$11,466
Mercy Jeannette	267	•	5.5	3.8	•	5.0	•	•	O	\$9,888
Mercy Pittsburgh	347	•	5.6	5.3	•	5.3	•	•	•	\$16,986
Meyersdale Community	49	•	4.6	6.4	•	2.1	•	•		\$8,236

- Significantly higher than expected.
- Not significantly different than expected.
- O Significantly lower than expected.
- NR Not reported. Had fewer than five cases evaluated.

Pneumonia - Infectious

					Outlie	r Cases	Readm	1		
		Mortality	Length	Short Ler	ngth of Stay	Long Len	gth of Stay	For Any	For Complication	Average
Hospital	Cases	Rating	of Stay	%	Rating	%	Rating	Reason	or Infection	Charge
Millcreek Community	144	⊙	5.3	2.9	•	4.3	⊙	⊙	•	\$9,796
Miners	99	⊙	4.3	5.3	⊙	0.0	0	⊙	•	\$8,946
Monongahela Valley	369	⊙	5.7	1.4	0	3.6	⊙	⊙	0	\$12,642
Monsour	25	O	7.6	0.0	\odot	30.4		⊙	•	\$17,892
Nason	109	⊙	4.8	3.9	•	2.0	⊙	•	•	\$6,978
Ohio Valley General	219	⊙	5.1	1.9	0	2.9	⊙	⊙	•	\$10,203
Punxsutawney Area	122	⊙	5.6	2.5	⊙	4.2	⊙	⊙	•	\$6,380
Saint Vincent Health	410	⊙	5.1	5.8	\odot	4.0	⊙	0	0	\$21,218
Sewickley Valley	307	O	4.4	5.7	⊙	0.3	0	⊙	•	\$9,197
Sharon Regional	278	O	5.4	3.0	⊙	6.4	⊙	0	•	\$10,461
Somerset Center Health	161	O	6.0	5.7	⊙	10.8	•	0	•	\$10,630
St Clair Memorial	733	O	5.9	3.0	0	7.7	•	0	•	\$12,639
Suburban General/Pgh	175	O	5.3	5.4	⊙	3.6	⊙	·	•	\$12,289
Titusville Area	131	0	4.5	4.8	•	0.8	0	0	0	\$5,736
Tyrone	67	O	5.7	4.6	⊙	9.2	⊙	•	•	\$8,670
Uniontown	360	0	6.0	2.6	0	6.7	•	0	O	\$8,185
United Community	159	O	5.3	2.7	•	2.0	⊙	0	0	\$10,196
UPMC Bedford	149	⊙	3.4	11.7	•	0.0	0	⊙	•	\$5,616
UPMC Braddock	208	⊙	5.0	6.4	\odot	1.5	0	⊙	•	\$11,481
UPMC Horizon	402	O	4.8	4.3	⊙	2.8	0	0	0	\$9,124
UPMC Lee Regional	211	⊙	5.5	2.0	⊙	4.0	⊙	0	0	\$13,202
UPMC McKeesport	311	0	5.3	2.9	\odot	4.2	\odot	⊙	•	\$11,900
UPMC Northwest	411	⊙	5.0	3.6	O	4.1	⊙	•		\$7,206
UPMC Passavant	490	⊙	5.2	4.5	⊙	3.4	⊙	⊙	•	\$15,193
UPMC Passavant Cranberry	51	⊙	4.4	8.2	•	4.1	•	•	•	\$13,783
UPMC Presby Shadyside	943	⊙	4.9	6.1	•	4.1	•	•	•	\$21,833
UPMC South Side	201	⊙	5.7	1.6	0	3.7	⊙	•	•	\$13,749
UPMC St Margaret	441	⊙	4.9	5.6	⊙	4.0	⊙	⊙	•	\$17,203
Warren General	134	⊙	4.7	5.5	•	1.6	⊙	0	•	\$10,164
Washington	624	⊙	4.8	5.6	•	3.4	•	•	•	\$10,528
Western Pennsylvania	317	•	5.0	6.6	•	3.3	⊙	⊙	•	\$16,228
Westmoreland Regional	385	•	5.0	5.6	•	1.3	0	•	⊙	\$9,699
Windber	105	•	4.5	4.9	•	1.0	•	•	•	\$10,312
Western Pennsylvania	18,490		5.2	4.7		4.0				\$11,543
TOTAL:Statewide	48,422		5.2	5.0		5.0				\$18,794



[•] Not significantly different than expected.

NR Not reported. Had fewer than five cases evaluated.

O Significantly lower than expected.

Respiratory Failure with Mechanical Ventilation

Readmission Rating

				reauiii	_	
Hospital	Cases	Mortality Rating	Length of Stay	For Any Reason	For Complication or Infection	Average Charge
Aliquippa Community	14	O	15.7	0	O	\$31,366
Allegheny General	49	0	12.0	0	⊙	\$80,693
Alle-Kiski	33	0	10.5	0	O	\$33,280
Altoona	60	0	9.4	•	O	\$27,684
Armstrong County Memorial	10	0	12.0	0	<u></u>	\$34,957
Bon Secours Holy Family	43	O	9.8	0	⊙	\$18,766
Bradford Regional	0	NR	NR	NR	NR	NR
Brookville	3	NR	NR	NR	NR	NR
Brownsville General	2	NR	NR	NR	NR	NR
Butler Memorial	72	0	7.8	0	•	\$26,816
Canonsburg General	17	0	6.2	•	0	\$23,231
Charles Cole Memorial	8	0	7.3	0	0	\$15,993
Clarion	12	0	6.6	0	O	\$16,075
Clearfield	9	0	9.2	0	⊙	\$26,474
Conemaugh Valley Memorial	53	0	8.7	0	0	\$34,921
Corry Memorial	0	NR	NR	NR	NR	NR
DuBois Regional	13	0	9.7	0	0	\$30,205
Elk Regional	7	0	12.1	0	0	\$24,364
Ellwood City	8	0	9.3	0	0	\$19,144
Forbes Regional	52	0	10.7	0	0	\$36,002
Frick	12	0	6.2	0	0	\$19,451
Greene County Memorial	1	NR	NR	NR	NR	NR
Hamot	55	0	9.5	0	⊙	\$49,099
Highlands	1	NR	NR	NR	NR	NR
Indiana Regional	10	0	7.6	0	⊙	\$31,583
Jameson Memorial	68	O	10.7	0	O	\$29,725
Jefferson Regional	21	•	9.0	0	⊙	\$23,075
Kane Community	5	⊙	NR	NR	NR	\$16,480
Latrobe Area	43	<u> </u>	12.7	•	⊙	\$43,167
Magee-Womens	1	NR	NR	NR	NR	NR
Meadville	18	0	7.6	•	O	\$34,234
Medical Center Beaver	39	⊙	8.9	•	⊙	\$26,462
Mercy Jeannette	21	⊙	12.9	0	⊙	\$22,471
Mercy Pittsburgh	76	⊙	11.7	•	0	\$61,667
Meyersdale Community	0	NR	NR	NR	NR	NR

- Significantly higher than expected.
- Not significantly different than expected.
- Significantly lower than expected.
- NR Not reported. Had fewer than five cases evaluated.

Respiratory Failure with Mechanical Ventilation

-		•	D .	•
Read	dmi	CCIAR	1 Kat	ına
nea	инн.	ววเบเ	ınaı	шч

Hospital Cases Rating of Stay Reason or Infection Chair Millcreek Community 8 ○ 7.4 ○ ○ 532,4 Miners 4 NR NR NR NR Monongahela Valley 25 ○ 9.9 ○ ○ \$27,4 Monsour 0 NR NR NR NR NR Masson 3 NR NR NR NR Nason 3 NR NR NR NR Ohio Valley General 12 ○ 10.5 ○ ○ \$27,4 Purusxutawney Area 0 NR NR NR NR NR Saint Vincent Health 45 ○ 10.1 ○ ○ \$78,5 Sewickley Valley 23 ○ 8.6 ○ ○ \$23,6 Sharon Regional 20 ○ 9.0 ○ ○ \$33,6 St Clair M					Keadm	ission Kating	
Miners 4 NR NR NR NR Monongahela Valley 25 ○ 9.9 ○ ○ \$27,9 Monsour 0 NR NR NR NR NR Nason 3 NR NR NR NR NR Ohio Valley General 12 ○ 10.5 ○ ○ \$27,4 Punxsutawney Area 0 NR NR NR NR NR Saint Vincent Health 45 ○ 10.1 ○ ○ \$23,6 Sewickley Valley 23 ○ 8.6 ○ ○ \$23,6 Sharon Regional 20 ○ 9.0 ○ ○ \$33,6 Somerset Center Health 14 ○ 15.8 ○ ○ \$30,5 St Clair Memorial 41 ○ 8.2 ○ ○ \$27,6 Suburban General/Pgh 8 ○ 9.7 ○ ○ \$42,1	Hospital	Cases			Any	Complication	Average Charge
Monongahela Valley 25 ⊙ 9.9 ⊙ ⊙ \$27,5 Monsour 0 NR NR NR NR NR Nason 3 NR NR NR NR NR Ohio Valley General 12 ⊙ 10.5 ⊙ ⊙ \$27,4 Punxsutawney Area 0 NR NR NR NR NR Saint Vincent Health 45 ○ 10.1 ⊙ ⊙ \$78,5 Sewickley Valley 23 ⊙ 8.6 ⊙ ⊙ \$23,5 Sharon Regional 20 ⊙ 9.0 ⊙ ⊙ \$33,6 Somerset Center Health 14 ⊙ 15.8 ⊙ ⊙ \$32,5 Stron Regional 41 ⊙ 8.2 ⊙ ⊙ \$27,6 Suburban General/Pgh 8 ⊙ 9.7 ⊙ ⊙ \$42,4 Titusville Area 1 NR NR NR NR<	Millcreek Community	8	•	7.4	0	•	\$32,610
Monsour 0 NR NR NR NR Nason 3 NR NR NR NR Ohio Valley General 12 ○ 10.5 ○ ○ \$27,6 Punxsutawney Area 0 NR NR NR NR NR Saint Vincent Health 45 ○ 10.1 ○ ○ \$78,5 Sewickley Valley 23 ○ 8.6 ○ ○ \$23,5 Sharon Regional 20 ○ 9.0 ○ ○ \$33,0 Somerset Center Health 14 ○ 15.8 ○ ○ \$30,0 St Clair Memorial 41 ○ 8.2 ○ ○ \$27,0 Suburban General/Pgh 8 ○ 9.7 ○ ○ \$42,0 Titus ville Area 1 NR NR NR NR Tyrone 8 ○ 6.5 ○ ○ \$15,4 United Commun	Miners	4	NR	NR	NR	NR	NR
Nason 3 NR NR NR NR Ohio Valley General 12 ○ 10.5 ○ ○ \$27,9 Punxsutawney Area 0 NR NR NR NR NR Saint Vincent Health 45 ○ 10.1 ○ ○ \$78,3 Sewickley Valley 23 ○ 8.6 ○ ○ \$23,3 Sharon Regional 20 ○ 9.0 ○ ○ \$33,3 Somerset Center Health 14 ○ 15.8 ○ ○ \$30,0 St Clair Memorial 41 ○ 8.2 ○ ○ \$27,0 Suburban General/Pgh 8 ○ 9.7 ○ ○ \$42,4 Titus ville Area 1 NR NR NR NR Tyrone 8 ○ 6.5 ○ ○ \$15,4 United Community 11 ○ 10.0 ○ \$22,7	Monongahela Valley	25	<u></u>	9.9	•	•	\$27,519
Ohio Valley General 12 ⊙ 10.5 ⊙ 527,4 Punxsutawney Area 0 NR NR NR NR Saint Vincent Health 45 ○ 10.1 ⊙ 578,5 Sewickley Valley 23 ⊙ 8.6 ⊙ ⊙ 523,5 Sharon Regional 20 ⊙ 9.0 ⊙ ⊙ 533,5 Somerset Center Health 14 ⊙ 15.8 ⊙ ⊙ 527,4 Somerset Center Health 14 ⊙ 15.8 ⊙ ⊙ 530,5 St Clair Memorial 41 ⊙ 8.2 ⊙ ⊙ 527,4 Suburban General/Pgh 8 ⊙ 9.7 ⊙ ⊙ 542,4 Titusville Area 1 NR NR NR NR NR United Community 11 ⊙ 10.5 ⊙ 515,4 United Community 11 ⊙ 10.0 ⊙ 523, UPMC Be	Monsour	0	NR	NR	NR	NR	NR
Punxsutawney Area 0 NR NR NR NR Saint Vincent Health 45 ○ 10.1 ○ ○ 578, Sewickley Valley 23 ○ 8.6 ○ ○ 523, Sharon Regional 20 ○ 9.0 ○ ○ 533, Somerset Center Health 14 ○ 15.8 ○ ○ 527, Suburban General/Pgh 8 ○ 9.7 ○ ○ 527, Suburban General/Pgh 8 ○ 9.7 ○ ○ 542, Titusville Area 1 NR NR NR NR Tyrone 8 ○ 6.5 ○ 515, Uniontown 35 ○ 13.5 ○ ○ 527, United Community 11 ○ 10.0 ○ ○ 523, UPMC Bedford 5 ○ NR NR NR NR NR 14,	Nason	3	NR	NR	NR	NR	NR
Saint Vincent Health 45 ○ 10.1 ○ ○ 578; Sewickley Valley 23 ○ 8.6 ○ ○ 523; Sharon Regional 20 ○ 9.0 ○ ○ 533, Somerset Center Health 14 ○ 15.8 ○ ○ 530, St Clair Memorial 41 ○ 8.2 ○ ○ 527, Suburban General/Pgh 8 ○ 9.7 ○ ○ \$42,0 Titusville Area 1 NR NR NR NR Tyrone 8 ○ 6.5 ○ ○ \$15,4 Uniontown 35 ○ 13.5 ○ ○ \$27, United Community 11 ○ 10.0 ○ ○ \$23, UPMC Bedford 5 ○ NR NR NR NR NR \$14, UPMC Braddock 27 ○ 14.1 ○	Ohio Valley General	12	O	10.5	•	•	\$27,694
Sewickley Valley 23 ○ 8.6 ○ ○ 523,3 Sharon Regional 20 ○ 9.0 ○ ○ 533,0 Somerset Center Health 14 ○ 15.8 ○ ○ 527,0 St Clair Memorial 41 ○ 8.2 ○ ○ 527,0 Suburban General/Pgh 8 ○ 9.7 ○ ○ 542,0 Titusville Area 1 NR NR NR NR NR Uniontown 35 ○ 13.5 ○ ○ 515,4 Uniontown 35 ○ 13.5 ○ ○ 527,4 United Community 11 ○ 10.0 ○ ○ 523,1 UPMC Bedford 5 ○ NR NR NR NR NR 14,1 ○ ○ 336,1 UPMC Bedford 5 ○ NR NR NR NR NR 14,1	Punxsutawney Area	0	NR	NR	NR	NR	NR
Sharon Regional 20 ⊙ 9.0 ⊙ 533,0 Somerset Center Health 14 ⊙ 15.8 ⊙ ⊙ 530,1 St Clair Memorial 41 ⊙ 8.2 ⊙ ⊙ 527,4 Suburban General/Pgh 8 ⊙ 9.7 ⊙ ⊙ 542,9 Titusville Area 1 NR NR NR NR Tyrone 8 ⊙ 6.5 ⊙ ⊙ 515,6 United Community 11 ⊙ 10.0 ⊙ 527,1 United Community 11 ⊙ 10.0 ⊙ 523,1 UPMC Bedford 5 ⊙ NR NR NR NR NR 14,1 ⊙ ⊙ 336,7 UPMC Bedford 5 ⊙ NR NR NR NR NR NR NR 14,1 ⊙ ⊙ 336,7 UPMC Braddock 27 ⊙ 11,9 ⊙ ⊙ <td< td=""><td>Saint Vincent Health</td><td>45</td><td>0</td><td>10.1</td><td>•</td><td>•</td><td>\$78,387</td></td<>	Saint Vincent Health	45	0	10.1	•	•	\$78,387
Somerset Center Health 14 ⊙ 15.8 ⊙ ⊙ \$30,5 St Clair Memorial 41 ⊙ 8.2 ⊙ ⊙ \$27,4 Suburban General/Pgh 8 ⊙ 9.7 ⊙ ⊙ \$42,4 Titusville Area 1 NR NR NR NR Tyrone 8 ⊙ 6.5 ⊙ ⊙ \$15,6 Uniontown 35 ⊙ 13.5 ⊙ ⊙ \$27,7 United Community 11 ⊙ 10.0 ⊙ ⊙ \$23,7 UPMC Bedford 5 ⊙ NR NR NR NR NR \$14,1 ⊙ ⊙ \$23,1 UPMC Braddock 27 ⊙ 14.1 ⊙ ⊙ \$36,1 UPMC Horizon 20 ⊙ 11.9 ⊙ ⊙ \$31,4 UPMC Lee Regional 34 ⊙ 8.8 ⊙ ⊙ \$25,0 UPMC Northwest 26	Sewickley Valley	23	O	8.6	•	•	\$23,227
St Clair Memorial 41 ⊙ \$27,4 Suburban General/Pgh 8 ⊙ 9,7 ⊙ \$42,4 Titusville Area 1 NR NR NR NR Tyrone 8 ⊙ 6,5 ⊙ ⊙ \$15,6 Uniontown 35 ⊙ 13,5 ⊙ ⊙ \$27,1 United Community 11 ⊙ 10,0 ⊙ ⊙ \$23,1 UPMC Bedford 5 ⊙ NR NR NR NR NR \$14,1 ⊙ ⊙ \$36,1 UPMC Bedford 5 ⊙ NR NR NR NR NR \$14,4 ○ ○ \$36,6 □ □ \$36,0 □ □ □ \$33,6 □ □ □ \$33,6 □ □ □ \$33,6 □ □ □ □ □ □ □ □ □ □ □ □ □ □ □	Sharon Regional	20	⊙	9.0	•	•	\$33,012
Suburban General/Pgh 8 ⊙ 9.7 ⊙ ≤42,4 Titusville Area 1 NR NR NR NR Tyrone 8 ⊙ 6.5 ⊙ ⊙ 515,4 Uniontown 35 ⊙ 13.5 ⊙ ⊙ 527,7 United Community 11 ⊙ 10.0 ⊙ ⊙ 523, UPMC Bedford 5 ⊙ NR NR NR NR 914, UPMC Braddock 27 ⊙ 14.1 ⊙ ⊙ 336, UPMC Horizon 20 ⊙ 11.9 ⊙ ⊙ 333, UPMC Horizon 20 ⊙ 11.9 ⊙ ⊙ 333, UPMC Lee Regional 34 ⊙ 8.8 ⊙ ⊙ 525,0 UPMC McKeesport 60 ⊙ 9.1 ⊙ ⊙ 331,4 UPMC Passavant 38 ⊙ 8.8 ⊙ ⊙ 526,2	Somerset Center Health	14	O	15.8	•	•	\$30,502
Titusville Area 1 NR NR NR NR Tyrone 8 ○ 6.5 ○ ○ \$15,4 Uniontown 35 ○ 13.5 ○ ○ \$27,4 United Community 11 ○ 10.0 ○ ○ \$23,7 UPMC Bedford 5 ○ NR NR NR NR \$14,8 UPMC Braddock 27 ○ 14.1 ○ ○ \$36,7 UPMC Horizon 20 ○ 11.9 ○ ○ \$33,7 UPMC Horizon 20 ○ 11.9 ○ ○ \$33,7 UPMC Lee Regional 34 ○ 8.8 ○ ○ \$25,4 UPMC McKeesport 60 ○ 9.1 ○ ○ \$31,4 UPMC Passavant 38 ○ 8.8 ○ ○ \$42,6 UPMC Presby Shadyside 147 ○ 11.6 ○ ○ \$7	St Clair Memorial	41	⊙	8.2	•	•	\$27,625
Tyrone 8 ○ 6.5 ○ ○ \$15,6 Uniontown 35 ○ 13.5 ○ ○ \$27,7 United Community 11 ○ 10.0 ○ ○ \$23,7 UPMC Bedford 5 ○ NR NR NR \$14,1 ○ ○ \$36,7 UPMC Braddock 27 ○ 14.1 ○ ○ \$36,7 UPMC Horizon 20 ○ 11.9 ○ ○ \$33,7 UPMC Lee Regional 34 ○ 8.8 ○ ○ \$25,6 UPMC McKeesport 60 ○ 9.1 ○ ○ \$31,4 UPMC Passavant 38 ○ 8.8 ○ ○ \$26,4 UPMC Passavant Cranberry 0 NR NR NR NR UPMC Presby Shadyside 147 ○ 11.6 ○ ○ \$78,5 UPMC St Margaret 40 ○ 11.8 <td>Suburban General/Pgh</td> <td>8</td> <td>⊙</td> <td>9.7</td> <td>•</td> <td>•</td> <td>\$42,620</td>	Suburban General/Pgh	8	⊙	9.7	•	•	\$42,620
Uniontown 35 ⊙ 13.5 ⊙ \$27, □ United Community 11 ⊙ 10.0 ⊙ \$23, □ UPMC Bedford 5 ⊙ NR NR NR NR \$14, □ ⊙ \$36, □ UPMC Braddock 27 ⊙ 14.1 ⊙ ⊙ \$36, □ UPMC Horizon 20 ⊙ 11.9 ⊙ ⊙ \$33, □ UPMC Lee Regional 34 ⊙ 8.8 ⊙ ⊙ \$25, □ UPMC McKeesport 60 ⊙ 9.1 ⊙ ⊙ \$31, □ UPMC Northwest 26 ⊙ 10.0 ⊙ ⊙ \$26, □ UPMC Passavant 38 ⊙ 8.8 ⊙ ⊙ \$42, □ UPMC Passavant Cranberry 0 NR NR NR NR UPMC Presby Shadyside 147 ⊙ 11.6 ⊙ ⊙ \$78, □ UPMC St Margaret 40 ○ 11.8 ⊙<	Titusville Area	1	NR	NR	NR	NR	NR
United Community 11 ⊙ 10.0 ⊙ \$23,1 UPMC Bedford 5 ⊙ NR NR NR NR \$14,4 UPMC Braddock 27 ⊙ 14.1 ⊙ ⊙ \$36,6 UPMC Horizon 20 ⊙ 11.9 ⊙ ⊙ \$33,7 UPMC Lee Regional 34 ⊙ 8.8 ⊙ ⊙ \$25,0 UPMC McKeesport 60 ⊙ 9.1 ⊙ ⊙ \$31,4 UPMC Northwest 26 ⊙ 10.0 ⊙ ○ \$26,2 UPMC Passavant 38 ⊙ 8.8 ⊙ ⊙ \$42,4 UPMC Passavant Cranberry 0 NR NR NR NR UPMC Presby Shadyside 147 ⊙ 11.6 ⊙ ⊙ \$78,7 UPMC South Side 11 ⊙ 9.9 ⊙ ⊙ \$27,7 UPMC St Margaret 40 ○ 11.8 ⊙ ⊙	Tyrone	8	⊙	6.5	·	•	\$15,868
UPMC Bedford 5 ⊙ NR NR NR \$14,4 UPMC Braddock 27 ⊙ 14.1 ⊙ ⊙ \$36,6 UPMC Horizon 20 ⊙ 11.9 ⊙ ⊙ \$33,7 UPMC Lee Regional 34 ⊙ 8.8 ⊙ ⊙ \$25,4 UPMC McKeesport 60 ⊙ 9.1 ⊙ ⊙ \$31,4 UPMC Northwest 26 ⊙ 10.0 ⊙ ⊙ \$26,6 UPMC Passavant 38 ⊙ 8.8 ⊙ ⊙ \$42,6 UPMC Passavant Cranberry 0 NR NR NR NR UPMC Presby Shadyside 147 ⊙ 11.6 ⊙ ⊙ \$78,6 UPMC South Side 11 ⊙ 9.9 ⊙ ⊙ \$27,6 UPMC St Margaret 40 ○ 11.8 ⊙ ⊙ \$55,7 Western Pennsylvania 23 ⊙ 10.3 ⊙ \$59,6 <td>Uniontown</td> <td>35</td> <td>⊙</td> <td>13.5</td> <td>•</td> <td>•</td> <td>\$27,214</td>	Uniontown	35	⊙	13.5	•	•	\$27,214
UPMC Braddock 27 ⊙ 14.1 ⊙ ○ \$36, UPMC Horizon 20 ⊙ 11.9 ⊙ ⊙ \$33, UPMC Lee Regional 34 ⊙ 8.8 ⊙ ⊙ \$25,0 UPMC McKeesport 60 ⊙ 9.1 ⊙ ○ \$31,0 UPMC Northwest 26 ⊙ 10.0 ⊙ ○ \$26,0 UPMC Passavant 38 ⊙ 8.8 ⊙ ⊙ \$42,0 UPMC Passavant Cranberry 0 NR NR NR NR UPMC Passavant Cranberry 0 NR NR NR NR UPMC South Side 147 ⊙ 11.6 ⊙ ⊙ \$78,6 UPMC South Side 11 ⊙ 9.9 ⊙ ⊙ \$27,6 UPMC St Margaret 40 ○ 11.8 ⊙ ⊙ \$55,6 Washington 28 ⊙ 5.7 ⊙ ⊙ \$22,7 <td>United Community</td> <td>11</td> <td>⊙</td> <td>10.0</td> <td>•</td> <td>•</td> <td>\$23,754</td>	United Community	11	⊙	10.0	•	•	\$23,754
UPMC Horizon 20 ⊙ 11.9 ⊙ \$33, UPMC Lee Regional 34 ⊙ 8.8 ⊙ ⊙ \$25,0 UPMC McKeesport 60 ⊙ 9.1 ⊙ \$31,8 UPMC Northwest 26 ⊙ 10.0 ⊙ \$26,5 UPMC Passavant 38 ⊙ 8.8 ⊙ ⊙ \$42,0 UPMC Passavant Cranberry 0 NR NR NR NR UPMC Presby Shadyside 147 ⊙ 11.6 ⊙ \$78,5 UPMC South Side 11 ⊙ 9.9 ⊙ \$27,6 UPMC St Margaret 40 ○ 11.8 ⊙ \$55,6 Warren General 2 NR NR NR NR Washington 28 ⊙ 5.7 ⊙ \$22,0 Western Pennsylvania 23 ⊙ 10.3 ⊙ \$59,0 Western Pennsylvania 40 ⊙ 11.8 ⊙ ○	UPMC Bedford	5	⊙	NR	NR	NR	\$14,878
UPMC Lee Regional 34 ⊙ 8.8 ⊙ ⊙ \$25,0 UPMC McKeesport 60 ⊙ 9.1 ⊙ \$31,3 UPMC Northwest 26 ⊙ 10.0 ⊙ \$26,3 UPMC Passavant 38 ⊙ 8.8 ⊙ ⊙ \$42,6 UPMC Passavant Cranberry 0 NR NR NR NR UPMC Passavant Cranberry 0 NR NR NR UPMC Presby Shadyside 147 ⊙ 11.6 ⊙ ⊙ \$78,6 UPMC South Side 11 ⊙ 9.9 ⊙ ⊙ \$27,6 UPMC St Margaret 40 ○ 11.8 ⊙ ⊙ \$55,6 Warren General 2 NR NR NR NR Wastern Pennsylvania 23 ⊙ 10.3 ⊙ ⊙ \$59,6 Western Pennsylvania 40 ⊙ 11.8 ⊙ ⊙ \$35,6 Western Pennsylvania	UPMC Braddock	27	⊙	14.1	·	•	\$36,114
UPMC McKeesport 60 ⊙ 9.1 ⊙ \$31,8 UPMC Northwest 26 ⊙ 10.0 ⊙ \$26,5 UPMC Passavant 38 ⊙ 8.8 ⊙ ⊙ \$42,6 UPMC Passavant 38 ⊙ NR NR NR NR UPMC Passavant Cranberry 0 NR NR NR NR UPMC Presby Shadyside 147 ⊙ 11.6 ⊙ ⊙ \$78,6 UPMC South Side 11 ⊙ 9.9 ⊙ ⊙ \$27,6 UPMC St Margaret 40 ○ 11.8 ⊙ ⊙ \$55,6 Warren General 2 NR NR NR NR Washington 28 5.7 ⊙ ⊙ \$22,7 Western Pennsylvania 23 ⊙ 10.3 ⊙ ⊙ \$59,6 Western Pennsylvania 40 ⊙ 11.8 ⊙ ⊙ \$35,6 Western Pennsylvania	UPMC Horizon	20	O	11.9	•	•	\$33,196
UPMC Northwest 26 ⊙ 10.0 ⊙ \$26,3 UPMC Passavant 38 ⊙ 8.8 ⊙ ⊙ \$42,6 UPMC Passavant Cranberry 0 NR NR NR NR UPMC Passavant Cranberry 0 NR NR NR NR UPMC Passavant Cranberry 0 NR NR NR NR UPMC South Side 11 ⊙ 9.9 ⊙ ⊙ \$27,6 UPMC South Side 11 ⊙ 9.9 ⊙ ⊙ \$27,6 UPMC South Side 11 ⊙ 9.9 ⊙ ⊙ \$27,6 UPMC St Margaret 40 ○ 11.8 ⊙ ⊙ \$55,6 Washington 28 ⊙ 5.7 ⊙ ⊙ \$22,7 Western Pennsylvania 23 ⊙ 10.3 ⊙ ⊙ \$35,6 Western Pennsylvania 40 ⊙ 11.8 ⊙ ⊙ \$35,6	UPMC Lee Regional	34	O	8.8	•	•	\$25,012
UPMC Passavant 38 ⊙ 8.8 ⊙ \$42,6 UPMC Passavant Cranberry 0 NR NR NR NR UPMC Presby Shadyside 147 ⊙ 11.6 ⊙ ⊙ \$78,6 UPMC South Side 11 ⊙ 9.9 ⊙ ⊙ \$27,6 UPMC St Margaret 40 ○ 11.8 ⊙ ⊙ \$55,6 Warren General 2 NR NR NR NR Washington 28 ⊙ 5.7 ⊙ ⊙ \$22,7 Western Pennsylvania 23 ⊙ 10.3 ⊙ ⊙ \$59,4 Westmoreland Regional 40 ⊙ 11.8 ⊙ ⊙ \$35,6 Windber 8 ⊙ 9.0 ⊙ ⊙ \$16,8 Western Pennsylvania 1,604 10.1 \$39,6	UPMC McKeesport	60	O	9.1	•	•	\$31,848
UPMC Passavant Cranberry 0 NR NR NR UPMC Presby Shadyside 147 ⊙ 11.6 ⊙ ⊙ \$78,5 UPMC South Side 11 ⊙ 9.9 ⊙ ⊙ \$27,5 UPMC St Margaret 40 ○ 11.8 ⊙ ⊙ \$55,6 Warren General 2 NR NR NR NR Washington 28 ⊙ 5.7 ⊙ ⊙ \$22,7 Western Pennsylvania 23 ⊙ 10.3 ⊙ ⊙ \$59,6 Westmoreland Regional 40 ⊙ 11.8 ⊙ ⊙ \$35,6 Windber 8 ⊙ 9.0 ⊙ ⊙ \$16,8 Western Pennsylvania 1,604 10.1 \$39,6	UPMC Northwest	26	⊙	10.0	·	•	\$26,345
UPMC Presby Shadyside 147 ⊙ 11.6 ⊙ \$78,4 UPMC South Side 11 ⊙ 9.9 ⊙ ⊙ \$27,5 UPMC St Margaret 40 ○ 11.8 ⊙ ⊙ \$55,4 Warren General 2 NR NR NR NR Washington 28 ○ 5.7 ⊙ ⊙ \$22,7 Western Pennsylvania 23 ⊙ 10.3 ⊙ ⊙ \$59,4 Westmoreland Regional 40 ⊙ 11.8 ⊙ ⊙ \$35,4 Windber 8 ⊙ 9.0 ⊙ ⊙ \$16,8 Western Pennsylvania 1,604 10.1 \$39,6	UPMC Passavant	38	⊙	8.8	•	•	\$42,658
UPMC South Side 11 ⊙ 9.9 ⊙ \$27,4 UPMC St Margaret 40 ○ 11.8 ⊙ ⊙ \$55,4 Warren General 2 NR NR NR NR Washington 28 ● 5.7 ⊙ ⊙ \$22,7 Western Pennsylvania 23 ⊙ 10.3 ⊙ ⊙ \$59,6 Westmoreland Regional 40 ⊙ 11.8 ⊙ ⊙ \$35,6 Windber 8 ⊙ 9.0 ⊙ ⊙ \$16,8 Western Pennsylvania 1,604 10.1 \$39,6	UPMC Passavant Cranberry	0	NR	NR	NR	NR	NR
UPMC St Margaret 40 ○ 11.8 ⊙ \$55,4 Warren General 2 NR NR NR NR Washington 28 • 5.7 ⊙ • \$22,7 Western Pennsylvania 23 ⊙ 10.3 ⊙ ⊙ \$59,4 Westmoreland Regional 40 ⊙ 11.8 ⊙ ⊙ \$35,4 Windber 8 ⊙ 9.0 ⊙ ⊙ \$16,8 Western Pennsylvania 1,604 10.1 \$39,6	UPMC Presby Shadyside	147	⊙	11.6	·	•	\$78,507
Warren General 2 NR NR NR Washington 28 ■ 5.7 □ □ \$22,7 Western Pennsylvania 23 □ 10.3 □ □ \$59,6 Westmoreland Regional 40 □ 11.8 □ □ \$35,6 Windber 8 □ 9.0 □ □ \$16,8 Western Pennsylvania 1,604 10.1 \$39,6	UPMC South Side	11	⊙	9.9	·	•	\$27,525
Washington 28 5.7 ⊙ \$22,7 Western Pennsylvania 23 ⊙ 10.3 ⊙ ⊙ \$59,4 Westmoreland Regional 40 ⊙ 11.8 ⊙ ⊙ \$35,5 Windber 8 ⊙ 9.0 ⊙ ⊙ \$16,8 Western Pennsylvania 1,604 10.1 \$39,6	UPMC St Margaret	40	0	11.8	•	•	\$55,453
Western Pennsylvania 23 ⊙ 10.3 ⊙ \$59,4 Westmoreland Regional 40 ⊙ 11.8 ⊙ ⊙ \$35,5 Windber 8 ⊙ 9.0 ⊙ ⊙ \$16,6 Western Pennsylvania 1,604 10.1 \$39,6	Warren General	2	NR	NR	NR	NR	NR
Westmoreland Regional 40 ⊙ 11.8 ⊙ ⊙ \$35,6 Windber 8 ⊙ 9.0 ⊙ ⊙ \$16,6 Western Pennsylvania 1,604 10.1 \$39,6	Washington	28	•	5.7	·	•	\$22,251
Windber 8 ⊙ 9.0 ⊙ \$16,8 Western Pennsylvania 1,604 10.1 \$39,6	Western Pennsylvania	23	⊙	10.3	·	•	\$59,453
Western Pennsylvania 1,604 10.1 \$39,0	Westmoreland Regional	40	⊙	11.8	·	•	\$35,559
·	Windber	8	O	9.0	·	•	\$16,863
TOTAL: Statewide 4,426 10.5 \$65,5	Western Pennsylvania	1,604		10.1			\$39,040
	TOTAL:Statewide	4,426		10.5			\$65,584



[•] Not significantly different than expected.

NR Not reported. Had fewer than five cases evaluated.

O Significantly lower than expected.

Respiratory Failure without Mechanical Ventilation

Readmission Rating

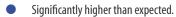
				Keauiii	ission kating	
Hospital	Cases	Mortality Rating	Length of Stay	For Any Reason	For Complication or Infection	Average Charge
Aliquippa Community	3	NR	NR	NR	NR	NR
Allegheny General	7	⊙	6.4	•	•	\$26,711
Alle-Kiski	121	⊙	5.6	0	0	\$15,041
Altoona	22	0	7.2	0	O	\$13,776
Armstrong County Memorial	17	0	7.2	0	O	\$10,567
Bon Secours Holy Family	11	0	6.1	•	0	\$13,217
Bradford Regional	4	NR	NR	NR	NR	NR
Brookville	4	NR	NR	NR	NR	NR
Brownsville General	5	0	NR	NR	NR	\$16,147
Butler Memorial	82	0	6.1	0	•	\$13,043
Canonsburg General	37	<u></u>	5.5	0	•	\$13,874
Charles Cole Memorial	13	•	5.3	0	O	\$8,154
Clarion	9	0	5.9	0	0	\$8,754
Clearfield	21	<u></u>	5.7	0	•	\$13,523
Conemaugh Valley Memorial	95	0	6.5	•	O	\$20,271
Corry Memorial	1	NR	NR	NR	NR	NR
DuBois Regional	15	<u></u>	6.7	•	•	\$15,742
Elk Regional	37	⊙	6.0	·	•	\$10,019
Ellwood City	8	•	NR	NR	NR	\$9,004
Forbes Regional	35	O	7.2	•	•	\$21,732
Frick	39	O	5.8	0	•	\$10,879
Greene County Memorial	5	O	NR	NR	NR	\$9,363
Hamot	50	O	6.9	·	•	\$21,647
Highlands	5	O	NR	NR	NR	\$5,419
Indiana Regional	11	⊙	7.3	•	•	\$16,636
Jameson Memorial	51	⊙	7.6	•	•	\$12,601
Jefferson Regional	33	⊙	6.6	•	•	\$11,708
Kane Community	12	•	5.1	·	•	\$10,342
Latrobe Area	71	O	5.9	·	•	\$14,092
Magee-Womens	1	NR	NR	NR	NR	NR
Meadville	21	•	6.3	•	•	\$9,086
Medical Center Beaver	58	O	7.9	•	•	\$15,919
Mercy Jeannette	31	⊙	7.6	•	•	\$14,193
Mercy Pittsburgh	35	0	7.2	•	•	\$26,435
Meyersdale Community	2	NR	NR	NR	NR	NR

- Significantly higher than expected.
- Not significantly different than expected.
- O Significantly lower than expected.
- NR Not reported. Had fewer than five cases evaluated.

Respiratory Failure without Mechanical Ventilation

	on Rat	

Hospital	Cases	Mortality Rating	Length of Stay	For Any Reason	For Complication or Infection	Average Charge
Millcreek Community	4	NR	NR	NR	NR	NR
Miners	1	NR	NR	NR	NR	NR
Monongahela Valley	23	•	6.8	0	0	\$16,301
Monsour	0	NR	NR	NR	NR	NR
Nason	0	NR	NR	NR	NR	NR
Ohio Valley General	9	⊙	6.8	•	⊙	\$8,957
Punxsutawney Area	18	•	7.7	0	•	\$9,537
Saint Vincent Health	28	⊙	6.8	•	•	\$33,390
Sewickley Valley	16	•	5.2	0	O	\$11,171
Sharon Regional	17	•	4.7	•	O	\$13,118
Somerset Center Health	22	⊙	7.5	•	•	\$15,464
St Clair Memorial	30	⊙	6.2	•	•	\$13,930
Suburban General/Pgh	13	⊙	6.7	•	•	\$17,192
Titusville Area	7	•	9.6	•	•	\$10,744
Tyrone	4	NR	NR	NR	NR	NR
Uniontown	39	•	7.3	0	O	\$10,568
United Community	11	•	8.4	0	O	\$18,187
UPMC Bedford	6		NR	NR	NR	\$8,410
UPMC Braddock	12	⊙	7.1	•	•	\$18,386
UPMC Horizon	38	•	6.9	0	O	\$13,127
UPMC Lee Regional	24	⊙	6.1	0	•	\$15,322
UPMC McKeesport	177	0	6.1	•	•	\$16,132
UPMC Northwest	31	•	6.7	0	O	\$9,975
UPMC Passavant	115	•	6.3	0	0	\$18,782
UPMC Passavant Cranberry	0	NR	NR	NR	NR	NR
UPMC Presby Shadyside	61	•	5.9	•	O	\$31,159
UPMC South Side	15	•	5.1	•	0	\$13,641
UPMC St Margaret	37	⊙	6.5	0	•	\$18,686
Warren General	8	⊙	5.3	•	•	\$17,235
Washington	12	⊙	7.2	•	•	\$15,073
Western Pennsylvania	13	•	8.6	•	⊙	\$23,610
Westmoreland Regional	33	•	7.8	•	•	\$15,575
Windber	21	•	6.9	•	•	\$13,302
Western Pennsylvania	1,817		6.4			\$15,827
TOTAL: Statewide	5,156		6.4			\$23,568



Not significantly different than expected.

O Significantly lower than expected.

NR Not reported. Had fewer than five cases evaluated.

Septicemia

Outlier Cases

								1
		Mortality	Length	Short Ler	ngth of Stay	Long Len	gth of Stay	Average
Hospital	Cases	Rating	of Stay	%	Rating	%	Rating	Charge
Aliquippa Community	33	0	6.8	3.6	<u> </u>	0.0	•	\$12,564
Allegheny General	81	0	7.7	10.7	0	10.7	•	\$35,168
Alle-Kiski	249	<u> </u>	6.2	5.2	<u> </u>	1.4	0	\$13,981
Altoona	104	O	6.0	2.6	O	0.0	0	\$13,550
Armstrong County Memorial	108	0	6.7	5.4	O	2.2	•	\$9,475
Bon Secours Holy Family	59	0	8.7	0.0	O	7.1	•	\$13,030
Bradford Regional	42	O	6.8	5.1	O	0.0	•	\$11,852
Brookville	20	O	6.4	5.6	O	0.0	•	\$7,979
Brownsville General	22	•	6.6	0.0	•	0.0	•	\$9,761
Butler Memorial	159	•	5.7	5.1	•	0.7	0	\$11,055
Canonsburg General	91	⊙	6.8	7.7	•	1.5	•	\$14,934
Charles Cole Memorial	70	⊙	6.3	1.8	⊙	1.8	⊙	\$7,869
Clarion	36	O	5.4	10.0	\odot	0.0	⊙	\$9,614
Clearfield	160	0	6.1	3.4	⊙	0.7	0	\$10,292
Conemaugh Valley Memorial	239	0	6.9	5.0	•	5.9	•	\$17,175
Corry Memorial	35	<u> </u>	5.0	3.4	<u></u>	0.0	•	\$9,713
DuBois Regional	90	O	5.4	11.0	•	0.0	0	\$13,683
Elk Regional	73	O	5.2	13.4	•	0.0	⊙	\$9,003
Ellwood City	40	0	6.2	0.0	⊙	0.0	•	\$8,258
Forbes Regional	171	0	7.2	4.4	⊙	4.4	•	\$17,301
Frick	111	0	6.5	4.4	⊙	0.0	0	\$10,737
Greene County Memorial	40	0	4.9	5.9	<u></u>	0.0	•	\$7,025
Hamot	96	0	5.9	16.9	•	0.0	•	\$22,948
Highlands	54	0	6.2	2.1	⊙	4.3	•	\$7,060
Indiana Regional	128	0	5.1	7.0	⊙	0.9	0	\$10,484
Jameson Memorial	136	<u> </u>	7.3	6.0	<u></u>	3.4	<u></u>	\$12,632
Jefferson Regional	177	⊙	7.5	7.6	⊙	2.8	⊙	\$12,670
Kane Community	12	⊙	8.4	0.0	⊙	0.0	⊙	\$14,401
Latrobe Area	214	<u> </u>	6.9	4.4	<u></u>	4.9	<u></u>	\$15,831
Magee-Womens	9	⊙	6.0	16.7	⊙	0.0	<u></u>	\$22,614
Meadville	103	•	6.5	2.3	·	1.1	·	\$10,095
Medical Center Beaver	135	•	7.0	1.9	·	1.9	·	\$15,872
Mercy Jeannette	154	<u> </u>	6.9	2.3	·	3.9	·	\$12,152
Mercy Pittsburgh	92	<u> </u>	7.5	7.8	·	7.8	·	\$28,604
Meyersdale Community	15	<u></u>	4.8	0.0	·	0.0	·	\$7,133
				1				

- Significantly higher than expected.
- Not significantly different than expected.
- O Significantly lower than expected.
- NR Not reported. Had fewer than five cases evaluated.

Septicemia

Outlier Cases

					outiic	i cases		
		Mantalita	1	Short Ler	ngth of Stay	Long Len	gth of Stay	Лионама
Hospital	Cases	Mortality Rating	Length of Stay	%	Rating	%	Rating	Average Charge
Millcreek Community	13	<u> </u>	8.0	0.0	<u></u>	11.1	·	\$14,201
Miners	52	⊙	5.2	2.3	⊙	0.0	⊙	\$10,859
Monongahela Valley	111	•	6.8	2.0	⊙	3.0	⊙	\$15,466
Monsour	13	⊙	9.6	0.0	⊙	12.5	•	\$17,861
Nason	6	0	NR	NR	NR	NR	NR	\$10,536
Ohio Valley General	21	0	4.9	11.1	<u></u>	0.0	•	\$12,188
Punxsutawney Area	24	0	7.5	0.0	<u></u>	11.1	•	\$9,407
Saint Vincent Health	73	⊙	6.9	5.5	⊙	1.8	•	\$26,048
Sewickley Valley	52	⊙	5.9	4.4	⊙	0.0	•	\$16,583
Sharon Regional	135	0	7.8	2.5	<u></u>	8.5	•	\$14,859
Somerset Center Health	83	0	8.0	1.6	O	6.3	•	\$12,603
St Clair Memorial	163	0	6.8	7.8	O	2.3	•	\$16,280
Suburban General/Pgh	36	0	6.9	2.8	O	2.8	•	\$18,003
Titusville Area	10	0	6.8	11.1	<u></u>	0.0	•	\$7,497
Tyrone	8	0	8.3	0.0	<u></u>	0.0	•	\$10,236
Uniontown	91	0	7.6	1.5	O	3.1	•	\$12,377
United Community	31	•	7.3	0.0	O	3.7	⊙	\$12,207
UPMC Bedford	11	0	4.4	11.1	O	0.0	•	\$5,002
UPMC Braddock	78	•	6.6	9.5	O	1.6	⊙	\$16,144
UPMC Horizon	130	•	5.8	6.3	O	0.0	0	\$11,595
UPMC Lee Regional	82	O	6.1	8.0	O	0.0	0	\$15,310
UPMC McKeesport	198	•	6.9	4.2	⊙	0.6	0	\$18,253
UPMC Northwest	132	•	6.0	0.0	0	0.9	0	\$8,460
UPMC Passavant	156	0	7.3	7.1	⊙	4.3	⊙	\$25,253
UPMC Passavant Cranberry	6	•	6.2	0.0	O	0.0	⊙	\$16,001
UPMC Presby Shadyside	553	•	7.4	4.9	O	5.2	⊙	\$37,483
UPMC South Side	68	•	6.9	4.8	O	1.6	⊙	\$17,382
UPMC St Margaret	170	0	7.0	4.9	<u></u>	4.2	•	\$24,189
Warren General	42	0	6.5	5.1	O	0.0	•	\$12,707
Washington	94	0	6.9	1.3	O	2.6	•	\$16,584
Western Pennsylvania	164	•	7.0	4.0	⊙	4.8	⊙	\$28,510
Westmoreland Regional	178	⊙	7.5	1.4	•	4.3	•	\$15,898
Windber	31	•	5.2	6.9	•	0.0	•	\$13,901
Western Pennsylvania	6,377		6.7	4.9		2.9		\$16,711
TOTAL: Statewide	16,114		7.2	5.0		5.0		\$26,433

- Significantly higher than expected.
- Not significantly different than expected.
- O Significantly lower than expected.
- NR Not reported. Had fewer than five cases evaluated.

Stomach and Intestinal Bleeding

Readmission Rating

				Keaam	ission Rating	
Hospital	Cases	Mortality Rating	Length of Stay	For Any Reason	For Complication or Infection	Average Charge
Aliquippa Community	46	O	5.1	0	0	\$10,829
Allegheny General	191	⊙	4.4	0	⊙	\$19,910
Alle-Kiski	230	⊙	3.7	•	0	\$11,501
Altoona	243	O	4.0	0	0	\$10,443
Armstrong County Memorial	100	•	4.3	0	0	\$8,537
Bon Secours Holy Family	91	•	4.2	0	•	\$9,188
Bradford Regional	44	O	4.7	•	0	\$9,346
Brookville	44	0	3.9	0	0	\$6,472
Brownsville General	39	0	4.1	•	0	\$8,759
Butler Memorial	174	O	4.1	•	0	\$8,543
Canonsburg General	97	•	4.1	•	0	\$11,016
Charles Cole Memorial	24	0	5.1	0	0	\$9,041
Clarion	47	0	3.1	•	0	\$5,393
Clearfield	56	O	4.6	•	0	\$10,337
Conemaugh Valley Memorial	213	O	4.0	0	0	\$11,812
Corry Memorial	32	O	3.9	0	0	\$8,319
DuBois Regional	97	O	3.3	•	0	\$12,534
Elk Regional	65	O	3.6	•	0	\$7,271
Ellwood City	55	0	3.5	•	•	\$7,141
Forbes Regional	235	O	4.4	•	0	\$11,870
Frick	61	O	4.3	•	0	\$9,496
Greene County Memorial	60	0	3.6	0	0	\$7,227
Hamot	200	0	3.9	0	0	\$15,387
Highlands	39	O	4.1	•	0	\$7,106
Indiana Regional	192	O	4.0	•	•	\$11,018
Jameson Memorial	218	0	4.5	0	0	\$9,928
Jefferson Regional	283	O	4.5	0	0	\$9,034
Kane Community	26	O	3.9	•	•	\$7,146
Latrobe Area	157	0	4.3	•	•	\$11,089
Magee-Womens	3	NR	NR	NR	NR	NR
Meadville	120	•	4.5	•	•	\$7,138
Medical Center Beaver	202	⊙	4.3	•	0	\$10,435
Mercy Jeannette	121	⊙	4.1	•	0	\$8,763
Mercy Pittsburgh	188	•	4.6	•	0	\$17,167
Meyersdale Community	9	•	5.0	•	0	\$8,111

- Significantly higher than expected.
- Not significantly different than expected.
- O Significantly lower than expected.
- NR Not reported. Had fewer than five cases evaluated.

Stomach and Intestinal Bleeding

Readmission Rating

				reauiii	ission kating	
Hospital	Cases	Mortality Rating	Length of Stay	For Any Reason	For Complication or Infection	Average Charge
Millcreek Community	37	⊙	4.1	•	•	\$9,861
Miners	39	O	3.6	•	O	\$9,364
Monongahela Valley	181	O	5.1	•	O	\$12,209
Monsour	13	O	4.4	•	0	\$15,628
Nason	25	⊙	4.4	•	0	\$6,870
Ohio Valley General	62	0	4.3	•	O	\$8,628
Punxsutawney Area	22	O	3.7	•	⊙	\$6,315
Saint Vincent Health	203	⊙	4.1	•	0	\$20,120
Sewickley Valley	135	O	3.7	0	O	\$10,665
Sharon Regional	120	O	4.5	•	O	\$12,548
Somerset Center Health	64	0	4.3	•	O	\$9,676
St Clair Memorial	241	•	4.0	•	0	\$11,482
Suburban General/Pgh	71	0	4.4	•	O	\$11,369
Titusville Area	54	⊙	3.6	•	O	\$6,450
Tyrone	6	⊙	7.1	•	0	\$9,650
Uniontown	185	O	4.7	0	⊙	\$8,721
United Community	56	0	3.5	•	O	\$7,861
UPMC Bedford	38	0	2.6	•	⊙	\$7,147
UPMC Braddock	96	⊙	4.2	•	0	\$10,278
UPMC Horizon	147	O	4.2	0	⊙	\$9,747
UPMC Lee Regional	92	O	4.2	•	⊙	\$11,065
UPMC McKeesport	172	O	4.3	•	0	\$12,124
UPMC Northwest	114	O	4.0	•	⊙	\$6,786
UPMC Passavant	261	0	4.4	•	O	\$15,102
UPMC Passavant Cranberry	15	⊙	3.3	•	0	\$11,170
UPMC Presby Shadyside	597	O	4.5	•	O	\$24,668
UPMC South Side	113	O	5.2	0	O	\$12,254
UPMC St Margaret	248	O	3.9	•	O	\$12,500
Warren General	49	O	4.5	•	0	\$9,767
Washington	244	•	4.3	•	O	\$12,005
Western Pennsylvania	216	⊙	4.3	•	⊙	\$18,020
Westmoreland Regional	186	•	4.1	•	•	\$10,053
Windber	59	•	3.3	•	•	\$7,293
Western Pennsylvania	8,167		4.2			\$12,152
	0,107		4.2			712,132

Significantly higher than expected.

NR Not reported. Had fewer than five cases evaluated.

[•] Not significantly different than expected.

O Significantly lower than expected.

Stroke - Hemorrhagic

					Outlie	Readm				
		Mortality	Longth	Short Len	gth of Stay	Long Len	gth of Stay	For	For	Avorage
Hospital	Cases	Rating	Length of Stay	%	Rating	%	Rating	Any Reason	Complication or Infection	Average Charge
Aliquippa Community	3	NR	NR	NR	NR	NR	NR	NR	NR	NR
Allegheny General	177	•	7.4	0.8	0	5.0	⊙	0	•	\$28,116
Alle-Kiski	17	•	6.2	27.3	•	18.2	⊙	0	•	\$12,231
Altoona	45	O	6.6	3.3	⊙	6.7	⊙	⊙	•	\$12,994
Armstrong County Memorial	7	•	NR	NR	NR	NR	NR	NR	NR	\$4,523
Bon Secours Holy Family	9	•	5.3	0.0	⊙	0.0	⊙	0	•	\$10,064
Bradford Regional	1	NR	NR	NR	NR	NR	NR	NR	NR	NR
Brookville	6	0	7.6	0.0	•	20.0	•	0	O	\$8,026
Brownsville General	0	NR	NR	NR	NR	NR	NR	NR	NR	NR
Butler Memorial	15	•	5.0	0.0	⊙	0.0	⊙	•	•	\$8,480
Canonsburg General	6	•	NR	NR	NR	NR	NR	NR	NR	\$10,106
Charles Cole Memorial	6	0	NR	NR	NR	NR	NR	NR	NR	\$5,337
Clarion	6	•	NR	NR	NR	NR	NR	NR	NR	\$3,026
Clearfield	1	NR	NR	NR	NR	NR	NR	NR	NR	NR
Conemaugh Valley Memorial	30	0	6.6	0.0	•	0.0	•	0	O	\$14,837
Corry Memorial	3	NR	NR	NR	NR	NR	NR	NR	NR	NR
DuBois Regional	4	NR	NR	NR	NR	NR	NR	NR	NR	NR
Elk Regional	1	NR	NR	NR	NR	NR	NR	NR	NR	NR
Ellwood City	0	NR	NR	NR	NR	NR	NR	NR	NR	NR
Forbes Regional	29	•	4.9	4.3	⊙	0.0	⊙	0	•	\$10,391
Frick	6	•	NR	NR	NR	NR	NR	NR	NR	\$13,256
Greene County Memorial	1	NR	NR	NR	NR	NR	NR	NR	NR	NR
Hamot	38	•	5.5	6.9	⊙	0.0	⊙	⊙	•	\$24,331
Highlands	2	NR	NR	NR	NR	NR	NR	NR	NR	NR
Indiana Regional	11	•	4.7	16.7	•	0.0	•	•	•	\$7,832
Jameson Memorial	17	•	6.7	0.0	\odot	0.0	⊙	⊙	•	\$8,250
Jefferson Regional	25	•	6.8	0.0	\odot	10.5	⊙	⊙	O	\$8,675
Kane Community	1	NR	NR	NR	NR	NR	NR	NR	NR	NR
Latrobe Area	15	O	4.1	0.0	⊙	0.0	⊙	⊙	•	\$6,654
Magee-Womens	0	NR	NR	NR	NR	NR	NR	NR	NR	NR
Meadville	12	•	5.8	14.3	\odot	0.0	⊙	⊙	O	\$7,584
Medical Center Beaver	18	•	5.2	0.0	•	0.0	•	•	•	\$7,262
Mercy Jeannette	11	•	6.5	0.0	•	0.0	⊙	⊙	•	\$9,521
Mercy Pittsburgh	77	•	6.7	5.9	•	5.9	•	•	•	\$26,551
Meyersdale Community	0	NR	NR	NR	NR	NR	NR	NR	NR	NR

- Significantly higher than expected.
- Not significantly different than expected.
- O Significantly lower than expected.
- NR Not reported. Had fewer than five cases evaluated.

Stroke - Hemorrhagic

					Outlie	r Cases		Readmi	ission Rating	
		Mortality	Length	Short Len	gth of Stay	Long Len	gth of Stay	For Any	For Complication	Average
Hospital	Cases	Rating	of Stay	%	Rating	%	Rating	Reason	or Infection	Charge
Millcreek Community	0	NR	NR	NR	NR	NR	NR	NR	NR	NR
Miners	2	NR	NR	NR	NR	NR	NR	NR	NR	NR
Monongahela Valley	14	⊙	6.1	0.0	•	0.0	⊙	•	⊙	\$12,660
Monsour	1	NR	NR	NR	NR	NR	NR	NR	NR	NR
Nason	2	NR	NR	NR	NR	NR	NR	NR	NR	NR
Ohio Valley General	3	NR	NR	NR	NR	NR	NR	NR	NR	NR
Punxsutawney Area	0	NR	NR	NR	NR	NR	NR	NR	NR	NR
Saint Vincent Health	37	⊙	5.4	4.3	0	0.0	•	0	O	\$28,243
Sewickley Valley	11	⊙	5.5	0.0	•	0.0	•	⊙	O	\$6,990
Sharon Regional	8	⊙	NR	NR	NR	NR	NR	NR	NR	\$5,782
Somerset Center Health	8	O	NR	NR	NR	NR	NR	NR	NR	\$8,640
St Clair Memorial	17	⊙	5.8	0.0	•	0.0	•	⊙	O	\$8,422
Suburban General/Pgh	7	⊙	9.0	0.0	•	0.0	•	⊙	O	\$17,189
Titusville Area	4	NR	NR	NR	NR	NR	NR	NR	NR	NR
Tyrone	2	NR	NR	NR	NR	NR	NR	NR	NR	NR
Uniontown	9	⊙	NR	NR	NR	NR	NR	NR	NR	\$4,742
United Community	3	NR	NR	NR	NR	NR	NR	NR	NR	NR
UPMC Bedford	4	NR	NR	NR	NR	NR	NR	NR	NR	NR
UPMC Braddock	13	⊙	7.0	0.0	•	0.0	•	⊙	O	\$12,991
UPMC Horizon	7	O	NR	NR	NR	NR	NR	NR	NR	\$6,511
UPMC Lee Regional	21	•	5.4	20.0		6.7	•	0	0	\$10,616
UPMC McKeesport	19	⊙	4.8	7.1	0	7.1	•	0	O	\$11,278
UPMC Northwest	10	⊙	5.7	0.0	•	0.0	•	0	O	\$6,023
UPMC Passavant	22	•	4.3	6.3	•	0.0	•	•	•	\$10,946
UPMC Passavant Cranberry	0	NR	NR	NR	NR	NR	NR	NR	NR	NR
UPMC Presby Shadyside	278	•	6.1	3.0	•	3.0	•	0	0	\$41,361
UPMC South Side	9	•	3.2	12.5	•	0.0	•	0	0	\$8,743
UPMC St Margaret	30	0	4.9	9.1	•	0.0	•	0	0	\$14,573
Warren General	2	NR	NR	NR	NR	NR	NR	NR	NR	NR
Washington	11	⊙	3.4	0.0	•	0.0	•	⊙	O	\$7,910
Western Pennsylvania	40	•	7.0	3.7	•	7.4	•	0	•	\$30,953
Westmoreland Regional	25	•	4.7	0.0	•	0.0	•	0	0	\$8,631
Windber	3	NR	NR	NR	NR	NR	NR	NR	NR	NR
Western Pennsylvania	1,222		6.0	3.9		3.2				\$21,952
TOTAL: Statewide	3,786		6.4	5.0		5.0				\$31,893



[•] Not significantly different than expected.

NR Not reported. Had fewer than five cases evaluated.

O Significantly lower than expected.


Stroke - Non-Hemorrhagic

					Outlie	r Cases	Readmission Rating			
		Montalitu	Longeth	Short Len	gth of Stay	Long Len	gth of Stay	For	For	Assaurance
Hospital	Cases	Mortality Rating	Length of Stay	%	Rating	%	Rating	Any Reason	Complication or Infection	Average Charge
Aliquippa Community	28	0	5.5	3.8	•	0.0	•	0	O	\$10,011
Allegheny General	280	•	6.2	2.4	•	10.8	•	•	0	\$26,722
Alle-Kiski	172	O	4.9	8.2	•	3.2	•	•	0	\$15,675
Altoona	129	O	5.3	5.4	•	5.4	•	0	0	\$14,756
Armstrong County Memorial	101	O	4.6	5.5	•	0.0	0	0	0	\$8,319
Bon Secours Holy Family	58	O	5.3	3.6	•	7.3	•	0	0	\$11,464
Bradford Regional	28	O	4.4	7.1	•	0.0	•	•	0	\$8,692
Brookville	46	O	4.3	4.3	•	2.2	•	0	0	\$8,036
Brownsville General	16	O	4.8	7.1	•	0.0	•	0	0	\$9,768
Butler Memorial	184	O	4.9	5.6	•	2.8	•	0	0	\$10,288
Canonsburg General	66	O	5.3	6.7	•	5.0	•	0	O	\$15,073
Charles Cole Memorial	46	⊙	4.1	9.5	<u></u>	0.0	<u></u>	0	O	\$7,578
Clarion	34	⊙	3.1	14.7	•	0.0	•	•	O	\$6,795
Clearfield	48	⊙	4.8	4.3	⊙	2.1	•	•	O	\$11,165
Conemaugh Valley Memorial	180	•	5.1	1.3	0	2.6	<u></u>	•	•	\$14,815
Corry Memorial	19	⊙	4.0	5.9	⊙	0.0	⊙	•	O	\$10,158
DuBois Regional	78	⊙	3.7	6.6	⊙	1.3	•	•	O	\$10,041
Elk Regional	39	O	3.9	9.1	•	0.0	•	0	0	\$9,385
Ellwood City	30	0	4.9	7.1	•	0.0	•	0	O	\$7,225
Forbes Regional	152	O	4.4	7.6	•	0.7	0	0	0	\$13,128
Frick	85	O	4.8	3.8	•	2.5	•	•	0	\$10,869
Greene County Memorial	26	0	3.9	4.0	•	4.0	•	0	O	\$6,517
Hamot	232	0	4.7	4.6	•	1.8	0	0	O	\$19,702
Highlands	29	O	4.0	10.7	•	0.0	•	•	0	\$6,580
Indiana Regional	112	O	4.5	5.7	•	0.9	0	0	0	\$11,657
Jameson Memorial	123	O	5.5	4.3	•	4.3	•	0	O	\$11,253
Jefferson Regional	210	<u></u>	5.5	4.5	•	5.0	•	•	0	\$10,253
Kane Community	17	O	4.6	5.9	⊙	0.0	⊙	·	•	\$9,816
Latrobe Area	119	0	4.5	5.5	•	2.7	•	0	0	\$10,410
Magee-Womens	1	NR	NR	NR	NR	NR	NR	NR	NR	NR
Meadville	101	•	5.6	6.3	•	6.3	•	0	•	\$10,130
Medical Center Beaver	211	⊙	5.0	5.0	•	2.0	0	•	•	\$10,680
Mercy Jeannette	79	0	4.8	7.1	•	1.4	•	0	O	\$10,868
Mercy Pittsburgh	218	•	6.4	3.0	•	10.1	•	0	⊙	\$23,357
Meyersdale Community	14	0	3.8	14.3	•	0.0	•	0	0	\$6,960

- Significantly higher than expected.
- Not significantly different than expected.
- O Significantly lower than expected.
- NR Not reported. Had fewer than five cases evaluated.

Stroke - Non-Hemorrhagic

					Outlie	r Cases		Readm	ission Rating	
		Mortality	Length	Short Len	gth of Stay	Long Len	gth of Stay	For Any	For Complication	Average
Hospital	Cases	Rating	of Stay	%	Rating	%	Rating	Reason	or Infection	Charge
Millcreek Community	27	O	5.8	0.0	⊙	8.3	⊙	O	•	\$16,899
Miners	10	O	4.0	22.2	⊙	0.0	⊙	O	O	\$11,305
Monongahela Valley	147	<u></u>	5.8	3.0	⊙	4.4	⊙	O	<u></u>	\$15,064
Monsour	6	⊙	6.7	0.0	⊙	0.0	⊙	⊙	•	\$20,909
Nason	38	⊙	5.2	0.0	⊙	2.9	⊙	⊙	O	\$9,149
Ohio Valley General	70	O	4.1	2.9	⊙	1.5	⊙	⊙	•	\$12,375
Punxsutawney Area	20	O	5.8	0.0	⊙	5.3	⊙	⊙	•	\$7,522
Saint Vincent Health	189	O	4.8	2.7	⊙	0.5	0	⊙	•	\$26,845
Sewickley Valley	112	O	4.3	4.5	⊙	0.0	0	O	O	\$11,671
Sharon Regional	114	<u></u>	5.2	3.6	⊙	3.6	⊙	O	O	\$14,268
Somerset Center Health	61	O	4.5	12.7	•	5.5	⊙	⊙	•	\$12,287
St Clair Memorial	238	O	4.9	5.3	⊙	1.8	0	⊙	•	\$12,316
Suburban General/Pgh	57	O	5.1	3.6	•	5.4	⊙	O	0	\$15,136
Titusville Area	26	<u></u>	5.0	4.0	•	0.0	•	O	0	\$9,879
Tyrone	17	<u></u>	5.3	0.0	•	6.7	•	O	0	\$12,065
Uniontown	141	•	4.9	1.5	•	3.0	•	O	0	\$8,859
United Community	38	<u></u>	4.4	0.0	•	0.0	⊙	O	0	\$12,022
UPMC Bedford	55	<u></u>	3.5	14.0	•	0.0	⊙	O	0	\$6,458
UPMC Braddock	62	<u></u>	5.3	3.6	•	7.1	•	O	0	\$14,519
UPMC Horizon	107	O	4.3	5.8	•	1.0	0	0	0	\$12,046
UPMC Lee Regional	93	O	6.0	4.5	⊙	12.5		⊙	•	\$14,163
UPMC McKeesport	124	O	4.3	11.0	•	1.7	⊙	⊙	•	\$13,426
UPMC Northwest	116	⊙	4.7	1.8	⊙	3.5	⊙	⊙	O	\$9,600
UPMC Passavant	212	⊙	4.8	6.3	⊙	0.5	0	⊙	⊙	\$17,400
UPMC Passavant Cranberry	9	⊙	4.0	0.0	⊙	0.0	⊙	⊙	•	\$12,034
UPMC Presby Shadyside	635	⊙	4.7	6.6	⊙	4.7	⊙		•	\$31,605
UPMC South Side	63	O	4.8	1.7	⊙	0.0	⊙	⊙	O	\$14,235
UPMC St Margaret	211	O	4.6	7.8	⊙	1.9	0	⊙	•	\$16,371
Warren General	42	O	5.4	5.1	⊙	7.7	⊙	⊙	•	\$12,939
Washington	165	O	4.2	6.9	⊙	1.3	0	⊙	•	\$13,334
Western Pennsylvania	163	O	5.2	5.7	⊙	3.2	•	⊙	•	\$25,905
Westmoreland Regional	189	O	5.1	3.3	•	3.3	•	⊙	•	\$12,624
Windber	43	O	4.2	2.5	⊙	0.0	•	⊙	•	\$9,478
Western Pennsylvania	6,912		4.9	5.2		3.3				\$15,596
TOTAL: Statewide	20,112		5.3	5.0		5.0				\$25,132



[•] Not significantly different than expected.

NR Not reported. Had fewer than five cases evaluated.

O Significantly lower than expected.

Abdominal Aortic Aneurysm Repair

The facilities listed below are those that performed Abdominal Aortic Aneurysm Repair during the report period.

-			-	
ROD	dmi	CCIAI	מא מ	tina
nea	ullii	33IUI	II I\a	unu

Hospital	Cases	Mortality Rating	Length of Stay	For Any Reason	For Complication or Infection	Average Charge
Allegheny General	24	O	8.7	•	0	\$59,461
Alle-Kiski	6	0	8.5	•	•	\$56,511
Altoona	6	⊙	7.4	•	•	\$33,763
Bon Secours Holy Family	4	NR	NR	NR	NR	NR
Brookville	1	NR	NR	NR	NR	NR
Butler Memorial	6	0	7.3	•	•	\$26,732
Conemaugh Valley Memorial	12	0	7.0	•	•	\$59,553
DuBois Regional	4	NR	NR	NR	NR	NR
Forbes Regional	8	O	9.3	•	0	\$50,626
Frick	3	NR	NR	NR	NR	NR
Hamot	36	O	7.7	0	0	\$49,980
Highlands	1	NR	NR	NR	NR	NR
Jameson Memorial	2	NR	NR	NR	NR	NR
Jefferson Regional	23	O	8.7	•	0	\$31,616
Latrobe Area	3	NR	NR	NR	NR	NR
Medical Center Beaver	22	0	7.1	•	O	\$32,997
Mercy Jeannette	2	NR	NR	NR	NR	NR
Mercy Pittsburgh	19	0	10.7	0	O	\$60,988
Millcreek Community	1	NR	NR	NR	NR	NR
Monongahela Valley	4	NR	NR	NR	NR	NR

- Significantly higher than expected.
- Not significantly different than expected.
- O Significantly lower than expected.
- IR Not reported. Had fewer than five cases evaluated.

Abdominal Aortic Aneurysm Repair

Readmission Rating

				Keadmission Kating			
Hospital	Cases	Mortality Rating	Length of Stay	For Any Reason	For Complication or Infection	Average Charge	
Ohio Valley General	6	\odot	8.9	0	•	\$46,057	
Saint Vincent Health	31	\odot	4.1	·	•	\$75,631	
Sewickley Valley	12	⊙	6.6	•	•	\$26,119	
Sharon Regional	1	NR	NR	NR	NR	NR	
St Clair Memorial	11	⊙	8.2	•	•	\$35,357	
Uniontown	2	NR	NR	NR	NR	NR	
United Community	1	NR	NR	NR	NR	NR	
UPMC Braddock	1	NR	NR	NR	NR	NR	
UPMC Horizon	3	NR	NR	NR	NR	NR	
UPMC Lee Regional	2	NR	NR	NR	NR	NR	
UPMC McKeesport	3	NR	NR	NR	NR	NR	
UPMC Passavant	3	NR	NR	NR	NR	NR	
UPMC Presby Shadyside	80	⊙	7.3	•	•	\$76,686	
UPMC South Side	1	NR	NR	NR	NR	NR	
UPMC St Margaret	5	\odot	6.3	•	•	\$37,394	
Washington	10	\odot	7.1	•	•	\$33,256	
Western Pennsylvania	9	⊙	5.5	•	•	\$53,148	
Westmoreland Regional	15	⊙	6.2	•	•	\$25,822	
Western Pennsylvania	383		7.4			\$51,509	
TOTAL: Statewide	995		8.1			\$68,909	



[•] Not significantly different than expected.

NR Not reported. Had fewer than five cases evaluated.

O Significantly lower than expected.

PROCEDURES

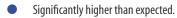
Colorectal Procedures

Hospital	Cases	Mortality Rating	Length of Stay	Average Charge
Aliquippa Community	19	⊙	11.2	\$32,723
Allegheny General	377	⊙	9.0	\$34,195
Alle-Kiski	67	\odot	9.5	\$38,812
Altoona	121	\odot	10.0	\$30,408
Armstrong County Memorial	61	⊙	9.8	\$26,221
Bon Secours Holy Family	48	\odot	9.5	\$28,227
Bradford Regional	33	O	8.5	\$22,354
Brookville	22	O	6.8	\$13,364
Brownsville General	11	\odot	7.1	\$19,613
Butler Memorial	104	O	8.2	\$22,656
Canonsburg General	32	O	9.9	\$29,788
Charles Cole Memorial	18	⊙	7.3	\$15,385
Clarion	32	<u></u>	8.0	\$20,523
Clearfield	48	<u></u>	7.9	\$19,081
Conemaugh Valley Memorial	124	O	7.5	\$27,967
Corry Memorial	1	NR	NR	NR
DuBois Regional	88	<u></u>	5.4	\$23,403
Elk Regional	19	·	7.0	\$18,925
Ellwood City	17	O	7.3	\$18,532
Forbes Regional	117	<u></u>	9.5	\$28,998
Frick	32	<u></u>	8.5	\$20,272
Greene County Memorial	26	·	5.2	\$14,235
Hamot	153	⊙	8.1	\$43,927
Highlands	23	<u></u>	10.7	\$18,637
Indiana Regional	75	O	8.8	\$28,959
Jameson Memorial	107	•	9.0	\$29,498
Jefferson Regional	198	<u></u>	9.7	\$24,522
Kane Community	13	<u></u>	7.4	\$21,959
Latrobe Area	120	O	7.4	\$26,439
Magee-Womens	24	⊙	7.7	\$37,422
Meadville	67	<u></u>	9.1	\$21,099
Medical Center Beaver	148	O	9.8	\$29,304
Mercy Jeannette	35	<u></u>	9.8	\$27,182
Mercy Pittsburgh	113	•	9.3	\$43,219
Meyersdale Community	2	NR	NR	NR

- Significantly higher than expected.
- Not significantly different than expected.
- O Significantly lower than expected.
- IR Not reported. Had fewer than five cases evaluated.

Colorectal Procedures

Millcreek Community Miners	19 25 80 4	• • •	10.0 7.6	\$34,775 \$20,907
	80		7.6	\$20,907
Manangahala Vallau	4	\odot		720,701
Monongahela Valley			10.5	\$28,522
Monsour	2.0	NR	NR	NR
Nason	26	⊙	9.1	\$18,787
Ohio Valley General	34	\odot	7.8	\$24,808
Punxsutawney Area	21	\odot	7.3	\$19,419
Saint Vincent Health	143	O	8.8	\$67,617
Sewickley Valley	99	O	7.7	\$31,316
Sharon Regional	43	•	9.0	\$34,528
Somerset Center Health	42	⊙	10.7	\$27,961
St Clair Memorial	196	⊙	8.8	\$31,905
Suburban General/Pgh	31	⊙	8.0	\$25,193
Titusville Area	13	⊙	9.4	\$21,000
Tyrone	5	⊙	7.8	\$20,467
Uniontown	118	•	7.6	\$17,748
United Community	14	<u></u>	8.9	\$21,292
UPMC Bedford	41	⊙	5.7	\$17,783
UPMC Braddock	50	O	9.0	\$32,647
UPMC Horizon	84	⊙	8.2	\$27,516
UPMC Lee Regional	60	⊙	7.6	\$31,019
UPMC McKeesport	63	⊙	9.4	\$30,027
UPMC Northwest	52	•	7.7	\$17,592
UPMC Passavant	164	•	9.6	\$42,394
UPMC Passavant Cranberry	3	NR	NR	NR
UPMC Presby Shadyside	565	•	9.0	\$72,915
UPMC South Side	53	•	9.1	\$31,025
UPMC St Margaret	159	•	9.0	\$44,950
Warren General	30	•	9.2	\$26,748
Washington	105	•	10.2	\$30,744
Western Pennsylvania	168	•	9.0	\$52,776
Westmoreland Regional	122	•	9.6	\$23,640
Windber	35	⊙	6.5	\$19,877
Western Pennsylvania	5,162		8.8	\$35,442
TOTAL: Statewide	15,466		9.0	\$49,883



[•] Not significantly different than expected.

NR Not reported. Had fewer than five cases evaluated.

O Significantly lower than expected.

Gallbladder Removal - Laparoscopic

Readmission Rating

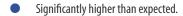
				Keadm	Readmission Rating			
Hospital	Cases	Mortality Rating	Length of Stay	For Any Reason	For Complication or Infection	Average Charge		
Aliquippa Community	13	⊙	5.9	0	0	\$25,797		
Allegheny General	102	<u> </u>	4.2	0	⊙	\$22,944		
Alle-Kiski	116	•	3.9	•	0	\$20,414		
Altoona	137	⊙	3.7	•	0	\$17,248		
Armstrong County Memorial	49	•	3.4	0	0	\$11,668		
Bon Secours Holy Family	36	⊙	4.8	•	•	\$14,860		
Bradford Regional	14	⊙	4.6	•	•	\$12,609		
Brookville	28	⊙	2.7	•	•	\$9,752		
Brownsville General	17	⊙	3.4	•	0	\$10,846		
Butler Memorial	133	⊙	3.5	•	0	\$14,731		
Canonsburg General	103	⊙	3.8	•	•	\$18,646		
Charles Cole Memorial	29	•	3.7	0	0	\$10,139		
Clarion	33	•	2.2	•	•	\$9,893		
Clearfield	50	⊙	3.0	•	•	\$12,416		
Conemaugh Valley Memorial	88	⊙	3.4	•	•	\$18,736		
Corry Memorial	6	•	3.8	0	0	\$12,625		
DuBois Regional	30	⊙	2.9	•	•	\$18,841		
Elk Regional	23	⊙	2.5	•	•	\$11,534		
Ellwood City	23	⊙	3.5	•	•	\$9,281		
Forbes Regional	118	⊙	3.6	•	•	\$18,496		
Frick	51	⊙	4.1	•	•	\$14,209		
Greene County Memorial	15	⊙	2.4	•	•	\$10,038		
Hamot	51	⊙	3.3	•	•	\$27,049		
Highlands	39	⊙	3.6	•	•	\$7,636		
Indiana Regional	73	⊙	3.5	•	•	\$18,946		
Jameson Memorial	115	⊙	3.7	•	•	\$15,267		
Jefferson Regional	212	⊙	4.2	•	•	\$13,175		
Kane Community	4	NR	NR	NR	NR	NR		
Latrobe Area	102	⊙	3.6	•	•	\$15,669		
Magee-Womens	10	⊙	5.3	•	•	\$29,810		
Meadville	65	⊙	4.0	•	•	\$10,917		
Medical Center Beaver	170	⊙	4.1	•	•	\$16,795		
Mercy Jeannette	51	⊙	3.3	•	•	\$13,649		
Mercy Pittsburgh	86	⊙	4.2	•	•	\$25,078		
Meyersdale Community	1	NR	NR	NR	NR	NR		

- Significantly higher than expected.
- Not significantly different than expected.
- O Significantly lower than expected.
- NR Not reported. Had fewer than five cases evaluated.

Gallbladder Removal - Laparoscopic

Readmission Rating

Hospital Cases Mortality Rating Length of Stay For Reason Portifection or Unifection or Unifection Policy or Unifer Policy Or Unifection Policy or Unifer Policy Or Unif					Readm		
Miners 8 ○ 3.7 ○ ○ 512,826 Monongahela Valley 97 ○ 4.4 ○ ○ \$16,505 Monsour 1 NR NR NR NR NR Nason 25 ○ 3.1 ○ ○ \$10,995 Ohio Valley General 29 ○ 3.4 ○ ○ \$17,545 Punxsutawney Area 16 ○ 4.2 ○ ○ \$11,820 Saint Vincent Health 121 ○ 3.6 ○ ○ \$38,939 Sewickley Valley 127 ○ 3.5 ○ ○ \$15,005 Sharon Regional 41 ○ 3.4 ○ ○ \$17,799 Somerset Center Health 63 ○ 3.5 ○ ○ \$17,799 Somerset Center Health 63 ○ 3.5 ○ ○ \$17,799 Somerset Center Health 63 ○ 3.6 <t< th=""><th>Hospital</th><th>Cases</th><th></th><th></th><th>Any</th><th>Complication</th><th></th></t<>	Hospital	Cases			Any	Complication	
Monongahela Valley 97 ○ 4.4 ○ ○ \$16,505 Monsour 1 NR	Millcreek Community	11	\odot	3.6	0	⊙	\$15,405
Monsour 1 NR NP Storator NR NR <td>Miners</td> <td>8</td> <td>⊙</td> <td>3.7</td> <td>·</td> <td>O</td> <td>\$12,826</td>	Miners	8	⊙	3.7	·	O	\$12,826
Nason 25 ○ 3.1 ○ ○ \$10,995 Ohio Valley General 29 ○ 3.4 ○ ○ \$17,545 Punxsutawney Area 16 ○ 4.2 ○ ○ \$11,820 Saint Vincent Health 121 ○ 3.6 ○ ○ \$38,939 Sewickley Valley 127 ○ 3.5 ○ ○ \$15,095 Sharon Regional 41 ○ 3.4 ○ ○ \$17,799 Somerset Center Health 63 ○ 3.5 ○ ○ \$17,799 Somerset Center Health 63 ○ 3.5 ○ ○ \$17,799 Somerset Center Health 63 ○ 3.5 ○ ○ \$17,799 Somerset Center Health 63 ○ 3.5 ○ ○ \$17,092 Somerset Center Health 63 ○ ○ \$12,588 ○ ○ \$19,003 ○ ○ \$12,588	Monongahela Valley	97	⊙	4.4	0	O	\$16,505
Ohio Valley General 29 ○ 3.4 ○ ○ 517,545 Punxsutawney Area 16 ○ 4.2 ○ ○ 511,820 Saint Vincent Health 121 ○ 3.6 ○ ○ 538,939 Sewickley Valley 127 ○ 3.5 ○ ○ 515,095 Sharon Regional 41 ○ 3.4 ○ ○ 517,799 Somerset Center Health 63 ○ 3.5 ○ ○ 512,588 St Clair Memorial 201 ○ 3.8 ○ ○ 519,003 Suburban General/Pgh 43 ○ 3.7 ○ ○ 515,335 Titusville Area 25 ○ 3.6 ○ ○ \$9,384 Tyrone 12 ○ 4.1 ○ ○ \$13,262 Uniontown 128 ○ 3.4 ○ ○ \$10,115 United Community 31 ○ 2.5	Monsour	1	NR	NR	NR	NR	NR
Punssutawney Area 16 ○ 4.2 ○ ○ \$11,820 Saint Vincent Health 121 ○ 3.6 ○ ○ \$38,939 Sewickley Valley 127 ○ 3.5 ○ ○ \$15,095 Sharon Regional 41 ○ 3.4 ○ ○ \$17,799 Somerset Center Health 63 ○ 3.5 ○ ○ \$12,588 St Clair Memorial 201 ○ 3.8 ○ ○ \$19,003 Suburban General/Pgh 43 ○ 3.7 ○ ○ \$15,335 Titusville Area 25 ○ 3.6 ○ ○ \$9,384 Tyrone 12 ○ 4.1 ○ ○ \$15,335 Titusville Area 25 ○ 3.6 ○ ○ \$9,384 Tyrone 12 ○ 4.1 ○ ○ \$13,262 Uniontown 128 ○ 3.4 ○ <td>Nason</td> <td>25</td> <td>⊙</td> <td>3.1</td> <td>•</td> <td>⊙</td> <td>\$10,995</td>	Nason	25	⊙	3.1	•	⊙	\$10,995
Saint Vincent Health 121 ⊙ 3.6 ⊙ ⊙ \$38,939 Sewickley Valley 127 ⊙ 3.5 ⊙ ⊙ \$15,095 Sharon Regional 41 ⊙ 3.4 ⊙ ⊙ \$17,799 Somerset Center Health 63 ⊙ 3.5 ⊙ ⊙ \$12,588 St Clair Memorial 201 ⊙ 3.8 ⊙ ⊙ \$19,003 Suburban General/Pgh 43 ⊙ 3.7 ⊙ ⊙ \$15,335 Titusville Area 25 ⊙ 3.6 ⊙ ⊙ \$9,384 Tyrone 12 ⊙ 4.1 ⊙ ⊙ \$13,262 Uniontown 128 ⊙ 3.4 ⊙ ⊙ \$13,262 Uniontown 128 ⊙ 3.4 ⊙ ⊙ \$10,115 Unided Community 31 ⊙ 2.5 ⊙ ⊙ \$10,115 UPMC Bedford 40 ⊙ 2.3 ⊙ </td <td>Ohio Valley General</td> <td>29</td> <td>⊙</td> <td>3.4</td> <td>0</td> <td>0</td> <td>\$17,545</td>	Ohio Valley General	29	⊙	3.4	0	0	\$17,545
Sewickley Valley 127 ⊙ 3.5 ⊙ ⊙ \$15,095 Sharon Regional 41 ⊙ 3.4 ⊙ ⊙ \$17,799 Somerset Center Health 63 ⊙ 3.5 ⊙ ⊙ \$12,588 St Clair Memorial 201 ⊙ 3.8 ⊙ ⊙ \$19,003 Suburban General/Pgh 43 ⊙ 3.7 ⊙ ⊙ \$15,335 Titusville Area 25 ⊙ 3.6 ⊙ ⊙ \$9,384 Tyrone 12 ⊙ 4.1 ⊙ ⊙ \$13,262 Uniontown 128 ⊙ 3.4 ⊙ ⊙ \$13,262 Uniontown 128 ⊙ 3.4 ⊙ ⊙ \$10,115 Unided Community 31 ⊙ 2.5 ⊙ \$10,115 UPMC Bedford 40 ⊙ 2.3 ⊙ \$8,315 UPMC Bedford 40 ⊙ 2.3 ⊙ \$13,654	Punxsutawney Area	16	⊙	4.2	0	0	\$11,820
Sharon Regional 41 ⊙ 3.4 ⊙ ⊙ \$17,799 Somerset Center Health 63 ⊙ 3.5 ⊙ ⊙ \$12,588 St Clair Memorial 201 ⊙ 3.8 ⊙ ○ \$19,003 Suburban General/Pgh 43 ⊙ 3.7 ⊙ ○ \$15,335 Titusville Area 25 ⊙ 3.6 ⊙ ⊙ \$9,384 Tyrone 12 ⊙ 4.1 ⊙ ⊙ \$13,262 Uniontown 128 ⊙ 3.4 ⊙ ○ \$10,115 United Community 31 ⊙ 2.5 ⊙ ⊙ \$10,115 UPMC Bedford 40 ⊙ 2.3 ⊙ ⊙ \$8,315 UPMC Bedford 40 ⊙ 2.3 ⊙ ⊙ \$8,315 UPMC Bedford 40 ⊙ 2.3 ⊙ ⊙ \$8,315 UPMC Bedford 40 ⊙ 3.4 ⊙ <td< td=""><td>Saint Vincent Health</td><td>121</td><td><u></u></td><td>3.6</td><td>0</td><td>0</td><td>\$38,939</td></td<>	Saint Vincent Health	121	<u></u>	3.6	0	0	\$38,939
Somerset Center Health 63 ⊙ 3.5 ⊙ \$12,588 St Clair Memorial 201 ⊙ 3.8 ⊙ ○ \$19,003 Suburban General/Pgh 43 ⊙ 3.7 ⊙ ○ \$15,335 Titusville Area 25 ⊙ 3.6 ⊙ ⊙ \$9,384 Tyrone 12 ⊙ 4.1 ⊙ ○ \$13,262 Uniontown 128 ⊙ 3.4 ⊙ ○ \$10,115 United Community 31 ⊙ 2.5 ⊙ ⊙ \$10,915 UPMC Bedford 40 ⊙ 2.3 ⊙ ⊙ \$8,315 UPMC Beraddock 42 ⊙ 3.4 ⊙ ⊙ \$13,654 UPMC Horizon 53 ⊙ 3.9 ⊙ ⊙ \$17,082 UPMC Lee Regional 42 ⊙ 3.4 ⊙ ⊙ \$18,081 UPMC McKeesport 60 ⊙ 3.9 ⊙ ⊙	Sewickley Valley	127	⊙	3.5	0	0	\$15,095
St Clair Memorial 201 ⊙ 3.8 ⊙ \$19,003 Suburban General/Pgh 43 ⊙ 3.7 ⊙ \$15,335 Titusville Area 25 ⊙ 3.6 ⊙ \$9,384 Tyrone 12 ⊙ 4.1 ⊙ \$13,262 Uniontown 128 ⊙ 3.4 ⊙ \$10,115 United Community 31 ⊙ 2.5 ⊙ \$10,915 UPMC Bedford 40 ⊙ 2.3 ⊙ \$8,315 UPMC Braddock 42 ⊙ 3.4 ⊙ \$13,654 UPMC Horizon 53 ⊙ 3.9 ⊙ \$17,082 UPMC Horizon 53 ⊙ 3.9 ⊙ \$18,081 UPMC Lee Regional 42 ⊙ 3.4 ⊙ \$18,081 UPMC McKeesport 60 ⊙ 3.9 ⊙ \$21,399 UPMC Northwest 75 ⊙ 2.8 ⊙ \$8,773 UPMC Passava	Sharon Regional	41	O	3.4	0	0	\$17,799
Suburban General/Pgh 43 ⊙ 3.7 ⊙ \$15,335 Titusville Area 25 ⊙ 3.6 ⊙ \$9,384 Tyrone 12 ⊙ 4.1 ⊙ \$13,262 Uniontown 128 ⊙ 3.4 ⊙ \$10,115 United Community 31 ⊙ 2.5 ⊙ \$10,915 UPMC Bedford 40 ⊙ 2.3 ⊙ \$8,315 UPMC Braddock 42 ⊙ 3.4 ⊙ \$13,654 UPMC Horizon 53 ⊙ 3.9 ⊙ \$17,082 UPMC Horizon 53 ⊙ 3.9 ⊙ \$17,082 UPMC Lee Regional 42 ⊙ 3.4 ⊙ \$18,081 UPMC McKeesport 60 ⊙ 3.9 ⊙ \$21,399 UPMC Northwest 75 ⊙ 2.8 ⊙ \$8,773 UPMC Passavant 186 ⊙ 4.0 ⊙ \$23,285 UPMC Passavant	Somerset Center Health	63	⊙	3.5	0	0	\$12,588
Titusville Area 25 ⊙ 3.6 ⊙ ⊙ \$9,384 Tyrone 12 ○ 4.1 ⊙ ⊙ \$13,262 Uniontown 128 ⊙ 3.4 ⊙ ○ \$10,115 United Community 31 ⊙ 2.5 ⊙ ⊙ \$10,915 UPMC Bedford 40 ⊙ 2.3 ⊙ ⊙ \$8,315 UPMC Braddock 42 ⊙ 3.4 ⊙ ⊙ \$13,654 UPMC Horizon 53 ⊙ 3.9 ⊙ ⊙ \$17,082 UPMC Lee Regional 42 ⊙ 3.4 ⊙ ⊙ \$18,081 UPMC McKeesport 60 ⊙ 3.9 ⊙ ⊙ \$21,399 UPMC Northwest 75 ⊙ 2.8 ⊙ ⊙ \$8,773 UPMC Passavant Cranberry 25 ⊙ 3.8 ⊙ ⊙ \$22,040 UPMC Presby Shadyside 201 ⊙ 3.8 ⊙	St Clair Memorial	201	<u> </u>	3.8	0	0	\$19,003
Tyrone 12 ○ 4.1 ○ ○ \$13,262 Uniontown 128 ○ 3.4 ○ ○ \$10,115 United Community 31 ○ 2.5 ○ ○ \$10,915 UPMC Bedford 40 ○ 2.3 ○ ○ \$8,315 UPMC Braddock 42 ○ 3.4 ○ ○ \$13,654 UPMC Horizon 53 ○ 3.9 ○ ○ \$17,082 UPMC Lee Regional 42 ○ 3.4 ○ ○ \$18,081 UPMC McKeesport 60 ○ 3.9 ○ ○ \$21,399 UPMC Northwest 75 ○ 2.8 ○ ○ \$8,773 UPMC Passavant 186 ○ 4.0 ○ ○ \$27,040 UPMC Presby Shadyside 201 ○ 3.8 ○ ○ \$23,285 UPMC St Margaret 141 ○ 3.9 ○ <t< td=""><td>Suburban General/Pgh</td><td>43</td><td><u> </u></td><td>3.7</td><td>0</td><td>0</td><td>\$15,335</td></t<>	Suburban General/Pgh	43	<u> </u>	3.7	0	0	\$15,335
Uniontown 128 ⊙ 3.4 ⊙ \$10,115 United Community 31 ⊙ 2.5 ⊙ \$10,915 UPMC Bedford 40 ⊙ 2.3 ⊙ \$8,315 UPMC Braddock 42 ⊙ 3.4 ⊙ ⊙ \$13,654 UPMC Horizon 53 ⊙ 3.9 ⊙ ○ \$17,082 UPMC Lee Regional 42 ⊙ 3.4 ⊙ ⊙ \$18,081 UPMC McKeesport 60 ⊙ 3.9 ⊙ ○ \$21,399 UPMC Northwest 75 ⊙ 2.8 ⊙ ○ \$8,773 UPMC Passavant Cranberry 25 ⊙ 3.8 ⊙ ○ \$27,040 UPMC Presby Shadyside 201 ⊙ 3.9 ⊙ ○ \$39,425 UPMC St Margaret 17 ⊙ 4.4 ⊙ ⊙ \$24,025 Warren General 12 ⊙ 4.4 ⊙ ○ \$24,025 <td>Titusville Area</td> <td>25</td> <td>⊙</td> <td>3.6</td> <td>0</td> <td>⊙</td> <td>\$9,384</td>	Titusville Area	25	⊙	3.6	0	⊙	\$9,384
United Community 31 ○ 2.5 ○ \$10,915 UPMC Bedford 40 ○ 2.3 ○ ○ \$8,315 UPMC Braddock 42 ○ 3.4 ○ ○ \$13,654 UPMC Horizon 53 ○ 3.9 ○ ○ \$17,082 UPMC Lee Regional 42 ○ 3.4 ○ ○ \$18,081 UPMC McKeesport 60 ○ 3.9 ○ ○ \$21,399 UPMC Northwest 75 ○ 2.8 ○ ○ \$8,773 UPMC Passavant Cranberry 25 ○ 3.8 ○ ○ \$27,040 UPMC Presby Shadyside 201 ○ 3.9 ○ ○ \$39,425 UPMC South Side 17 ○ 4.4 ○ ○ \$39,425 UPMC St Margaret 141 ○ 3.5 ○ ○ \$24,025 Warren General 12 ○ 4.4 ○	Tyrone	12	<u> </u>	4.1	0	0	\$13,262
UPMC Bedford 40 ○ 2.3 ○ ○ \$8,315 UPMC Braddock 42 ○ 3.4 ○ ○ \$13,654 UPMC Horizon 53 ○ 3.9 ○ ○ \$17,082 UPMC Lee Regional 42 ○ 3.4 ○ ○ \$18,081 UPMC McKeesport 60 ○ 3.9 ○ ○ \$21,399 UPMC Northwest 75 ○ 2.8 ○ ○ \$8,773 UPMC Passavant 186 ○ 4.0 ○ ○ \$27,040 UPMC Presby Shadyside 201 ○ 3.8 ○ ○ \$23,285 UPMC Presby Shadyside 201 ○ 3.9 ○ ○ \$39,425 UPMC St Margaret 141 ○ 3.5 ○ ○ \$24,025 Warren General 12 ○ 4.4 ○ ○ \$20,987 Washington 81 ○ 3.5 ○ </td <td>Uniontown</td> <td>128</td> <td><u> </u></td> <td>3.4</td> <td>0</td> <td>0</td> <td>\$10,115</td>	Uniontown	128	<u> </u>	3.4	0	0	\$10,115
UPMC Braddock 42 ⊙ 3.4 ⊙ ≤ 13,654 UPMC Horizon 53 ⊙ 3.9 ⊙ ⊙ ≤17,082 UPMC Lee Regional 42 ⊙ 3.4 ⊙ ⊙ \$18,081 UPMC McKeesport 60 ⊙ 3.9 ⊙ ⊙ \$21,399 UPMC Northwest 75 ⊙ 2.8 ⊙ ⊙ \$8,773 UPMC Passavant 186 ⊙ 4.0 ⊙ ⊙ \$27,040 UPMC Passavant Cranberry 25 ⊙ 3.8 ⊙ ⊙ \$23,285 UPMC Presby Shadyside 201 ⊙ 3.9 ⊙ ⊙ \$39,425 UPMC South Side 17 ⊙ 4.4 ⊙ ⊙ \$19,436 UPMC St Margaret 141 ⊙ 3.5 ⊙ ⊙ \$24,025 Warren General 12 ⊙ 4.4 ⊙ ⊙ \$20,987 Washington 81 ⊙ 3.5 ⊙	United Community	31	O	2.5	0	0	\$10,915
UPMC Horizon 53 ⊙ 3.9 ⊙ \$17,082 UPMC Lee Regional 42 ⊙ 3.4 ⊙ \$18,081 UPMC McKeesport 60 ⊙ 3.9 ⊙ \$21,399 UPMC Northwest 75 ⊙ 2.8 ⊙ \$8,773 UPMC Passavant 186 ⊙ 4.0 ⊙ \$27,040 UPMC Passavant Cranberry 25 ⊙ 3.8 ⊙ ⊙ \$23,285 UPMC Presby Shadyside 201 ⊙ 3.9 ⊙ \$39,425 UPMC South Side 17 ⊙ 4.4 ⊙ \$19,436 UPMC St Margaret 141 ⊙ 3.5 ⊙ \$24,025 Warren General 12 ⊙ 4.4 ⊙ \$20,987 Washington 81 ⊙ 3.7 ⊙ \$16,718 Western Pennsylvania 94 ⊙ 3.5 ⊙ \$14,203 Windber 14 ⊙ 2.8 ⊙ \$13,249	UPMC Bedford	40	O	2.3	0	0	\$8,315
UPMC Lee Regional 42 ⊙ 3.4 ⊙ \$18,081 UPMC McKeesport 60 ⊙ 3.9 ⊙ \$21,399 UPMC Northwest 75 ⊙ 2.8 ⊙ ⊙ \$8,773 UPMC Passavant 186 ⊙ 4.0 ⊙ \$27,040 UPMC Passavant Cranberry 25 ⊙ 3.8 ⊙ ⊙ \$23,285 UPMC Presby Shadyside 201 ⊙ 3.9 ⊙ ⊙ \$39,425 UPMC South Side 17 ⊙ 4.4 ⊙ ⊙ \$19,436 UPMC St Margaret 141 ⊙ 3.5 ⊙ ⊙ \$24,025 Warren General 12 ⊙ 4.4 ⊙ ⊙ \$20,987 Washington 81 ⊙ 3.7 ⊙ \$16,718 Western Pennsylvania 94 ⊙ 3.5 ⊙ ○ \$14,203 Windber 14 ⊙ 2.8 ⊙ ○ \$13,249	UPMC Braddock	42	<u> </u>	3.4	0	0	\$13,654
UPMC McKeesport 60 ⊙ 3.9 ⊙ \$21,399 UPMC Northwest 75 ⊙ 2.8 ⊙ ⊙ \$8,773 UPMC Passavant 186 ⊙ 4.0 ⊙ ○ \$27,040 UPMC Passavant Cranberry 25 ⊙ 3.8 ⊙ ⊙ \$23,285 UPMC Presby Shadyside 201 ⊙ 3.9 ⊙ ○ \$39,425 UPMC South Side 17 ⊙ 4.4 ⊙ ⊙ \$19,436 UPMC St Margaret 141 ⊙ 3.5 ⊙ ○ \$24,025 Warren General 12 ⊙ 4.4 ⊙ ⊙ \$20,987 Washington 81 ⊙ 3.7 ⊙ ○ \$16,718 Western Pennsylvania 94 ⊙ 3.5 ⊙ ⊙ \$14,203 Windber 14 ⊙ 2.8 ⊙ ⊙ \$13,249 Western Pennsylvania 4,357 3.7 \$18,514 <td>UPMC Horizon</td> <td>53</td> <td>⊙</td> <td>3.9</td> <td>0</td> <td>0</td> <td>\$17,082</td>	UPMC Horizon	53	⊙	3.9	0	0	\$17,082
UPMC Northwest 75 ⊙ 2.8 ⊙ §8,773 UPMC Passavant 186 ⊙ 4.0 ⊙ \$27,040 UPMC Passavant Cranberry 25 ⊙ 3.8 ⊙ ⊙ \$23,285 UPMC Presby Shadyside 201 ⊙ 3.9 ⊙ ⊙ \$39,425 UPMC South Side 17 ⊙ 4.4 ⊙ ⊙ \$19,436 UPMC St Margaret 141 ⊙ 3.5 ⊙ ⊙ \$24,025 Warren General 12 ⊙ 4.4 ⊙ ⊙ \$20,987 Washington 81 ⊙ 3.7 ⊙ ⊙ \$16,718 Western Pennsylvania 94 ⊙ 3.5 ⊙ ⊙ \$14,203 Windber 14 ⊙ 2.8 ⊙ ⊙ \$13,249 Western Pennsylvania 4,357 3.7 \$18,514	UPMC Lee Regional	42	O	3.4	0	0	\$18,081
UPMC Passavant 186 ⊙ 4.0 ⊙ \$27,040 UPMC Passavant Cranberry 25 ⊙ 3.8 ⊙ ⊙ \$23,285 UPMC Presby Shadyside 201 ⊙ 3.9 ⊙ ⊙ \$39,425 UPMC South Side 17 ⊙ 4.4 ⊙ ⊙ \$19,436 UPMC St Margaret 141 ⊙ 3.5 ⊙ ⊙ \$24,025 Warren General 12 ⊙ 4.4 ⊙ ⊙ \$20,987 Washington 81 ⊙ 3.7 ⊙ ⊙ \$16,718 Western Pennsylvania 94 ⊙ 3.5 ⊙ ⊙ \$14,203 Windber 14 ⊙ 2.8 ⊙ ⊙ \$13,249 Western Pennsylvania 4,357 3.7 \$18,514	UPMC McKeesport	60	⊙	3.9	0	0	\$21,399
UPMC Passavant Cranberry 25 ⊙ 3.8 ⊙ §23,285 UPMC Presby Shadyside 201 ⊙ 3.9 ⊙ §39,425 UPMC South Side 17 ⊙ 4.4 ⊙ ⊙ \$19,436 UPMC St Margaret 141 ⊙ 3.5 ⊙ ⊙ \$24,025 Warren General 12 ⊙ 4.4 ⊙ ⊙ \$20,987 Washington 81 ⊙ 3.7 ⊙ ⊙ \$16,718 Western Pennsylvania 94 ⊙ 3.5 ⊙ ⊙ \$32,845 Westmoreland Regional 100 ⊙ 3.5 ⊙ ⊙ \$14,203 Windber 14 ⊙ 2.8 ⊙ ⊙ \$13,249 Western Pennsylvania 4,357 3.7 \$18,514	UPMC Northwest	75	<u> </u>	2.8	0	0	\$8,773
UPMC Presby Shadyside 201 ⊙ 3.9 ⊙ \$39,425 UPMC South Side 17 ⊙ 4.4 ⊙ \$19,436 UPMC St Margaret 141 ⊙ 3.5 ⊙ \$24,025 Warren General 12 ⊙ 4.4 ⊙ ⊙ \$20,987 Washington 81 ⊙ 3.7 ⊙ ⊙ \$16,718 Western Pennsylvania 94 ⊙ 3.5 ⊙ ⊙ \$32,845 Westmoreland Regional 100 ⊙ 3.5 ⊙ ⊙ \$14,203 Windber 14 ⊙ 2.8 ⊙ ⊙ \$13,249 Western Pennsylvania 4,357 3.7 \$18,514	UPMC Passavant	186	⊙	4.0	0	0	\$27,040
UPMC South Side 17 ⊙ 4.4 ⊙ \$19,436 UPMC St Margaret 141 ⊙ 3.5 ⊙ \$24,025 Warren General 12 ⊙ 4.4 ⊙ \$20,987 Washington 81 ⊙ 3.7 ⊙ ⊙ \$16,718 Western Pennsylvania 94 ⊙ 3.5 ⊙ ⊙ \$32,845 Westmoreland Regional 100 ⊙ 3.5 ⊙ ⊙ \$14,203 Windber 14 ⊙ 2.8 ⊙ ⊙ \$13,249 Western Pennsylvania 4,357 3.7 \$18,514	UPMC Passavant Cranberry	25	⊙	3.8	0	0	\$23,285
UPMC St Margaret 141 ⊙ 3.5 ⊙ \$24,025 Warren General 12 ⊙ 4.4 ⊙ \$20,987 Washington 81 ⊙ 3.7 ⊙ ⊙ \$16,718 Western Pennsylvania 94 ⊙ 3.5 ⊙ ⊙ \$32,845 Westmoreland Regional 100 ⊙ 3.5 ⊙ ⊙ \$14,203 Windber 14 ⊙ 2.8 ⊙ ⊙ \$13,249 Western Pennsylvania 4,357 3.7 \$18,514	UPMC Presby Shadyside	201	<u> </u>	3.9	0	0	\$39,425
Warren General 12 ⊙ 4.4 ⊙ \$20,987 Washington 81 ⊙ 3.7 ⊙ ⊙ \$16,718 Western Pennsylvania 94 ⊙ 3.5 ⊙ ⊙ \$32,845 Westmoreland Regional 100 ⊙ 3.5 ⊙ ⊙ \$14,203 Windber 14 ⊙ 2.8 ⊙ ⊙ \$13,249 Western Pennsylvania 4,357 3.7 \$18,514	UPMC South Side	17	⊙	4.4	0	0	\$19,436
Washington 81 ⊙ 3.7 ⊙ ⊙ \$16,718 Western Pennsylvania 94 ⊙ 3.5 ⊙ ⊙ \$32,845 Westmoreland Regional 100 ⊙ 3.5 ⊙ ⊙ \$14,203 Windber 14 ⊙ 2.8 ⊙ ⊙ \$13,249 Western Pennsylvania 4,357 3.7 \$18,514	UPMC St Margaret	141	⊙	3.5	0	0	\$24,025
Western Pennsylvania 94 ⊙ 3.5 ⊙ \$32,845 Westmoreland Regional 100 ⊙ 3.5 ⊙ ⊙ \$14,203 Windber 14 ⊙ 2.8 ⊙ ⊙ \$13,249 Western Pennsylvania 4,357 3.7 \$18,514	Warren General	12	•	4.4	•	0	\$20,987
Westmoreland Regional 100 ⊙ 3.5 ⊙ ⊙ \$14,203 Windber 14 ⊙ 2.8 ⊙ ⊙ \$13,249 Western Pennsylvania 4,357 3.7 \$18,514	Washington	81	•	3.7	•	0	\$16,718
Windber 14 ⊙ 2.8 ⊙ ⊙ \$13,249 Western Pennsylvania 4,357 3.7 \$18,514	Western Pennsylvania	94	•	3.5	0	0	\$32,845
Western Pennsylvania 4,357 3.7 \$18,514	Westmoreland Regional	100	•	3.5	•	0	\$14,203
Western Pennsylvania 4,357 3.7 \$18,514	Windber	14	⊙	2.8	•	⊙	\$13,249
TOTAL: Statewide 14,061 3.6 \$24,983	Western Pennsylvania	4,357		3.7			\$18,514
	TOTAL: Statewide	14,061		3.6			\$24,983



[•] Not significantly different than expected.

NR Not reported. Had fewer than five cases evaluated.

O Significantly lower than expected.

Gallbladder Removal - Open

Readmission Rating

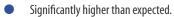
				keadmission kating				
Hospital	Cases	Mortality Rating	Length of Stay	For Any Reason	For Complication or Infection	Average Charge		
Aliquippa Community	7	O	7.3	0	O	\$24,200		
Allegheny General	49	⊙	6.1	0	O	\$31,224		
Alle-Kiski	12	⊙	5.6	0	⊙	\$25,336		
Altoona	34	O	6.4	0	O	\$22,938		
Armstrong County Memorial	24	O	6.9	0	O	\$19,468		
Bon Secours Holy Family	15	O	8.3	0	O	\$25,867		
Bradford Regional	6	O	8.2	0	O	\$14,138		
Brookville	4	NR	NR	NR	NR	NR		
Brownsville General	5	<u></u>	5.1	0	O	\$12,725		
Butler Memorial	5	•	6.6	NR	NR	\$18,667		
Canonsburg General	25	⊙	7.3	0	⊙	\$26,777		
Charles Cole Memorial	12	⊙	6.3	0	⊙	\$15,992		
Clarion	6	⊙	6.1	0	⊙	NR		
Clearfield	15	•	7.0	0	•	\$19,064		
Conemaugh Valley Memorial	19	⊙	6.6	0	⊙	\$28,794		
Corry Memorial	4	NR	NR	NR	NR	NR		
DuBois Regional	0	NR	NR	NR	NR	NR		
Elk Regional	5	•	4.4	0	•	\$17,235		
Ellwood City	10	•	4.7	0	⊙	\$11,288		
Forbes Regional	28	⊙	6.3	0	O	\$22,667		
Frick	11	⊙	8.8	0	•	\$20,989		
Greene County Memorial	1	NR	NR	NR	NR	NR		
Hamot	37	<u></u>	7.3	0	<u> </u>	\$35,748		
Highlands	10	⊙	6.1	0	⊙	\$10,407		
Indiana Regional	30	⊙	6.2	0	⊙	\$22,934		
Jameson Memorial	13	•	5.8	0	O	\$24,433		
Jefferson Regional	47	⊙	7.5	0	O	\$17,687		
Kane Community	1	NR	NR	NR	NR	NR		
Latrobe Area	24	⊙	8.5	0	⊙	\$24,801		
Magee-Womens	4	NR	NR	NR	NR	NR		
Meadville	7	•	5.8	0	⊙	\$18,140		
Medical Center Beaver	36	•	6.0	•	•	\$18,551		
Mercy Jeannette	10	⊙	8.1	•	⊙	\$25,013		
Mercy Pittsburgh	22	⊙	6.8	0	⊙	\$35,994		
Meyersdale Community	0	NR	NR	NR	NR	NR		

- Significantly higher than expected.
- Not significantly different than expected.
- O Significantly lower than expected.
- IR Not reported. Had fewer than five cases evaluated.

Gallbladder Removal - Open

Readmission Rating

Hospital	Cases	Mortality Rating	Length of Stay	For Any Reason	For Complication or Infection	Average Charge
Millcreek Community	6	O	5.4	•	O	\$20,127
Miners	2	NR	NR	NR	NR	NR
Monongahela Valley	22	0	7.5	•	O	\$25,336
Monsour	3	NR	NR	NR	NR	NR
Nason	9	0	8.8	•	0	\$14,051
Ohio Valley General	7	0	6.6	•	O	\$20,423
Punxsutawney Area	2	NR	NR	NR	NR	NR
Saint Vincent Health	40	0	7.5	•	0	\$65,935
Sewickley Valley	16	0	6.3	•	0	\$22,566
Sharon Regional	15	0	7.1	0	O	\$22,453
Somerset Center Health	11	0	7.0	•	0	\$19,912
St Clair Memorial	24	<u></u>	7.1	•	•	\$25,323
Suburban General/Pgh	6	0	7.3	•	O	\$24,626
Titusville Area	11	0	5.7	•	O	\$12,850
Tyrone	2	NR	NR	NR	NR	NR
Uniontown	17	0	6.7	•	•	\$13,870
United Community	2	NR	NR	NR	NR	NR
UPMC Bedford	2	NR	NR	NR	NR	NR
UPMC Braddock	17	⊙	5.8	•	•	\$19,038
UPMC Horizon	23	O	6.7	•	•	\$17,741
UPMC Lee Regional	12	⊙	6.7	•	•	\$23,103
UPMC McKeesport	22	O	6.2	•	•	\$23,884
UPMC Northwest	22	•	4.8	•	•	\$14,809
UPMC Passavant	23	⊙	6.4	0	•	\$39,913
UPMC Passavant Cranberry	2	NR	NR	NR	NR	NR
UPMC Presby Shadyside	60	•	6.3	•	•	\$50,535
UPMC South Side	16	⊙	7.4	0	•	\$26,839
UPMC St Margaret	16	O	7.3	•	•	\$40,357
Warren General	3	NR	NR	NR	NR	NR
Washington	39	•	7.4	•	•	\$25,972
Western Pennsylvania	18	•	6.3	•	⊙	\$46,576
Westmoreland Regional	14	•	7.1	•	•	\$23,069
Windber	10	•	5.5	•	•	\$19,292
Western Pennsylvania	1,033		6.7			\$26,904
TOTAL: Statewide	2,844		6.8			\$39,059



[•] Not significantly different than expected.

NR Not reported. Had fewer than five cases evaluated.

O Significantly lower than expected.

Heart Attack - Angioplasty/Stent

The facilities listed below are those that provided advanced cardiac services (angioplasty/stent) during the report period.

Outlier Cases

		Mantalita	1 4h	Short Ler	ngth of Stay	Long Length of Stay		
Hospital	Cases	Mortality Rating	Length of Stay	%	Rating	%	Rating	Average Charge
Allegheny General	410	⊙	3.8	6.5	•	4.0	•	\$51,762
Altoona	181	⊙	4.0	7.3	⊙	3.9	⊙	\$32,500
Bon Secours Holy Family	112	⊙	3.6	5.5	•	1.8	•	\$21,694
Butler Memorial	168	⊙	4.0	4.2	⊙	4.2	•	\$41,276
Conemaugh Valley Memorial	263	⊙	4.0	4.6	⊙	3.5	⊙	\$48,250
DuBois Regional	133	⊙	3.5	3.1	\odot	4.6	⊙	\$30,123
Hamot	310	⊙	3.3	11.4		2.3	0	\$48,898
Jameson Memorial	36	⊙	4.5	0.0	⊙	2.9	⊙	\$39,163
Jefferson Regional	136	⊙	4.6	3.0	\odot	7.5	⊙	\$30,035
Medical Center Beaver	202	⊙	4.3	4.5	\odot	5.0	⊙	\$48,247
Mercy Pittsburgh	284	⊙	4.3	2.6	⊙	7.3	⊙	\$44,103
Monongahela Valley	13	⊙	5.6	0.0	⊙	15.4	⊙	\$63,220
Saint Vincent Health	285	⊙	3.3	8.1	•	1.1	0	\$92,147
Sharon Regional	81	⊙	4.6	6.2	\odot	4.9	⊙	\$46,699
Somerset Center Health	32	⊙	5.2	0.0	⊙	9.4	⊙	\$32,378
St Clair Memorial	121	⊙	4.3	1.7	\odot	8.5	⊙	\$36,149
Uniontown	60	⊙	4.0	1.7	\odot	5.2	⊙	\$22,069
UPMC Lee Regional	54	⊙	4.1	3.8	⊙	0.0	⊙	\$34,084
UPMC Passavant	141	⊙	4.3	1.4	⊙	4.3	⊙	\$44,716
UPMC Presby Shadyside	766	⊙	3.8	5.5	⊙	3.9	⊙	\$66,576
Washington	158	⊙	4.4	2.6	•	5.8	⊙	\$39,684
Western Pennsylvania	286	⊙	3.8	3.9	•	3.2	⊙	\$51,420
Westmoreland Regional	93	⊙	4.3	1.1	⊙	1.1	•	\$32,417
Western Pennsylvania	4,325		3.9	5.1		4.1		\$50,058
TOTAL: Statewide	12,024		4.0	5.0		5.0		\$59,210

- Significantly higher than expected.
- Not significantly different than expected.
- O Significantly lower than expected.
- R Not reported. Had fewer than five cases evaluated.



Hip Fracture - Surgical Repair

Readmission Rating


				neauiii		
Hospital	Cases	Mortality Rating	Length of Stay	For Any Reason	For Complication or Infection	Average Charge
Aliquippa Community	24	0	4.2	0	⊙	\$18,675
Allegheny General	83	<u> </u>	6.9	•	<u> </u>	\$34,997
Alle-Kiski	126	⊙	5.2	0	⊙	\$22,648
Altoona	136	⊙	5.2	0	⊙	\$20,825
Armstrong County Memorial	64	0	6.9	0	O	\$16,237
Bon Secours Holy Family	59	0	5.0	0	O	\$17,053
Bradford Regional	29	0	6.2	0	O	\$16,969
Brookville	26	0	4.8	•	O	\$12,297
Brownsville General	10	0	5.4	0	⊙	\$13,857
Butler Memorial	110	0	5.9	•	⊙	\$17,958
Canonsburg General	60	0	6.1	•	O	\$21,908
Charles Cole Memorial	23	0	5.4	•	0	\$14,851
Clarion	43	0	3.4	0	O	\$12,200
Clearfield	33	0	5.7	•	O	\$20,991
Conemaugh Valley Memorial	135	0	5.7	•	0	\$28,434
Corry Memorial	15	0	6.3	•	O	\$19,864
DuBois Regional	47	0	3.8	•	O	\$19,602
Elk Regional	43	0	5.0	0	0	\$19,285
Ellwood City	35	⊙	4.3	•	•	\$10,518
Forbes Regional	145	⊙	5.3	•	•	\$23,244
Frick	51	⊙	5.6	•	•	\$13,960
Greene County Memorial	34	⊙	4.9	•	•	\$11,975
Hamot	168	⊙	5.9	0	0	\$31,119
Highlands	30	•	5.3	•	•	\$13,172
Indiana Regional	77	⊙	5.7	•	•	\$24,532
Jameson Memorial	91	⊙	4.5	0	•	\$15,521
Jefferson Regional	149	O	6.1	•	•	\$17,382
Kane Community	13	⊙	5.7	•	•	\$14,905
Latrobe Area	104	⊙	6.1	•	•	\$17,725
Magee-Womens	0	NR	NR	NR	NR	NR
Meadville	85	⊙	6.7	•	⊙	\$17,659
Medical Center Beaver	169	•	5.5	•	⊙	\$15,570
Mercy Jeannette	73	⊙	4.9	•	•	\$18,024
Mercy Pittsburgh	100	•	7.1	•	•	\$32,852
Meyersdale Community	0	NR	NR	NR	NR	NR

- Significantly higher than expected.
- Not significantly different than expected.
- O Significantly lower than expected.
- NR Not reported. Had fewer than five cases evaluated.

Hip Fracture - Surgical Repair

Readmission Rating

			Keadmission Kating			
Hospital	Cases	Mortality Rating	Length of Stay	For Any Reason	For Complication or Infection	Average Charge
Millcreek Community	20	<u></u>	6.6	0	<u></u>	\$38,426
Miners	22	⊙	5.8	0	⊙	\$23,307
Monongahela Valley	148	0	6.6	•	O	\$23,495
Monsour	3	NR	NR	NR	NR	NR
Nason	30	•	6.8	0	O	\$15,542
Ohio Valley General	62	0	5.5	0	O	\$19,285
Punxsutawney Area	17	0	6.2	0	O	\$13,565
Saint Vincent Health	185	<u></u>	5.3	0	0	\$46,939
Sewickley Valley	99	⊙	5.9	0	⊙	\$19,027
Sharon Regional	58	⊙	7.0	0	⊙	\$28,938
Somerset Center Health	46	⊙	6.4	0	⊙	\$18,412
St Clair Memorial	228	⊙	6.0	0	O	\$20,776
Suburban General/Pgh	58	0	6.1	0	O	\$19,128
Titusville Area	23	0	5.2	•	O	\$13,337
Tyrone	16	0	5.8	0	O	\$18,276
Uniontown	110	⊙	5.8	0	⊙	\$12,644
United Community	38	0	5.7	0	O	\$16,914
UPMC Bedford	18	0	5.1	0	O	\$14,076
UPMC Braddock	58	⊙	5.5	0	O	\$17,930
UPMC Horizon	97	0	5.3	0	O	\$18,290
UPMC Lee Regional	72	0	6.7	0	O	\$23,817
UPMC McKeesport	102	0	6.0	•	⊙	\$19,840
UPMC Northwest	62	⊙	5.2	0	⊙	\$12,377
UPMC Passavant	219	0	5.9	0	O	\$26,480
UPMC Passavant Cranberry	0	NR	NR	NR	NR	NR
UPMC Presby Shadyside	222	⊙	6.2	•	•	\$46,809
UPMC South Side	55	0	7.1	•	O	\$27,090
UPMC St Margaret	170	0	6.0	0	O	\$28,728
Warren General	40	⊙	5.5	0	⊙	\$21,228
Washington	130	⊙	5.4	0	⊙	\$18,776
Western Pennsylvania	92	•	5.9	•	O	\$31,839
Westmoreland Regional	109	•	5.9	•	•	\$17,835
Windber	33	⊙	5.6	•	O	\$18,939
Western Pennsylvania	5,033		5.8			\$22,803
TOTAL: Statewide	13,542		5.9			\$32,382



[•] Not significantly different than expected.

NR Not reported. Had fewer than five cases evaluated.

O Significantly lower than expected.

Hysterectomy - Abdominal

Hospital	Cases	Mortality Rating	Length of Stay	Average Charge
Aliquippa Community	2	NR	NR	NR
Allegheny General	192	<u></u>	3.8	\$17,045
Alle-Kiski	134	0	2.3	\$14,016
Altoona	252	0	2.7	\$9,924
Armstrong County Memorial	47	O	2.3	\$9,057
Bon Secours Holy Family	37	⊙	3.3	\$9,707
Bradford Regional	105	⊙	3.3	\$9,865
Brookville	20	⊙	3.3	\$7,159
Brownsville General	1	NR	NR	NR
Butler Memorial	216	⊙	2.4	\$6,613
Canonsburg General	1	NR	NR	NR
Charles Cole Memorial	52	⊙	2.3	\$5,654
Clarion	42	⊙	3.2	\$8,580
Clearfield	82	⊙	2.9	\$6,993
Conemaugh Valley Memorial	69	⊙	3.5	\$13,974
Corry Memorial	53	⊙	3.0	\$6,488
DuBois Regional	131	⊙	2.6	\$12,350
Elk Regional	62	•	2.7	\$11,526
Ellwood City	26	O	2.8	\$6,918
Forbes Regional	74	•	3.2	\$15,599
Frick	11	O	2.8	\$6,566
Greene County Memorial	0	NR	NR	NR
Hamot	144	•	2.7	\$12,292
Highlands	0	NR	NR	NR
Indiana Regional	60	•	2.7	\$11,428
Jameson Memorial	89	⊙	3.3	\$9,668
Jefferson Regional	8	•	3.4	\$9,801
Kane Community	2	NR	NR	NR
Latrobe Area	97	•	2.9	\$8,582
Magee-Womens	767	•	2.9	\$17,101
Meadville	60	⊙	3.5	\$7,960
Medical Center Beaver	179	•	2.6	\$8,676
Mercy Jeannette	73	•	3.1	\$10,151
Mercy Pittsburgh	324	•	3.9	\$18,111
Meyersdale Community	0	NR	NR	NR

- Significantly higher than expected.
- Not significantly different than expected.
- O Significantly lower than expected.
- NR Not reported. Had fewer than five cases evaluated.

Hysterectomy - Abdominal

Hospital	Cases	Mortality Rating	Length of Stay	Average Charge
Millcreek Community	31	O	3.4	\$11,865
Miners	5	<u></u>	3.1	\$8,719
Monongahela Valley	29	<u></u>	2.8	\$9,441
Monsour	0	NR	NR	NR
Nason	50	⊙	3.3	\$6,135
Ohio Valley General	60	<u></u>	2.7	\$12,118
Punxsutawney Area	41	<u></u>	2.2	\$7,460
Saint Vincent Health	154	0	2.9	\$23,483
Sewickley Valley	133	0	2.2	\$11,679
Sharon Regional	48	•	2.7	\$12,145
Somerset Center Health	35	0	2.8	\$9,380
St Clair Memorial	153	⊙	3.0	\$9,658
Suburban General/Pgh	3	NR	NR	NR
Titusville Area	43	•	2.9	\$8,687
Tyrone	16	0	3.5	\$9,221
Uniontown	152	<u></u>	2.6	\$4,898
United Community	39	•	3.2	\$7,042
UPMC Bedford	24	0	2.4	\$7,706
UPMC Braddock	7	0	4.4	\$16,833
UPMC Horizon	129	•	2.9	\$9,617
UPMC Lee Regional	131	•	2.8	\$12,292
UPMC McKeesport	64	•	2.8	\$14,015
UPMC Northwest	93	⊙	2.4	\$5,528
UPMC Passavant	113	•	2.6	\$15,081
UPMC Passavant Cranberry	2	NR	NR	NR
UPMC Presby Shadyside	140	⊙	3.0	\$24,445
UPMC South Side	8	•	3.6	\$14,796
UPMC St Margaret	50	•	3.5	\$21,704
Warren General	64	0	3.2	\$7,518
Washington	136	•	2.9	\$10,983
Western Pennsylvania	365	•	2.8	\$22,081
Westmoreland Regional	205	•	2.7	\$7,177
Windber	46	•	2.5	\$9,467
Western Pennsylvania	5,981		2.9	\$13,096
TOTAL: Statewide	16,957		2.9	\$19,528

Significantly higher than expected.

NR Not reported. Had fewer than five cases evaluated.

[•] Not significantly different than expected.

O Significantly lower than expected.

Hysterectomy - Vaginal

Readmission Rating

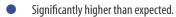
			IICUUIII	ission nating	
Hospital	Cases	Length of Stay	For Any Reason	For Complication or Infection	Average Charge
Aliquippa Community	1	NR	NR	NR	NR
Allegheny General	49	2.0	•	•	\$12,725
Alle-Kiski	91	1.4	•	⊙	\$11,436
Altoona	66	1.9	0	O	\$9,649
Armstrong County Memorial	138	1.1	0	O	\$6,369
Bon Secours Holy Family	24	2.5	•	O	\$9,397
Bradford Regional	52	2.4	0	O	\$8,516
Brookville	15	1.9	•	O	\$6,919
Brownsville General	0	NR	NR	NR	NR
Butler Memorial	100	1.5	•	•	\$4,697
Canonsburg General	4	NR	NR	NR	NR
Charles Cole Memorial	17	2.0	•	O	\$5,011
Clarion	39	2.3	•	0	\$7,860
Clearfield	71	1.8	•	0	\$5,429
Conemaugh Valley Memorial	22	1.9	•	O	\$10,081
Corry Memorial	19	1.3	•	O	\$4,258
DuBois Regional	35	1.7	•	•	\$12,016
Elk Regional	1	NR	NR	NR	NR
Ellwood City	34	1.6	•	•	\$5,302
Forbes Regional	97	1.9	•	•	\$13,300
Frick	6	1.5	•	•	\$4,779
Greene County Memorial	0	NR	NR	NR	NR
Hamot	232	2.0	•	•	\$12,271
Highlands	0	NR	NR	NR	NR
Indiana Regional	55	1.8	•	•	\$10,430
Jameson Memorial	23	2.3	•	•	\$10,242
Jefferson Regional	16	1.8	•	•	\$11,630
Kane Community	0	NR	NR	NR	NR
Latrobe Area	33	2.0	•	•	\$7,003
Magee-Womens	379	1.7	•	•	\$14,609
Meadville	46	2.1	•	⊙	\$6,869
Medical Center Beaver	186	1.6	•	0	\$6,305
Mercy Jeannette	25	2.3	•	•	\$8,066
Mercy Pittsburgh	47	2.4	•	•	\$15,917
Meyersdale Community	2	NR	NR	NR	NR

- Significantly higher than expected.
- Not significantly different than expected.
- O Significantly lower than expected.
- NR Not reported. Had fewer than five cases evaluated.

Hysterectomy - Vaginal

Readmission Rating

			neauiii	issivii natiiig	
Hospital	Cases	Length of Stay	For Any Reason	For Complication or Infection	Average Charge
Millcreek Community	6	2.3	·	\odot	\$10,842
Miners	1	NR	NR	NR	NR
Monongahela Valley	60	1.8	•	O	\$9,541
Monsour	0	NR	NR	NR	NR
Nason	15	2.7	•	O	\$7,454
Ohio Valley General	37	2.2	0	•	\$9,575
Punxsutawney Area	19	1.6	•	O	\$7,541
Saint Vincent Health	74	2.2	•	•	\$22,948
Sewickley Valley	82	1.6	0	•	\$10,554
Sharon Regional	14	2.3	0	•	\$12,384
Somerset Center Health	21	1.9	•	•	\$6,822
St Clair Memorial	27	2.5	0	•	\$7,834
Suburban General/Pgh	7	1.1	0	•	\$6,821
Titusville Area	6	1.7	•	•	\$8,792
Tyrone	8	1.2	0	•	\$6,378
Uniontown	103	1.9	0	•	\$5,183
United Community	14	1.9	•	•	\$5,606
UPMC Bedford	64	1.2	·	⊙	\$5,912
UPMC Braddock	0	NR	NR	NR	NR
UPMC Horizon	57	2.2	·	O	\$10,489
UPMC Lee Regional	73	2.1	0	•	\$11,048
UPMC McKeesport	17	2.0	·	O	\$12,884
UPMC Northwest	22	2.4	•	•	\$5,701
UPMC Passavant	40	2.1	•	O	\$12,397
UPMC Passavant Cranberry	2	NR	NR	NR	NR
UPMC Presby Shadyside	63	2.1	•	•	\$20,183
UPMC South Side	1	NR	NR	NR	NR
UPMC St Margaret	14	1.6	•	O	\$19,510
Warren General	12	2.3	•	•	\$15,867
Washington	87	1.9	•	0	\$8,411
Western Pennsylvania	82	1.4	•	•	\$18,495
Westmoreland Regional	50	1.8	•	•	\$6,227
Windber	5	1.5	•	•	\$10,543
Western Pennsylvania	3,008	1.8			\$10,524
TOTAL: Statewide	7,029	1.7			\$14,239



[•] Not significantly different than expected.

NR Not reported. Had fewer than five cases evaluated.

O Significantly lower than expected.

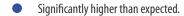
Prostatectomy - Radical

Hospital	Cases	Length of Stay	Average Charge
Aliquippa Community	1	NR	NR
Allegheny General	74	2.1	\$17,434
Alle-Kiski	15	3.4	\$17,044
Altoona	16	2.9	\$14,315
Armstrong County Memorial	4	NR	NR
Bon Secours Holy Family	3	NR	NR
Bradford Regional	4	NR	NR
Brookville	0	NR	NR
Brownsville General	0	NR	NR
Butler Memorial	21	3.2	\$14,285
Canonsburg General	3	NR	NR
Charles Cole Memorial	0	NR	NR
Clarion	5	3.3	\$13,465
Clearfield	0	NR	NR
Conemaugh Valley Memorial	61	2.7	\$14,827
Corry Memorial	0	NR	NR
DuBois Regional	4	NR	NR
Elk Regional	2	NR	NR
Ellwood City	3	NR	NR
Forbes Regional	14	3.3	\$17,221
Frick	18	4.4	\$10,664
Greene County Memorial	10	3.2	\$9,220
Hamot	13	4.5	\$24,288
Highlands	0	NR	NR
Indiana Regional	10	3.1	\$16,666
Jameson Memorial	16	4.7	\$25,382
Jefferson Regional	16	4.1	\$10,558
Kane Community	0	NR	NR
Latrobe Area	22	2.7	\$10,338
Magee-Womens	3	NR	NR
Meadville	3	NR	NR
Medical Center Beaver	9	3.5	\$11,551
Mercy Jeannette	5	4.4	\$15,052
Mercy Pittsburgh	29	3.3	\$18,825
Meyersdale Community	0	NR	NR

- Significantly higher than expected.
- Not significantly different than expected.
- O Significantly lower than expected.
- NR Not reported. Had fewer than five cases evaluated.

Prostatectomy - Radical

Hospital	Cases	Length of Stay	Average Charge
Millcreek Community	0	NR	NR
Miners	3	NR	NR
Monongahela Valley	4	NR	NR
Monsour	0	NR	NR
Nason	0	NR	NR
Ohio Valley General	6	3.3	\$12,095
Punxsutawney Area	0	NR	NR
Saint Vincent Health	27	4.6	\$33,476
Sewickley Valley	10	3.8	\$15,061
Sharon Regional	4	NR	NR
Somerset Center Health	6	3.5	\$11,049
St Clair Memorial	25	2.8	\$19,535
Suburban General/Pgh	2	NR	NR
Titusville Area	7	2.4	\$10,692
Tyrone	0	NR	NR
Uniontown	30	2.7	\$8,009
United Community	5	5.0	\$15,522
UPMC Bedford	5	4.6	\$15,010
UPMC Braddock	3	NR	NR
UPMC Horizon	5	4.4	\$16,325
UPMC Lee Regional	19	3.3	\$15,319
UPMC McKeesport	2	NR	NR
UPMC Northwest	3	NR	NR
UPMC Passavant	28	3.6	\$19,346
UPMC Passavant Cranberry	0	NR	NR
UPMC Presby Shadyside	262	2.4	\$31,329
UPMC South Side	1	NR	NR
UPMC St Margaret	28	2.9	\$21,688
Warren General	0	NR	NR
Washington	8	4.2	\$15,924
Western Pennsylvania	14	2.7	\$26,353
Westmoreland Regional	20	4.7	\$11,887
Windber	2	NR	NR
Western Pennsylvania	913	3.0	\$20,930
TOTAL: Statewide	2,823	3.1	\$27,116



[•] Not significantly different than expected.

NR Not reported. Had fewer than five cases evaluated.

O Significantly lower than expected.

Prostatectomy - Transurethral

Hospital	Cases	Mortality Rating	Length of Stay	Average Charge
Aliquippa Community	1	NR	NR	NR
Allegheny General	25	0	2.4	\$11,473
Alle-Kiski	49	•	2.7	\$11,488
Altoona	112	0	3.4	\$8,828
Armstrong County Memorial	9	•	2.6	\$6,583
Bon Secours Holy Family	25	•	2.9	\$6,755
Bradford Regional	19	·	2.6	\$6,816
Brookville	5	·	3.4	\$6,392
Brownsville General	6	⊙	2.4	\$7,707
Butler Memorial	50	<u></u>	2.5	\$6,490
Canonsburg General	7	⊙	1.8	\$9,970
Charles Cole Memorial	23	•	2.4	\$6,048
Clarion	15	<u></u>	2.5	\$6,238
Clearfield	10	·	3.5	\$8,851
Conemaugh Valley Memorial	38	·	2.3	\$8,344
Corry Memorial	0	NR	NR	NR
DuBois Regional	37	<u></u>	2.5	\$10,874
Elk Regional	20	⊙	1.2	\$6,911
Ellwood City	15	⊙	2.3	\$4,166
Forbes Regional	16	O	3.5	\$12,504
Frick	32	⊙	3.7	\$6,616
Greene County Memorial	1	NR	NR	NR
Hamot	29	⊙	3.0	\$10,366
Highlands	6	⊙	4.6	\$6,844
Indiana Regional	6	⊙	4.1	NR
Jameson Memorial	6	⊙	4.6	\$10,599
Jefferson Regional	38	⊙	3.6	\$6,964
Kane Community	2	NR	NR	NR
Latrobe Area	8	•	4.1	\$9,218
Magee-Womens	0	NR	NR	NR
Meadville	30	•	3.8	\$6,791
Medical Center Beaver	49	⊙	3.0	\$7,940
Mercy Jeannette	14	•	3.2	\$8,910
Mercy Pittsburgh	36	•	2.8	\$11,218
Meyersdale Community	0	NR	NR	NR

- Significantly higher than expected.
- Not significantly different than expected.
- O Significantly lower than expected.
- NR Not reported. Had fewer than five cases evaluated.

Prostatectomy - Transurethral

Sewickley Valley 24 © 2.6	NR NR \$7,120 NR \$4,047 \$8,107 NR \$19,385 \$9,687 \$11,141
Monongahela Valley 19 ⊙ 2.9 Monsour 2 NR NR Nason 14 ⊙ 2.3 Ohio Valley General 11 ⊙ 1.9 Punxsutawney Area 2 NR NR Saint Vincent Health 37 ⊙ 2.3 Sewickley Valley 24 ⊙ 2.6 Sharon Regional 65 ⊙ 3.7 Somerset Center Health 25 ⊙ 3.1	\$7,120 NR \$4,047 \$8,107 NR \$19,385 \$9,687
Monsour 2 NR NR Nason 14 ⊙ 2.3 Ohio Valley General 11 ⊙ 1.9 Punxsutawney Area 2 NR NR Saint Vincent Health 37 ⊙ 2.3 Sewickley Valley 24 ⊙ 2.6 Sharon Regional 65 ⊙ 3.7 Somerset Center Health 25 ⊙ 3.1	NR \$4,047 \$8,107 NR \$19,385 \$9,687
Nason 14 ⊙ 2.3 Ohio Valley General 11 ⊙ 1.9 Punxsutawney Area 2 NR NR Saint Vincent Health 37 ⊙ 2.3 Sewickley Valley 24 ⊙ 2.6 Sharon Regional 65 ⊙ 3.7 Somerset Center Health 25 ⊙ 3.1	\$4,047 \$8,107 NR \$19,385 \$9,687
Ohio Valley General Punxsutawney Area 2 NR NR Saint Vincent Health 37	\$8,107 NR \$19,385 \$9,687
Punxsutawney Area 2 NR NR Saint Vincent Health 37 ⊙ 2.3 Sewickley Valley 24 ⊙ 2.6 Sharon Regional 65 ⊙ 3.7 Somerset Center Health 25 ⊙ 3.1	NR \$19,385 \$9,687
Saint Vincent Health 37	\$19,385 \$9,687
Sewickley Valley24⊙2.6Sharon Regional65⊙3.7Somerset Center Health25⊙3.1	\$9,687
Sharon Regional 65 ⊙ 3.7 Somerset Center Health 25 ⊙ 3.1	
Somerset Center Health 25 \odot 3.1	\$11,141
St Clair Memorial 66 \odot 3.2	\$6,782
	\$9,558
Suburban General/Pgh 5 ⊙ 5.3	\$11,074
Titusville Area 17 ⊙ 2.7	\$7,267
Tyrone 0 NR NR	NR
Uniontown 37 • 2.8	\$5,778
United Community 29 • 2.5	\$5,228
UPMC Bedford 20 ⊙ 3.3	\$6,611
UPMC Braddock 9 • 2.2	\$11,062
UPMC Horizon 15 \odot 3.6	\$10,428
UPMC Lee Regional 20 ⊙ 2.3	\$10,354
UPMC McKeesport 27 ⊙ 3.3	\$11,329
UPMC Northwest 6 ⊙ 3.3	\$6,025
UPMC Passavant 36 ⊙ 2.8	\$12,537
UPMC Passavant Cranberry 0 NR NR	NR
UPMC Presby Shadyside 97 © 2.2	\$18,439
UPMC South Side 7 • 4.0	\$13,542
UPMC St Margaret 54 ⊙ 2.6	\$12,674
Warren General 0 NR NR	NR
Washington 49 ① 2.3	\$9,601
Western Pennsylvania 13 • 3.5	\$14,038
Westmoreland Regional 40 ⊙ 2.9	\$6,070
Windber 5 ⊙ 1.6	NR
Western Pennsylvania 1,491 2.9	
TOTAL: Statewide 4,528 2.7	\$9,623



[•] Not significantly different than expected.

NR Not reported. Had fewer than five cases evaluated.

O Significantly lower than expected.

Removal of Blockage of Neck Vessels

Readmission Rating

				Keaam	ission Rating	
Hospital	Cases	Mortality Rating	Length of Stay	For Any Reason	For Complication or Infection	Average Charge
Aliquippa Community	0	NR	NR	NR	NR	NR
Allegheny General	193	0	1.9	•	0	\$18,071
Alle-Kiski	58	<u> </u>	2.8	0	0	\$19,176
Altoona	69	<u></u>	2.0	•	O	\$13,863
Armstrong County Memorial	21	•	3.5	•	O	\$13,982
Bon Secours Holy Family	56	<u></u>	2.7	•	O	\$12,079
Bradford Regional	23	0	2.0	0	0	\$11,451
Brookville	44	0	2.1	0	0	\$6,233
Brownsville General	0	NR	NR	NR	NR	NR
Butler Memorial	51	<u></u>	3.4	0	0	\$14,537
Canonsburg General	20	•	2.4	0	0	\$18,162
Charles Cole Memorial	0	NR	NR	NR	NR	NR
Clarion	0	NR	NR	NR	NR	NR
Clearfield	0	NR	NR	NR	NR	NR
Conemaugh Valley Memorial	93	0	2.1	0	0	\$16,541
Corry Memorial	0	NR	NR	NR	NR	NR
DuBois Regional	69	<u></u>	1.5	•	0	\$12,591
Elk Regional	18	0	2.4	0	0	\$12,700
Ellwood City	21	•	2.0	•	⊙	\$8,225
Forbes Regional	75	<u></u>	2.4	•	0	\$21,329
Frick	9	0	3.3	0	⊙	\$10,684
Greene County Memorial	0	NR	NR	NR	NR	NR
Hamot	110	•	2.0	•	O	\$25,587
Highlands	5	<u></u>	2.0	0	0	\$5,242
Indiana Regional	7	0	2.5	0	0	\$13,573
Jameson Memorial	32	•	2.9	0	⊙	\$15,578
Jefferson Regional	132	0	3.0	0	0	\$9,696
Kane Community	0	NR	NR	NR	NR	NR
Latrobe Area	34	•	1.7	•	⊙	\$9,143
Magee-Womens	0	NR	NR	NR	NR	NR
Meadville	10	•	3.5	•	•	\$16,358
Medical Center Beaver	89	•	2.3	•	⊙	\$15,814
Mercy Jeannette	21	•	2.7	•	0	\$12,461
Mercy Pittsburgh	89	•	2.5	•	•	\$23,243
Meyersdale Community	0	NR	NR	NR	NR	NR

- Significantly higher than expected.
- Not significantly different than expected.
- O Significantly lower than expected.
- NR Not reported. Had fewer than five cases evaluated.

Removal of Blockage of Neck Vessels

Readmission Rating

	Keadmission Kating					
Hospital	Cases	Mortality Rating	Length of Stay	For Any Reason	For Complication or Infection	Average Charge
Millcreek Community	6	0	4.7	•	O	\$22,438
Miners	1	NR	NR	NR	NR	NR
Monongahela Valley	72	<u></u>	2.7	•	•	\$11,529
Monsour	4	NR	NR	NR	NR	NR
Nason	0	NR	NR	NR	NR	NR
Ohio Valley General	49	O	2.1	•	•	\$13,297
Punxsutawney Area	0	NR	NR	NR	NR	NR
Saint Vincent Health	194	O	1.7	•	•	\$33,479
Sewickley Valley	68	<u></u>	1.9	•	•	\$10,248
Sharon Regional	29	<u></u>	2.6	•	•	\$18,675
Somerset Center Health	0	NR	NR	NR	NR	NR
St Clair Memorial	83	O	2.4	•	•	\$15,874
Suburban General/Pgh	26	O	1.4	•	•	\$10,527
Titusville Area	0	NR	NR	NR	NR	NR
Tyrone	0	NR	NR	NR	NR	NR
Uniontown	59	<u></u>	3.3	0	O	\$7,937
United Community	12	<u></u>	1.4	•	•	\$8,893
UPMC Bedford	0	NR	NR	NR	NR	NR
UPMC Braddock	12	O	3.5	•	•	\$12,299
UPMC Horizon	23	O	1.6	•	•	\$11,324
UPMC Lee Regional	51	0	1.9	•	•	\$14,666
UPMC McKeesport	26	<u></u>	2.5	•	•	\$17,050
UPMC Northwest	12	O	2.8	•	•	\$9,557
UPMC Passavant	85	O	2.2	•	•	\$18,401
UPMC Passavant Cranberry	0	NR	NR	NR	NR	NR
UPMC Presby Shadyside	231	O	2.6	•	•	\$35,724
UPMC South Side	16	O	3.5	•	•	\$20,388
UPMC St Margaret	51	O	2.5	•	•	\$26,020
Warren General	4	NR	NR	NR	NR	NR
Washington	65	O	3.2	•	•	\$15,735
Western Pennsylvania	75	O	2.3	•	•	\$27,107
Westmoreland Regional	95	O	2.7	•	•	\$8,766
Windber	7	•	2.0	•	•	\$11,224
Western Pennsylvania	2,705		2.4			\$18,334
TOTAL: Statewide	6,765		2.5			\$22,998

Significantly higher than expected.

NR Not reported. Had fewer than five cases evaluated.

[•] Not significantly different than expected.

O Significantly lower than expected.



Pennsylvania Health Care Cost Containment Council

Marc P. Volavka, Executive Director 225 Market Street, Suite 400 Harrisburg, PA 17101 Phone: 717-232-6787

Fax: 717-232-3821 **www.phc4.org**