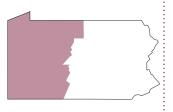
Hospital Performance Report







Counties included in this Report:

Allegheny

Armstrong

Beaver

Bedford

Blair

Butler

Cambria

Cameron

Clarion

Clearfield

Crawford

Elk

Erie

Fayette

Forest

Greene

Indiana

Jefferson

Lawrence

McKean

Mercer

Potter

Somerset

Venango

Warren

Washington

Westmoreland

Table of Contents

Key Findings	1
Understanding this Report	2
Descriptions	8
Diagnoses	
Abnormal Heartbeat	10
Blood Clot in Extremities	12
Blood Clot in Lung	14
Chronic Obstructive Pulmonary Disease (COPD)	16
Congestive Heart Failure (CHF)	18
Diabetes with Amputation	20
Diabetes – Medical Management	22
Heart Attack - Medical Management	24
Intestinal Obstruction	26
Kidney Failure	28
Kidney and Urinary Tract Infections	30
Pneumonia – Aspiration	32
Pneumonia – Infectious	34
Respiratory Failure with Mechanical Ventilation	36
Respiratory Failure without Mechanical Ventilation	38
Septicemia	40
Stomach and Intestinal Bleeding	42
Stroke – Hemorrhagic	44
Stroke – Non-Hemorrhagic	46
Procedures	
Abdominal Aortic Aneurysm Repair	48
Colorectal Procedures	50
Gallbladder Removal—Laparoscopic	52
Gallbladder Removal—Open	54
Heart Attack – Angioplasty/Stent	56
Hip Fracture – Surgical Repair	58
Hysterectomy – Abdominal	60
Hysterectomy – Vaginal	
Prostatectomy – Radical	
Prostatectomy – Transurethral	66

Key Findings

- Patient mortality decreased significantly in 7 of the 26 treatment categories between 2002 and 2003 (in categories where two years of mortality data were available). The largest decline was in Heart Attack (Medical Management), where the mortality decreased from 14.4% in 2002 to 13.5% in 2003. No procedure or treatment group showed a significant increase in mortality.
- The mortality rate for all conditions reported for both 2002 and 2003 decreased significantly, dropping from 4.3% in 2002 to 4.1% in 2003.
- There were 54,610 readmissions for any reason in 2003 (for the categories covered in the report). These readmissions amounted to approximately \$1.7 billion in charges and 341,000 hospital days.
- The readmission rate for conditions reported for both 2002 and 2003 increased, rising from 18.1% in 2002 to 18.4% in 2003.
- There were 12,917 readmissions for a complication or infection in 2003 (for the categories covered in the report). These readmissions amounted to approximately \$530 million in charges and 98,000 hospital days.
- Statewide readmission rates for complication or infection in Stroke (Non-hemorrhagic) increased significantly, rising from 4.8% in 2002 to 5.4% in 2003. Statewide

- readmission rates for complication or infection for Infectious Pneumonia dropped significantly from 6.0% to 5.7%. No other procedure or treatment group showed a significant change in the readmission rate for complication or infection.
- Among the conditions reported, Stroke (Hemorrhagic) had the highest readmission rate for complication or infection at 7.5% and Hysterectomy (Vaginal) had the lowest rate at 1.8%.
- Between 2002 and 2003, there was a significant increase in the readmission rate for any reason in Stroke Non-hemorrhagic (13.9% in 2002 to 14.8% in 2003) and Congestive Heart Failure (25.5% in 2002 to 26.0% in 2003). No other procedure or treatment group showed a significant change in the readmission rate for any reason.
- There was wide variation in length of stay among hospitals. The condition with the most variation was Diabetes with Amputation, where hospitals' average length of stay ranged from 4.2 to 16.8 days after taking patient risk factors into account.
- Between 2002 and 2003, there were significant decreases in average length of stay for 7 of the 26 procedure or treatment groups (with two years of data available). There were also significant increases in 3 procedure or treatment groups.



Understanding this Report

Foreword

The Pennsylvania Health Care Cost Containment Council (PHC4) was established as an independent state agency by the General Assembly and the Governor of the Commonwealth of Pennsylvania in 1986. To help improve the quality and restrain the cost of health care, PHC4 promotes health care competition through the collection, analysis and public dissemination of uniform cost and qualityrelated information. Thanks to the vision of its General Assembly, Pennsylvania has begun to build a new health care marketplace where purchasers, consumers, providers, payors, and policy makers can make more informed decisions about the delivery of health care. This Hospital Performance Report is one of a series of public reports designed to achieve this goal. Information about additional treatment and surgical categories is posted on the PHC4 Web site at www.phc4.org.

What is the purpose of the report?

Before we make a major purchase, we normally familiarize ourselves with as much information as we can gather about the available products or services. By comparing what we can learn about the quality of the product as well as what will be charged for it, we decide on what we believe is the best quality product for the best possible price. It should be the same with health care services. Unfortunately, the information available to consumers and purchasers to make such decisions is limited and often not widely accessible. PHC4's Hospital Performance Report can help to fill that vacuum of information and assist consumers and purchasers in

making more informed health care decisions. This report can also serve as an aid to providers in highlighting additional opportunities for quality improvement and cost containment. It should not be used in emergency situations.

What is new in this report?

Clinical Conditions - This report now includes 29 conditions based on ICD-9-CM (International Classification of Diseases, Ninth Revision, Clinical Modification) codes, which specify the clinical reason(s) for a patient's hospitalization. Of the 29 code-based conditions, there are 19 diagnoses and 10 procedures. Descriptions of these conditions are on pages 8 and 9.

About this report

- This report covers inpatient hospital discharges during Federal Fiscal Year (FFY) 2003, which includes data from October 1, 2002 through September 30, 2003.
- This report is divided into three regional versions and is hospital-specific.
- All Pennsylvania general and most specialty general acute care hospitals, regardless of bed size, are included.
- The hospital names have been shortened in many cases for formatting purposes.
 Hospital names may be different today than during the time period covered in this report due to mergers and name changes. A list of changes can be found on the PHC4 Web site at www.phc4.org.



Where does the data come from?

Pennsylvania hospitals are required by law to submit certain information to PHC4. The data compiled for the purpose of this publication is reported as it was submitted to PHC4 by Pennsylvania hospitals. The data was subject to standard verification processes by PHC4. In addition, hospitals are required to submit data indicating in simple terms "how sick the patient was" or, in technical jargon, a "severity score." The data is then risk-adjusted.

Accounting for high-risk patients

Even though two patients may be admitted to the hospital with the same illness, there may be differences in the seriousness of their conditions. In order to report fair comparisons among hospitals, PHC4 uses a complex mathematical formula to "risk-adjust" the mortality, length of stay and readmission data, meaning that hospitals receive "extra credit" for treating patients that are more seriously ill or at a greater risk than others. Risk-adjusting the data is important because sicker patients may be more likely to die, stay in the hospital longer, or be readmitted.

A sophisticated patient risk classification system called Atlas Outcomes™ is used to collect clinical information about hospital patients and to predict each patient's chance of mortality and expected length of stay. Atlas Outcomes™ is a clinical information system developed by MediQual Systems, Inc.®, a business of Cardinal Health. This system is based on electronically available admit/discharge/transfer and laboratory data, as well as selected

clinical data abstracted from the patient record including EKG readings, vital signs, medical history, imaging, pathology and operative results. PHC4 also independently adjusts for other risk factors such as poverty rate or the presence of cancer in the patient population included in this report.

A comprehensive description of the risk-adjustment techniques used for this report can be found in the *Technical Notes* on PHC4's Web site at www.phc4.org.

What is measured in the report and why is it important?

PHC4's mission is to provide the public with information that will help to improve the quality of health care services while also providing opportunities to restrain costs. The measurement of quality in health care is not an exact science. There may be a number of ways to define quality; however, for the purposes of this report, six measures are suggested. With the exception of volume of cases, each of these measures has been adjusted for patient risk. (For more information, see the previous section entitled, Accounting for high-risk patients.)

• *Volume of Cases* – For each hospital, the number of cases for each condition, after exclusions, is reported. This can give a patient or a purchaser an idea of the experience each facility has in treating such patients. Studies have suggested that in at least some areas, the volume of cases treated by a physician or hospital can be a factor in the success of the treatment.

Information about additional treatment and surgical categories is posted on the Web site at www.phc4.org



The number of cases represents separate hospital admissions, not individual patients. A patient readmitted several times would be included each time in the number of cases. Outcome data are not reported for hospitals that had fewer than five cases evaluated for a measure; such low volume cannot be considered meaningful and, as such, the outcome data are not displayed. Not Reported appears in the table when this occurs.

Note: Small or specialty hospitals may report low volume due to the unique patient population they serve or geographic location.

• *Risk-Adjusted Mortality* – PHC4 has used risk-adjusted mortality statistics as a measure of quality since it began publishing reports in 1989. To determine the mortality rating, PHC4 compares the number of patients one could reasonably expect to die in a given hospital in a given condition with the actual number of deaths.

Understanding the Symbols

Symbols representing ratings for risk-adjusted mortality, readmissions, and length of stay outliers are displayed in the report. These symbols reflect a comparison of a hospital's actual rate and what is expected.

- Significantly higher than expected.
- O Not significantly different than expected.
- O Significantly lower than expected.

- *Risk-Adjusted Length of Stay* The length of time a patient stays in the hospital can reflect how successful the hospital is in providing treatment and has an impact on the resources used in delivering treatment.
- Risk-Adjusted Length of Stay Outliers Length of stay "outliers" are abnormally short or long hospitalizations – those individual hospitalizations where the difference between the actual and expected length of stay was in the top (long length of stay outliers) or bottom (short length of stay outliers) 5% of all statewide hospitalizations. They are the hospitalizations where the difference between the actual and expected length of stay was above or below the normal range for all hospitalizations in the state. For any one hospital, the outlier rate is the number of outliers divided by the total number of hospitalizations. Length of stay may be an important quality of care indicator; however, many factors affect length of stay, some of which are beyond the hospital's control. Abnormally short or long hospital stays may result from factors such as payor expectations, complications, clinical treatment advancements, or avoidable admissions due to inadequate health and social support in the community. Reported ratings should be interpreted cautiously and do not necessarily indicate high or low quality care.
- Risk-Adjusted Readmissions A readmission is defined as a subsequent acute care hospitalization, for any reason in any Pennsylvania hospital, where the admit



date is within 30 days of the discharge date of the original hospitalization. To determine the risk-adjusted readmission rating, PHC4 compares the number of patients one could reasonably expect to be readmitted in a given hospital in a given condition with the actual number of readmissions. The methodology was designed to limit planned readmissions; however, some may still be included. While some re-hospitalizations can be expected, high quality care may lessen the need for subsequent hospitalizations.

• Risk-Adjusted Readmissions for Complication/Infection — The risk-adjusted readmission rating (discussed above) takes into consideration all subsequent hospitalizations within 30 days of the discharge date of the original hospitalization. However, this measure includes only readmissions with a principal diagnosis of a complication/infection (see the Technical Notes on the PHC4 Web site, www.phc4.org, for a detailed description).

Other data issues

- Do Not Resuscitate Cases The mortality analysis includes Do Not Resuscitate (DNR) cases.
- Not all data is reported for all measures.
 For example, readmission rates are not reported for Heart Attack Medical Management because subsequent admissions are often planned.

Hospital charges

This report also includes the average hospital charge for each of the 29 code-based conditions. While charges are what the hospital reports on the billing form, they may not accurately represent the amount a hospital receives in payment for the services it delivers. Hospitals usually receive less in actual payments than the listed charge. However, charges are the only data compiled that reflect the relative cost of all services provided by hospitals. Consequently, hospital charges are used almost universally by those attempting to assess the costs of health care.

A look at the financial data submitted by hospitals to PHC4 can shed some light on the relationship between the amount hospitals charge or bill for services, and the amount they receive in Net Patient Revenue (NPR). According to PHC4's Hospital Financial Analysis 2003, Volume One, Pennsylvania hospitals received, on average statewide, \$.30 in NPR for every dollar that they charged in PA Fiscal Year 2003 (7/1/02 through 6/30/03).

Within the geographic area covered in this report, hospitals received, on average, \$.36 in NPR for every dollar charged. Broken down even further, hospitals within Southwestern Pennsylvania received, on average, \$.35 in NPR for every dollar charged, Northwestern Pennsylvania hospitals received an average of \$.39 on the dollar, and hospitals in the Southern Allegheny regions (Somerset, Johnstown, Altoona areas) received an average of \$.41 on the dollar.

These regional figures are aggregate only and cannot be applied to individual hospitals or



individual average charges for conditions to calculate actual payment figures. This is due to substantial variation in hospital charges from hospital to hospital and from insurance product line to product line. There is also substantial variation in actual payments that hospitals receive for specific services. Actual payments to hospitals are imposed by Medicare and Medicaid, or result from negotiations with insurance companies, other third-party payors, and even individual patients.

How to use the report

- Patients/Consumers can use this report as an aid in making decisions about where to seek treatment for the conditions detailed in this report. As with any health care decision, PHC4 urges the reader to use this report in conjunction with a physician or other health care provider when making a health care decision.
- Group Benefits Purchasers/Insurers
 can use this report as part of a process in
 determining where employees, subscribers, members, or participants should go for
 their health care.
- Health Care Providers can use this report as an aid in identifying opportunities for quality improvement and cost containment.

- **Policy Makers/Public Officials** can use this report to enhance their understanding of health care issues, to ask provocative questions, to raise public awareness of important issues and to help constituents identify quality health care options.
- All of the previously mentioned groups can use this information to raise important questions about why differences exist in the quality and efficiency of care.

This report can be used as a tool. It should not be used to generalize about the overall quality of care at a hospital, but instead to examine hospital performance in specific treatment categories. The measurement of quality is highly complex, and the information used to capture such measures is limited. A hospital death is frequently an unavoidable consequence of a patient's medical condition. Hospitals and physicians may do everything right and the patient can still die. However, the statistical methods used eliminate many of the clinical and medical differences among the patients in different hospitals, thereby allowing us to explore the real differences in the measures presented in this report. The pursuit of these issues can play an important and constructive role in raising the quality while restraining the cost of health care in the Commonwealth of Pennsylvania.



Non-compliant hospitals

Hospitals are required under Pennsylvania law (Act 14) to submit timely, accurate health care data to PHC4. PHC4, acting upon the advice of its Technical Advisory Group, a panel of physicians and other health care experts, has determined that hospitals missing the required UB-92 data or patient severity scores in excess of or equal to 10% overall are non-compliant with state law and are excluded from this report. These hospitals are listed below. Although hospitalization data specific to noncompliant hospitals is not shown in this report, these records have been included in the overall analysis for the measures included in this report, and thus are reflected in the statewide and regional totals.

Hospitals excluded from this report due to non-compliance

- Armstrong County Memorial
- Jefferson Regional
- Millcreek Community
- Tyrone



Code-Based Diagnosis Descriptions

Abnormal Heartbeat: Abnormal heart rate or rhythm including tachycardia, bradycardia, fibrillation, flutter and heart block. Does not include heart attack, congenital heart defects, or heart valve disorders.

Blood Clot in Extremities: Inflammation of a blood vessel with the formation of a thrombus (blood clot) in a deep or superficial vein involving the legs, arms, and other parts of the body. Includes deep vein thrombosis (DVT).

Blood Clot in Lung: The formation of a thrombus (blood clot) and/or infarction (damage or death) of the lung tissue. Often called pulmonary embolism or pulmonary infarct.

Chronic Obstructive Pulmonary Disease (COPD): Chronic lung disease where breathing is difficult due to airway narrowing, excess mucus production or inflammation. It is caused most frequently by bronchitis, asthma, or emphysema.

Congestive Heart Failure (CHF): Heart failure occurs when the heart loses its ability to pump enough blood through the body. Heart failure usually worsens over time as the heart gradually loses its pumping ability and works less efficiently, resulting in high blood pressure and fluid collection in the lungs.

Diabetes with Amputation: Includes patients who have diabetes and undergo an amputation of the arm, leg, or toe.

Diabetes – Medical Management: Includes patients hospitalized for control of blood sugar. Conditions include coma, high blood sugar crisis, and fluid imbalances. Kidney, eye, nerve, or blood vessel damage related to diabetes are included.

Heart Attack – Medical Management: A heart attack (myocardial infarction) occurs when there is blockage or obstruction in the blood vessels that supply oxygen to the heart muscle causing an infarction (damage or death) to an area of the heart.

Included are heart attack patients who were treated without a balloon (angioplasty) procedure or open heart surgery.

Intestinal Obstruction: Partial or complete blockage of the intestine often caused by scar tissue, tumors, twisting and kinking, or decreased blood supply that prevents the contents in the intestine from passing beyond the blockage.

Kidney Failure: Short and long-term kidney (renal) failure due to high blood pressure, heart disease, or damage to kidney tissue. Does not include dialysis or transplants.

Kidney and Urinary Tract Infections: Acute and chronic infections of the kidney and urinary tract. Does not include urinary stone or urinary symptoms such as frequency, bleeding, or pain.

Pneumonia – Aspiration: Inflammation of the lungs and bronchial tubes caused by inhaling foreign material, such as food, drink, vomit, or secretions from the mouth into the lungs. Does not include infectious pneumonia.

Pneumonia – Infectious: Simple pneumonia (inflammation of the lung) includes viral and bacterial pneumonia, as well as pleurisy, an inflammation of the membrane surrounding the lungs.

Respiratory Failure with Mechanical Ventilation: Failure of the lungs to support the exchange of essential gases (oxygen and carbon dioxide) making the use of mechanical ventilation necessary. A mechanical ventilator ("breathing machine") delivers oxygen through a tube placed in the mouth or nose into the trachea (windpipe). The breathing machine can be set to help or completely control breathing.

Respiratory Failure without Mechanical Ventilation: Inability of the lungs to support the exchange of essential gases (oxygen and carbon dioxide) without the need for mechanical ventilation.

Stomach and Intestinal Bleeding: Bleeding from ulcers or areas of inflammation in the stom-



ach, small or large intestine, rectum, or esophagus (muscular tube that connects the mouth to the stomach).

Septicemia: Also known as blood poisoning, is a system-wide infection of the patient's blood. Does not include post-operative or post-injury infections.

Stroke – Hemorrhagic: Stroke is a cardiovascular disease that affects the blood vessels supplying blood to the brain. In hemorrhagic strokes, a blood vessel in the brain breaks or ruptures and causes bleeding (hemorrhage) within or around the brain.

Stroke – Non-hemorrhagic: In ischemic (non-hemorrhagic) strokes, a blood clot blocks a blood vessel in the brain or an artery leading to the brain. This is the most common type of stroke. Transient ischemic attack (temporary stroke symptoms) is not included.

Code-Based Procedure Descriptions

Abdominal Aortic Aneurysm Repair: An abdominal aortic aneurysm (AAA) is a bulge in the aorta (the aorta is the main blood vessel coming from the heart that supplies blood to all organs) in the abdomen. Does not include endovascular (minimally invasive graft technique) repairs or ruptured aneurysm repairs.

Colorectal Procedures: The majority of colorectal procedures are performed in relation to the presence of cancer or diverticulitis (inflammation of part of the lower digestive tract). Does not include patients with abdominal trauma.

Gallbladder Removal – Laparoscopic: Cholecystectomy is the operation for removal of the gallbladder. Included are patients who underwent this type of surgery carried out with a laparoscope (microscopic camera) through 3 or 4 small incisions.

Gallbladder Removal - Open: Traditional gallbladder removal surgery that is carried out

through an incision in the right side of the upper abdomen.

Heart Attack – Angioplasty/Stent: Treatment (called percutaneous translumial coronary angioplasty or PTCA) of a heart attack using special balloons to open up obstructed arteries and increase blood flow to the heart. Often, a stent (a mesh tube) is inserted in the blocked or narrowed artery to open it wider and prevent renarrowing or recurring blockage. Does not include coronary artery bypass graft surgery (CABG).

Hip Fracture – Surgical Repair: Fracture ("broken bone") of the hip involves the top portion of the femur (thigh bone). Surgical repair includes inserting a pin, rod or screw into the bone to hold the fracture together for healing or may also include a partial or total hip joint replacement.

Hysterectomy – Abdominal: An operation, performed through an abdominal incision, to remove the uterus (womb) and sometimes the ovaries and fallopian tubes. This type of surgery is performed when vaginal or laparoscopic approaches are deemed inappropriate for a variety of conditions including female cancers, uterine fibroids, endometriosis, pelvic trauma, and uterine or vaginal prolapse.

Hysterectomy – Vaginal: Includes hysterectomy through a vaginal approach and those laparoscopically (use of microscopic camera) assisted. Includes hysterectomy performed for a variety of conditions such as female cancers, pelvic trauma, uterine fibroids, and endometriosis.

Prostatectomy – Radical: Radical prostatectomy is the surgical removal of the entire prostate. This type of surgery is usually performed when localized cancer is present.

Prostatectomy – Transurethral: This type of surgery involves the surgical removal of part of the prostate gland and is usually done to relieve urinary symptoms caused by benign (non-cancerous) enlargement of the prostate.

Abnormal Heartbeat

				Outlier Cases				Readmi		
			Length	Short Lei	ngth of Stay	Long Ler	ngth of Stay	For	For	_
Hospital	Cases	Mortality Rating	of Stay	%	Rating	%	Rating	Any Reason	Complication or Infection	Average Charge
Aliquippa Community	35	·	3.8	5.7	·	8.6	0	·	0	\$13,961
Alle-Kiski	322	0	3.3	5.7	0	1.6	0	0	·	\$16,769
Allegheny General	501	·	3.5	6.1	0	3.4	0	·	·	\$18,644
Altoona	295	·	3.2	10.7	•	2.7	0	·	·	\$14,325
Bon Secours Holy Family	108	0	3.3	7.5	0	4.7	0	0	·	\$8,992
Bradford Regional	94	·	3.5	8.5	0	3.2	0	·	·	\$12,868
Brookville	72	0	2.4	12.5	•	0.0	0	0	0	\$6,815
Brownsville General	64	0	3.1	15.6	•	3.1	0	0	0	\$9,996
Butler Memorial	416	0	3.5	3.9	0	3.9	0	0	0	\$9,784
Canonsburg General	131	0	3.6	9.2	•	3.1	0	0	0	\$15,346
Charles Cole Memorial	58	0	3.2	5.2	0	1.7	0	·	0	\$9,105
Clarion	83	0	2.8	7.4	0	0.0	0	0	0	\$7,983
Clearfield	135	0	3.5	4.5	0	1.5	0	·	0	\$11,065
Conemaugh Valley Memorial	330	0	3.7	4.3	0	3.7	0	·	0	\$16,802
Corry Memorial	32	0	2.5	0.0	0	0.0	0	0	·	\$11,728
DuBois Regional	205	0	3.0	8.8	•	2.4	0	·	0	\$10,785
Elk Regional	78	0	2.7	13.2	•	0.0	0	0	·	\$15,657
Ellwood City	55	·	3.8	1.9	0	0.0	0	·	·	\$9,564
Forbes Regional	326	0	3.7	3.7	0	5.6	0	0	·	\$15,305
Frick	129	0	3.6	5.5	0	2.4	0	·	0	\$11,035
Greene County Memorial	66	·	2.6	1.5	0	0.0	0	·	·	\$7,560
Hamot	412	0	3.4	11.0	•	5.6	0	0	·	\$16,514
Highlands	51	0	2.8	2.0	0	2.0	0	0	·	\$8,468
Indiana Regional	194	·	3.3	4.7	0	2.6	0	0	·	\$12,408
Jameson Memorial	259	·	3.1	6.9	0	1.5	0	0	·	\$11,397
Kane Community	36	0	3.0	5.9	0	2.9	0	0	·	\$9,301
Latrobe Area	275	0	3.6	5.2	0	3.7	0	0	·	\$14,490
Magee-Womens	1	NR	NR	NR	NR	NR	NR	NR	NR	NR
Meadville	150	·	3.2	3.4	0	3.4	0	0	·	\$9,303
Medical Center Beaver	370	·	3.8	3.3	·	3.0	0	0	0	\$10,910
Mercy Jeannette	148	·	3.7	5.4	·	2.0	0	·	0	\$12,607
Mercy Pittsburgh	400	·	4.2	2.3	0	7.8	•	•	0	\$18,543
Mercy Providence	41	·	4.3	2.4	·	2.4	0	·	0	\$16,525

- Significantly higher than expected.
- O Not significantly different than expected.
- O Significantly lower than expected.
- NR Not reported. Had fewer than five cases evaluated.

Abnormal Heartbeat

					Outlier	Cases		Readmi	ssion Rating	
			Length	Short Lei	ngth of Stay	Long Ler	igth of Stay	For	For	
Hospital	Cases	Mortality Rating	of Stay	%	Rating	%	Rating	Any Reason	Complication or Infection	Average Charge
Meyersdale Community	8	·	3.1	12.5	·	0.0	0	0	0	\$9,296
Miners	22	0	2.4	13.6	0	0.0	0	0	·	\$11,341
Monongahela Valley	297	·	4.3	2.7	0	5.7	0	•	·	\$17,523
Monsour	40	\odot	5.6	0.0	\odot	7.5	0	•	\odot	\$16,714
Nason	55	\odot	2.9	3.8	\odot	1.9	0	\odot	·	\$8,719
Ohio Valley General	139	0	3.4	2.2	0	3.6	0	0	·	\$13,893
Punxsutawney Area	57	·	3.2	7.0	0	0.0	0	0	·	\$8,735
Saint Vincent Health	456	0	3.5	4.9	0	2.9	0	0	0	\$25,166
Sewickley Valley	241	•	3.0	4.7	0	1.3	0	0	0	\$10,515
Sharon Regional	241	0	3.7	4.2	0	3.8	0	0	0	\$13,883
Somerset Center Health	129	·	3.4	7.1	0	4.0	0	0	·	\$10,480
St Clair Memorial	406	·	3.7	4.5	0	4.5	0	0	·	\$12,899
Suburban General/Pgh	117	0	3.7	6.0	0	4.3	0	0	0	\$15,308
Titusville Area	39	0	2.7	10.3	0	0.0	0	0	0	\$7,425
Uniontown	227	0	3.6	4.9	0	3.1	0	0	0	\$9,004
United Community	81	0	3.5	8.6	0	6.2	0	0	0	\$11,983
UPMC Bedford	79	0	2.5	19.0	•	1.3	0	0	•	\$8,547
UPMC Braddock	134	•	3.8	3.8	\odot	3.8	0	\odot	·	\$12,109
UPMC Horizon	174	\odot	3.3	8.1	\odot	3.5	0	·	·	\$11,361
UPMC Lee Regional	223	0	3.3	7.8	0	4.1	0	0	0	\$12,006
UPMC McKeesport	231	\odot	4.1	3.9	\odot	5.2	0	\odot	\odot	\$13,461
UPMC Northwest	164	\odot	3.0	9.3	•	0.0	0	\odot	·	\$9,123
UPMC Passavant	409	0	3.5	4.9	0	2.7	0	0	·	\$17,022
UPMC Presby Shadyside	977	\odot	3.9	3.9	\odot	4.7	\odot	\odot	\odot	\$21,242
UPMC South Side	158	\odot	4.3	1.9	\odot	6.4	0	\odot	O	\$16,703
UPMC St Margaret	307	0	3.4	5.7	0	4.0	0	0	0	\$14,837
Warren General	75	\odot	3.8	9.3	\odot	6.7	0	\odot	·	\$14,023
Washington	340	0	3.5	6.6	0	4.2	0	0	·	\$15,612
Western Pennsylvania	427	·	3.7	2.6	0	4.0	0	·	0	\$18,151
Westmoreland Regional	417	·	3.6	4.1	0	4.3	0	·	0	\$14,506
Windber	49	·	2.5	10.4	0	0.0	0	·	0	\$9,545
Western Pennsylvania	13,462		3.5	5.4		3.6				\$15,087
TOTAL: Statewide	40,201		3.6	5.0		5.0				\$23,677



 \odot Not significantly different than expected.

O Significantly lower than expected.

NR Not reported. Had fewer than five cases evaluated.

Blood Clot in Extremities

Outlier Cases

		Mortality	Length of	Short Le	ngth of Stay	Long Ler	igth of Stay	Average
Hospital	Cases	Mortality Rating	Stay	%	Rating	%	Rating	Charge
Aliquippa Community	19	0	5.0	0.0	0	5.3	0	\$5,092
Alle-Kiski	68	0	4.6	7.4	0	2.9	0	\$7,641
Allegheny General	91	0	4.2	11.1	•	6.7	0	\$11,109
Altoona	66	0	3.8	7.7	0	1.5	0	\$6,258
Bon Secours Holy Family	23	0	5.8	0.0	·	17.4	•	\$6,710
Bradford Regional	32	0	4.1	6.5	0	0.0	0	\$4,941
Brookville	24	0	4.3	0.0	0	0.0	0	\$4,919
Brownsville General	19	0	6.0	0.0	0	5.3	0	\$6,790
Butler Memorial	77	0	4.8	3.9	·	2.6	·	\$6,592
Canonsburg General	37	0	4.8	5.4	·	0.0	0	\$8,049
Charles Cole Memorial	25	0	4.8	8.0	\odot	12.0	\odot	\$5,105
Clarion	34	·	3.7	2.9	·	0.0	·	\$3,870
Clearfield	19	·	4.5	0.0	\odot	5.3	·	\$5,661
Conemaugh Valley Memorial	155	0	3.9	3.9	·	3.2	0	\$7,293
Corry Memorial	14	0	4.9	7.1	\odot	0.0	0	\$5,950
DuBois Regional	27	0	4.3	7.4	\odot	3.7	\odot	\$7,877
Elk Regional	16	·	4.3	0.0	\odot	0.0	·	\$4,255
Ellwood City	25	0	4.7	4.2	·	8.3	0	\$5,199
Forbes Regional	92	0	4.6	1.1	·	2.2	0	\$8,148
Frick	45	0	4.8	2.2	0	6.7	0	\$6,384
Greene County Memorial	22	0	3.9	13.6	0	4.5	0	\$4,408
Hamot	49	·	4.2	4.2	·	4.2	·	\$7,650
Highlands	12	·	4.5	8.3	\odot	0.0	·	\$3,995
Indiana Regional	57	·	4.6	0.0	·	3.6	·	\$5,392
Jameson Memorial	59	0	5.6	3.4	\odot	5.1	\odot	\$6,402
Kane Community	13	0	4.4	15.4	\odot	7.7	\odot	\$5,474
Latrobe Area	35	·	3.1	8.6	·	2.9	·	\$6,123
Magee-Womens	4	NR	NR	NR	NR	NR	NR	NR
Meadville	32	0	4.7	0.0	0	0.0	·	\$5,053
Medical Center Beaver	79	0	5.2	0.0	0	7.6	·	\$6,858
Mercy Jeannette	26	0	5.3	3.8	0	7.7	·	\$7,279
Mercy Pittsburgh	53	·	5.4	1.9	·	13.2	•	\$12,286
Mercy Providence	8	·	6.2	0.0	·	25.0	·	\$8,180

- Significantly higher than expected.
- O Not significantly different than expected.
- O Significantly lower than expected.
- NR Not reported. Had fewer than five cases evaluated.

Blood Clot in Extremities

Outlier Cases

								1
		Mortality	Length of	Short Le	ngth of Stay	Long Ler	igth of Stay	Average
Hospital	Cases	Rating	Stay	%	Rating	%	Rating	Charge
Meyersdale Community	10	·	4.4	0.0	\odot	0.0	\odot	\$5,090
Miners	8	0	4.2	0.0	0	0.0	0	\$5,249
Monongahela Valley	68	0	5.3	0.0	0	13.4	•	\$8,308
Monsour	13	0	5.7	0.0	0	16.7	0	\$13,355
Nason	11	0	3.9	9.1	0	9.1	0	\$3,778
Ohio Valley General	26	0	3.8	0.0	0	3.8	0	\$5,937
Punxsutawney Area	13	0	6.0	0.0	0	0.0	0	\$4,050
Saint Vincent Health	64	0	3.9	11.1	•	1.6	0	\$12,868
Sewickley Valley	52	0	3.8	5.8	0	3.8	0	\$8,278
Sharon Regional	42	0	4.0	0.0	0	2.4	0	\$6,414
Somerset Center Health	27	0	4.8	0.0	0	7.4	0	\$5,951
St Clair Memorial	75	0	4.4	4.1	0	5.4	0	\$8,053
Suburban General/Pgh	32	0	4.7	6.3	0	12.5	0	\$10,547
Titusville Area	10	0	3.1	0.0	0	0.0	0	\$3,042
Uniontown	46	0	4.8	4.4	0	8.9	0	\$6,020
United Community	24	0	4.4	4.3	0	4.3	0	\$5,799
UPMC Bedford	20	0	3.2	10.0	0	0.0	0	\$4,314
UPMC Braddock	34	0	4.2	14.7	•	5.9	0	\$6,336
UPMC Horizon	65	0	4.5	7.8	0	3.1	0	\$5,885
UPMC Lee Regional	44	0	4.6	2.3	0	2.3	0	\$6,561
UPMC McKeesport	39	0	4.1	10.3	0	2.6	0	\$8,308
UPMC Northwest	29	0	3.6	10.3	0	3.4	0	\$4,613
UPMC Passavant	82	0	4.1	4.9	·	6.1	0	\$8,918
UPMC Presby Shadyside	161	0	4.2	5.0	0	6.8	0	\$15,298
UPMC South Side	35	0	5.0	2.9	0	5.7	0	\$8,985
UPMC St Margaret	70	0	4.7	5.7	0	1.4	0	\$9,572
Warren General	24	0	5.3	0.0	0	0.0	0	\$6,749
Washington	73	0	4.0	5.5	·	2.7	0	\$7,255
Western Pennsylvania	81	0	4.5	2.5	0	6.2	0	\$13,791
Westmoreland Regional	77	0	4.8	2.6	0	1.3	0	\$7,304
Windber	23	0	3.7	4.3	\odot	0.0	\odot	\$4,629
Western Pennsylvania	2,952		4.5	4.5		4.7		\$7,851
TOTAL: Statewide	7,904		4.4	5.0		5.0		\$12,779



 \odot Not significantly different than expected.

O Significantly lower than expected.

NR Not reported. Had fewer than five cases evaluated.

Blood Clot in Lung

Outlier Cases

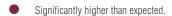
Hospital Value (Pasting) Length (Pasting) Short Levit (Stay) Rating (Stay) Ra	_		04000	- Outilioi					
Hospital Cases Rating' Stay % Rating % Rating Aliquippa Community 4 NR NR <th>/ Average</th> <th>gth of Stay</th> <th>Long Len</th> <th>gth of Stay</th> <th>Short Len</th> <th>-</th> <th>Mortality</th> <th></th> <th></th>	/ Average	gth of Stay	Long Len	gth of Stay	Short Len	-	Mortality		
Alle-Kiski 54 O 5.9 5.9 O 2.0 O Allegheny General 88 O 5.6 8.1 O 8.1 O Altoona 44 O 5.5 9.8 O 7.3 O Broscours Holy Family 9 O 6.8 0.0 O 11.1 O Brodford Regional 16 O 5.2 0.0 O 0.0 O Brownsville General 5 O 7.9 0.0 O 20.0 O Butler Memorial 27 O 6.6 0.0 O 3.8 O Canonsburg General 12 O 6.6 9.1 O 27.3 • Charles Cole Memorial 7 O 5.3 0.0 O 0.0 O Clarion 20 4.4 20.0 • 5.0 O O Clarion 20 4.4 20.0 •	Charge	Rating	%	Rating	%			Cases	Hospital
Allegheny General 88 ○ 5.6 8.1 ○ 8.1 ○ Altoona 44 ○ 5.5 9.8 ○ 7.3 ○ Bon Secours Holy Family 9 ○ 6.8 0.0 ○ 11.1 ○ Bradford Regional 16 ○ 5.2 0.0 ○ 0.0 ○ Brownsville General 5 ○ 7.9 0.0 ○ 20.0 ○ Butler Memorial 27 ○ 6.6 0.0 ○ 3.8 ○ Canonsburg General 12 ○ 6.6 9.1 ○ 27.3 ● Charles Cole Memorial 7 ○ 5.3 0.0 ○ 0.0 ○ Clarion 20 ○ 4.4 20.0 ● 5.0 ○ Clarion 20 ○ 4.4 20.0 ● 5.0 ○ Clarion 20 ○ 4.4 20.0	NR	NR	NR	NR	NR	NR	NR	4	Aliquippa Community
Altoona 44 ○ 5.5 9.8 ○ 7.3 ○ Bon Secours Holy Family 9 ○ 6.8 0.0 ○ 11.1 ○ Bradford Regional 16 ○ 5.2 0.0 ○ 0.0 ○ Brownsville 27 ○ 5.4 0.0 ○ 3.8 ○ Brownsville General 5 ○ 7.9 0.0 ○ 20.0 ○ Butler Memorial 27 ○ 6.6 0.0 ○ 3.8 ○ Canonsburg General 12 ○ 6.6 9.1 ○ 27.3 ● Charles Cole Memorial 7 ○ 5.3 0.0 ○ 0.0 ○ Clarion 20 ○ 4.4 20.0 ● 5.0 ○ Clarion 20 ○ 4.4 20.0 ● 5.0 ○ Clarion 20 ○ 4.4 20.0 <t< td=""><td>\$14,779</td><td>0</td><td>2.0</td><td>0</td><td>5.9</td><td>5.9</td><td>·</td><td>54</td><td>Alle-Kiski</td></t<>	\$14,779	0	2.0	0	5.9	5.9	·	54	Alle-Kiski
Bon Secours Holy Family 9 ○ 6.8 0.0 ○ 11.1 ○ Bradford Regional 16 ○ 5.2 0.0 ○ 0.0 ○ Brownsville 27 ○ 5.4 0.0 ○ 3.8 ○ Brownsville General 5 ○ 7.9 0.0 ○ 20.0 ○ Butler Memorial 27 ○ 6.6 0.0 ○ 3.8 ○ Canonsburg General 12 ○ 6.6 9.1 ○ 27.3 ● Charles Cole Memorial 7 ○ 5.3 0.0 ○ 0.0 ○ Clarion 20 4.4 20.0 ● 5.0 ○ Clarion 20 4.4 20.0 ● 5.0 ○ Clarion 20 4.4 20.0 ● 0.0 ○ Clarion 20 4.4 20.0 ● 0.0 ○	\$19,816	0	8.1	0	8.1	5.6	·	88	Allegheny General
Bradford Regional 16 ○ 5.2 0.0 ○ 0.0 ○ Brookville 27 ○ 5.4 0.0 ○ 3.8 ○ Brownsville General 5 ○ 7.9 0.0 ○ 20.0 ○ Butler Memorial 27 ○ 6.6 0.0 ○ 3.8 ○ Canonsburg General 12 ○ 6.6 9.1 ○ 27.3 ● Charles Cole Memorial 7 ○ 5.3 0.0 ○ 0.0 ○ Clarion 20 ○ 4.4 20.0 ● 5.0 ○ Clarion 20 ○ 4.4 20.0 ● 5.0 ○ Clarion 20 ○ 4.4 20.0 ● 5.0 ○ Clarion 20 ○ 4.4 20.0 ● 0.0 ○ Clarion 20 ○ 4.4 20.0 ●	\$12,200	0	7.3	0	9.8	5.5	· ·	44	Altoona
Brookville 27 ○ 5.4 0.0 ○ 3.8 ○ Brownsville General 5 ○ 7.9 0.0 ○ 20.0 ○ Butler Memorial 27 ○ 6.6 0.0 ○ 3.8 ○ Canonsburg General 12 ○ 6.6 9.1 ○ 27.3 ● Charles Cole Memorial 7 ○ 5.3 0.0 ○ 0.0 ○ Clarion 20 ○ 4.4 20.0 ● 5.0 ○ Clearfield 16 ○ 6.0 0.0 ○ 0.0 ○ Conemaugh Valley Memorial 63 ○ 5.7 8.1 ○ 3.2 ○ Corry Memorial 2 NR	\$14,639	0	11.1	0	0.0	6.8	· ·	9	Bon Secours Holy Family
Brownsville General 5 ○ 7.9 0.0 ○ 20.0 ○ Butler Memorial 27 ○ 6.6 0.0 ○ 3.8 ○ Canonsburg General 12 ○ 6.6 9.1 ○ 27.3 ● Charles Cole Memorial 7 ○ 5.3 0.0 ○ 0.0 ○ Clarion 20 ○ 4.4 20.0 ● 5.0 ○ Clearlield 16 ○ 6.0 0.0 ○ 0.0 ○ Conemaugh Valley Memorial 63 ○ 5.7 8.1 ○ 3.2 ○ Corry Memorial 2 NR	\$9,009	0	0.0	0	0.0	5.2	· ·	16	Bradford Regional
Butler Memorial 27 ○ 6.6 0.0 ○ 3.8 ○ Canonsburg General 12 ○ 6.6 9.1 ○ 27.3 ● Charles Cole Memorial 7 ○ 5.3 0.0 ○ 0.0 ○ Clarion 20 ○ 4.4 20.0 ● 5.0 ○ Clearfield 16 ○ 6.0 0.0 ○ 0.0 ○ Conemaugh Valley Memorial 63 ○ 5.7 8.1 ○ 3.2 ○ Corry Memorial 2 NR	\$8,952	0	3.8	0	0.0	5.4	·	27	Brookville
Canonsburg General 12 ○ 6.6 9.1 ○ 27.3 ● Charles Cole Memorial 7 ○ 5.3 0.0 ○ 0.0 ○ Clarion 20 ○ 4.4 20.0 ● 5.0 ○ Clearfield 16 ○ 6.0 0.0 ○ 0.0 ○ Conemaugh Valley Memorial 63 ○ 5.7 8.1 ○ 3.2 ○ Corry Memorial 2 NR NR </td <td>\$11,572</td> <td>0</td> <td>20.0</td> <td>0</td> <td>0.0</td> <td>7.9</td> <td>·</td> <td>5</td> <td>Brownsville General</td>	\$11,572	0	20.0	0	0.0	7.9	·	5	Brownsville General
Charles Cole Memorial 7 ○ 5.3 0.0 ○ 0.0 ○ Clarion 20 ○ 4.4 20.0 ● 5.0 ○ Clearfield 16 ○ 6.0 0.0 ○ 0.0 ○ Conemaugh Valley Memorial 63 ○ 5.7 8.1 ○ 3.2 ○ Corry Memorial 2 NR	\$12,221	0	3.8	0	0.0	6.6	· ·	27	Butler Memorial
Clarion 20 ○ 4.4 20.0 ● 5.0 ○ Clearfield 16 ○ 6.0 0.0 ○ 0.0 ○ Cornemaugh Valley Memorial 63 ○ 5.7 8.1 ○ 3.2 ○ Corry Memorial 2 NR NR NR NR NR NR DuBois Regional 10 ● 5.3 0.0 ○ 0.0 ○ Elk Regional 9 ○ 4.5 0.0 ○ 0.0 ○ Ellwood City 10 ○ 6.9 0.0 ○ 0.0 ○ Frick 24 ○ 6.9 0.0 ○ 16.7 ● Greene County Memorial 5 ○ 4.4 20.0 ○ 0.0 ○ Hamot 58 ○ 6.9 0.0 ○ 3.6 ○ Highlands 3 NR NR NR NR <t< td=""><td>\$17,506</td><td>•</td><td>27.3</td><td>0</td><td>9.1</td><td>6.6</td><td>·</td><td>12</td><td>Canonsburg General</td></t<>	\$17,506	•	27.3	0	9.1	6.6	·	12	Canonsburg General
Clearfield 16 ⊙ 6.0 0.0 ⊙ 0.0 ⊙ Conemaugh Valley Memorial 63 ⊙ 5.7 8.1 ⊙ 3.2 ⊙ Corry Memorial 2 NR	\$6,818	0	0.0	0	0.0	5.3	·	7	Charles Cole Memorial
Conemaugh Valley Memorial 63 ○ 5.7 8.1 ○ 3.2 ○ Corry Memorial 2 NR	\$7,772	0	5.0	•	20.0	4.4	·	20	Clarion
Corry Memorial 2 NR O	\$12,647	0	0.0	0	0.0	6.0	·	16	Clearfield
DuBois Regional 10 ● 5.3 0.0 ○ 0.0 ○ Elk Regional 9 ○ 4.5 0.0 ○ 0.0 ○ Ellwood City 10 ○ 6.9 0.0 ○ 0.0 ○ Forbes Regional 41 ○ 5.8 7.7 ○ 0.0 ○ Frick 24 ○ 6.9 0.0 ○ 16.7 ● Greene County Memorial 5 ○ 4.4 20.0 ○ 0.0 ○ Hamot 58 ○ 6.9 0.0 ○ 3.6 ○ Highlands 3 NR NR NR NR NR NR Indiana Regional 38 ○ 5.8 0.0 ○ 5.3 ○ Jameson Memorial 50 ○ 6.6 2.1 ○ 8.3 ○ Kane Community 3 NR NR NR NR	\$14,482	0	3.2	0	8.1	5.7	·	63	Conemaugh Valley Memorial
Elk Regional 9 ○ 4.5 0.0 ○ 0.0 ○ Ellwood City 10 ○ 6.9 0.0 ○ 0.0 ○ Forbes Regional 41 ○ 5.8 7.7 ○ 0.0 ○ Frick 24 ○ 6.9 0.0 ○ 16.7 ● Greene County Memorial 5 ○ 4.4 20.0 ○ 0.0 ○ Hamot 58 ○ 6.9 0.0 ○ 3.6 ○ Highlands 3 NR NR NR NR NR NR Indiana Regional 38 ○ 5.8 0.0 ○ 5.3 ○ Jameson Memorial 50 ○ 6.6 2.1 ○ 8.3 ○ Kane Community 3 NR NR NR NR NR NR Latrobe Area 45 ○ 5.1 6.7 ○ <t< td=""><td>NR</td><td>NR</td><td>NR</td><td>NR</td><td>NR</td><td>NR</td><td>NR</td><td>2</td><td>Corry Memorial</td></t<>	NR	NR	NR	NR	NR	NR	NR	2	Corry Memorial
Ellwood City 10 ○ 6.9 0.0 ○ 0.0 ○ Forbes Regional 41 ○ 5.8 7.7 ○ 0.0 ○ Frick 24 ○ 6.9 0.0 ○ 16.7 ● Greene County Memorial 5 ○ 4.4 20.0 ○ 0.0 ○ Hamot 58 ○ 6.9 0.0 ○ 3.6 ○ Highlands 3 NR NR NR NR NR NR Indiana Regional 38 ○ 5.8 0.0 ○ 5.3 ○ Jameson Memorial 50 ○ 6.6 2.1 ○ 8.3 ○ Kane Community 3 NR NR NR NR NR NR Latrobe Area 45 ○ 5.1 6.7 ○ 2.2 ○ Magee-Womens 15 ○ 4.9 14.3 ○	\$10,959	0	0.0	0	0.0	5.3	•	10	DuBois Regional
Forbes Regional 41 ⊙ 5.8 7.7 ⊙ 0.0 ⊙ Frick 24 ⊙ 6.9 0.0 ⊙ 16.7 ● Greene County Memorial 5 ⊙ 4.4 20.0 ⊙ 0.0 ⊙ Hamot 58 ⊙ 6.9 0.0 ⊙ 3.6 ⊙ Highlands 3 NR NR NR NR NR NR Indiana Regional 38 ⊙ 5.8 0.0 ⊙ 5.3 ⊙ Jameson Memorial 50 ⊙ 6.6 2.1 ⊙ 8.3 ⊙ Kane Community 3 NR NR NR NR NR NR Latrobe Area 45 ⊙ 5.1 6.7 ⊙ 2.2 ⊙ Meadville 30 ⊙ 6.5 0.0 ⊙ 10.3 ⊙	\$7,428	0	0.0	0	0.0	4.5	·	9	Elk Regional
Frick 24 ○ 6.9 0.0 ○ 16.7 ● Greene County Memorial 5 ○ 4.4 20.0 ○ 0.0 ○ Hamot 58 ○ 6.9 0.0 ○ 3.6 ○ Highlands 3 NR	\$11,270	0	0.0	0	0.0	6.9	·	10	Ellwood City
Greene County Memorial 5 ○ 4.4 20.0 ○ 0.0 ○ Hamot 58 ○ 6.9 0.0 ○ 3.6 ○ Highlands 3 NR NR NR NR NR NR Indiana Regional 38 ○ 5.8 0.0 ○ 5.3 ○ Jameson Memorial 50 ○ 6.6 2.1 ○ 8.3 ○ Kane Community 3 NR NR NR NR NR NR Latrobe Area 45 ○ 5.1 6.7 ○ 2.2 ○ Magee-Womens 15 ○ 4.9 14.3 ○ 0.0 ○ Meadville 30 ○ 6.5 0.0 ○ 10.3 ○	\$13,598	0	0.0	0	7.7	5.8	·	41	Forbes Regional
Hamot 58 ⊙ 6.9 0.0 ⊙ 3.6 ⊙ Highlands 3 NR	\$12,129	•	16.7	0	0.0	6.9	·	24	Frick
Highlands 3 NR	\$7,709	0	0.0	0	20.0	4.4	·	5	Greene County Memorial
Indiana Regional 38 ⊙ 5.8 0.0 ⊙ 5.3 ⊙ Jameson Memorial 50 ⊙ 6.6 2.1 ⊙ 8.3 ⊙ Kane Community 3 NR NR NR NR NR NR NR Latrobe Area 45 ⊙ 5.1 6.7 ⊙ 2.2 ⊙ Magee-Womens 15 ⊙ 4.9 14.3 ⊙ 0.0 ⊙ Meadville 30 ⊙ 6.5 0.0 ⊙ 10.3 ⊙	\$17,186	0	3.6	0	0.0	6.9	·	58	Hamot
Jameson Memorial 50 ⊙ 6.6 2.1 ⊙ 8.3 ⊙ Kane Community 3 NR NR <t< td=""><td>NR</td><td>NR</td><td>NR</td><td>NR</td><td>NR</td><td>NR</td><td>NR</td><td>3</td><td>Highlands</td></t<>	NR	NR	NR	NR	NR	NR	NR	3	Highlands
Kane Community 3 NR	\$11,209	0	5.3	0	0.0	5.8	·	38	Indiana Regional
Latrobe Area 45 ⊙ 5.1 6.7 ⊙ 2.2 ⊙ Magee-Womens 15 ⊙ 4.9 14.3 ⊙ 0.0 ⊙ Meadville 30 ⊙ 6.5 0.0 ⊙ 10.3 ⊙	\$11,051	0	8.3	0	2.1	6.6	·	50	Jameson Memorial
Magee-Womens 15 ⊙ 4.9 14.3 ⊙ 0.0 ⊙ Meadville 30 ⊙ 6.5 0.0 ⊙ 10.3 ⊙	NR	NR	NR	NR	NR	NR	NR	3	Kane Community
Meadville 30 ⊙ 6.5 0.0 ⊙ 10.3 ⊙	\$11,128	0	2.2	0	6.7	5.1	·	45	Latrobe Area
	\$14,406	0	0.0	0	14.3	4.9	·	15	Magee-Womens
Medical Center Pegyer 50 0 66 00 0 00 0	\$9,484	0	10.3	0	0.0	6.5	·	30	Meadville
ivieuicai deillei deavei 50 0.0 0.0 0.0 8.0	\$10,755	0	8.6	·	0.0	6.6	·	58	Medical Center Beaver
Mercy Jeannette 19 ⊙ 5.7 10.5 ⊙ 0.0 ⊙	\$10,018	· ·	0.0	0	10.5	5.7	·	19	Mercy Jeannette
Mercy Pittsburgh 43 ⊙ 8.1 0.0 ⊙ 20.0 ●	\$21,781	•	20.0	0	0.0	8.1	·	43	Mercy Pittsburgh
Mercy Providence 17 ⊙ 4.4 14.3 ⊙ 0.0 ⊙	\$11,541	0	0.0	0	14.3	4.4	·	17	Mercy Providence

- Significantly higher than expected.
- O Not significantly different than expected.
- O Significantly lower than expected.
- NR Not reported. Had fewer than five cases evaluated.

Blood Clot in Lung

Outlier Cases

		Mortality	Length of	Short Lei	ngth of Stay	Long Len	gth of Stay	Avorogo
Hospital	Cases	Rating	Stay	%	Rating	%	Rating	Average Charge
Meyersdale Community	0	NR	NR	NR	NR	NR	NR	NR
Miners	7	0	5.1	0.0	0	0.0	0	\$10,980
Monongahela Valley	18	0	7.0	0.0	0	12.5	0	\$17,294
Monsour	1	NR	NR	NR	NR	NR	NR	NR
Nason	3	NR	NR	NR	NR	NR	NR	NR
Ohio Valley General	16	0	5.6	0.0	0	0.0	0	\$11,909
Punxsutawney Area	8	0	7.8	0.0	0	25.0	0	\$9,213
Saint Vincent Health	59	0	6.4	3.4	0	1.7	0	\$29,714
Sewickley Valley	33	0	5.3	3.1	0	0.0	0	\$10,890
Sharon Regional	14	0	4.8	0.0	0	0.0	0	\$9,924
Somerset Center Health	9	0	5.8	0.0	0	12.5	0	\$13,571
St Clair Memorial	73	0	6.4	4.3	0	5.7	0	\$14,379
Suburban General/Pgh	10	0	6.4	0.0	0	10.0	0	\$14,653
Titusville Area	10	0	5.8	12.5	0	0.0	0	\$7,357
Uniontown	30	0	6.8	0.0	0	10.0	0	\$8,212
United Community	8	0	6.3	0.0	0	0.0	0	\$13,112
UPMC Bedford	12	0	4.4	16.7	0	0.0	0	\$9,235
UPMC Braddock	10	0	5.3	10.0	0	0.0	0	\$14,564
UPMC Horizon	23	0	5.4	4.5	0	4.5	0	\$9,462
UPMC Lee Regional	36	0	5.6	5.7	0	0.0	0	\$11,484
UPMC McKeesport	11	0	8.0	0.0	0	30.0	•	\$18,932
UPMC Northwest	29	0	4.8	10.7	0	0.0	0	\$8,169
UPMC Passavant	77	0	5.6	5.3	0	2.6	0	\$18,315
UPMC Presby Shadyside	160	0	5.6	6.3	0	4.4	0	\$26,593
UPMC South Side	11	0	7.1	0.0	0	9.1	0	\$18,029
UPMC St Margaret	51	0	5.8	5.9	0	0.0	0	\$15,776
Warren General	6	0	6.6	0.0	0	0.0	0	\$13,108
Washington	14	0	5.2	7.1	0	0.0	0	\$14,124
Western Pennsylvania	76	0	5.5	6.8	0	5.5	0	\$21,568
Westmoreland Regional	24	0	5.7	0.0	0	0.0	0	\$12,824
Windber	16	0	5.9	0.0	0	0.0	0	\$14,244
Western Pennsylvania	1,862		5.9	4.4		5.1		\$15,366
TOTAL: Statewide	5,229		5.9	5.0		5.0		\$21,789



 \odot Not significantly different than expected.

O Significantly lower than expected.

NR Not reported. Had fewer than five cases evaluated.

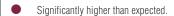
Chronic Obstructive Pulmonary Disease (COPD)

			Outlier Cases					Readmi		
			Length	Short Lei	ngth of Stay	Long Len	gth of Stay	For	For	
Hospital	Cases	Mortality Rating	of Stay	%	Rating	%	Rating	Any Reason	Complication or Infection	Average Charge
Aliquippa Community	57	·	4.6	3.5	0	1.8	0	0	0	\$7,888
Alle-Kiski	212	0	4.1	6.2	0	1.4	0	0	·	\$9,358
Allegheny General	195	0	4.8	5.7	0	6.8	·	0	·	\$14,268
Altoona	226	0	4.1	10.4	•	3.2	·	0	·	\$8,482
Bon Secours Holy Family	96	0	4.8	3.2	0	3.2	0	0	·	\$8,984
Bradford Regional	118	0	4.9	5.3	0	2.6	0	0	·	\$7,721
Brookville	91	0	4.2	8.8	0	2.2	0	0	0	\$5,531
Brownsville General	104	0	5.3	1.0	0	2.9	0	0	·	\$7,525
Butler Memorial	165	0	4.5	2.4	0	3.0	0	0	·	\$7,363
Canonsburg General	124	0	4.2	8.2	0	1.6	0	0	0	\$9,862
Charles Cole Memorial	62	0	4.5	3.3	0	3.3	0	0	0	\$5,537
Clarion	91	•	3.7	5.9	0	1.2	0	0	0	\$5,556
Clearfield	88	0	4.8	2.3	0	3.4	0	0	0	\$7,562
Conemaugh Valley Memorial	245	0	4.0	7.8	0	2.9	0	0	0	\$10,828
Corry Memorial	52	0	3.7	9.6	0	0.0	0	0	0	\$8,181
DuBois Regional	185	0	3.6	6.6	0	2.7	0	0	0	\$6,692
Elk Regional	84	0	3.7	9.5	0	0.0	0	0	0	\$5,590
Ellwood City	92	0	5.0	2.2	0	2.2	0	0	0	\$6,229
Forbes Regional	254	0	4.9	5.2	0	4.8	0	0	0	\$9,197
Frick	190	0	4.6	6.5	0	4.3	0	•	0	\$7,895
Greene County Memorial	89	0	3.3	5.6	0	0.0	0	0	•	\$5,878
Hamot	200	0	4.6	4.0	0	6.0	0	0	0	\$10,170
Highlands	72	0	4.3	1.4	0	1.4	0	0	0	\$5,816
Indiana Regional	197	0	4.5	3.6	0	3.6	0	0	0	\$7,028
Jameson Memorial	242	0	5.3	2.9	0	5.8	0	0	0	\$7,079
Kane Community	52	0	3.6	4.1	0	0.0	0	0	•	\$6,684
Latrobe Area	322	0	4.7	6.1	0	6.1	0	0	0	\$9,126
Magee-Womens	2	NR	NR	NR	NR	NR	NR	NR	NR	NR
Meadville	192	0	5.1	5.3	0	4.2	·	0	0	\$6,482
Medical Center Beaver	307	0	5.2	5.0	0	8.6	•	0	0	\$9,105
Mercy Jeannette	133	0	4.3	3.8	0	3.1	0	0	0	\$6,851
Mercy Pittsburgh	235	·	4.7	3.0	·	5.6	0	0	0	\$14,431
Mercy Providence	134	0	5.9	2.2	0	9.7	•	0	0	\$9,956

- Significantly higher than expected.
- O Not significantly different than expected.
- O Significantly lower than expected.
- NR Not reported. Had fewer than five cases evaluated.

Chronic Obstructive Pulmonary Disease (COPD)

					Outlier	Cases		Readmi	ssion Rating	,
		Mortality	Length of	Short Ler	ngth of Stay	Long Len	gth of Stay	For	For Complication	Avorono
Hospital	Cases	Rating	Stay	%	Rating	%	Rating	Any Reason	or Infection	Average Charge
Meyersdale Community	25	0	3.9	0.0	·	0.0	0	·	0	\$5,244
Miners	60	0	3.2	3.3	0	0.0	0	0	·	\$6,540
Monongahela Valley	276	\odot	5.5	1.1	0	5.1	0	\odot	·	\$10,606
Monsour	36	\odot	6.2	0.0	\odot	17.6	•	\odot	·	\$14,209
Nason	53	\odot	3.7	7.8	\odot	2.0	0	\odot	O	\$4,376
Ohio Valley General	82	\odot	4.4	4.9	\odot	1.2	0	\odot	O	\$7,888
Punxsutawney Area	71	\odot	4.0	1.4	\odot	0.0	0	\odot	·	\$4,409
Saint Vincent Health	179	·	4.3	10.1	•	3.4	0	\odot	·	\$15,342
Sewickley Valley	230	·	4.0	7.0	0	1.8	0	·	·	\$7,987
Sharon Regional	156	•	4.1	6.6	0	2.6	0	·	·	\$6,438
Somerset Center Health	149	0	4.9	4.7	0	8.8	0	·	·	\$8,226
St Clair Memorial	212	0	4.6	2.9	0	5.3	0	·	0	\$9,276
Suburban General/Pgh	133	·	5.3	1.6	0	8.5	0	·	0	\$11,105
Titusville Area	101	·	4.4	7.9	·	2.0	0	\odot	·	\$4,775
Uniontown	272	0	5.3	4.4	0	8.8	•	·	0	\$6,651
United Community	78	·	4.0	9.1	0	2.6	0	·	·	\$7,630
UPMC Bedford	54	·	3.0	19.2	•	0.0	0	·	·	\$5,378
UPMC Braddock	194	0	4.5	4.1	0	2.6	0	·	·	\$8,464
UPMC Horizon	182	0	4.4	7.2	0	2.2	0	·	·	\$7,508
UPMC Lee Regional	172	0	4.5	5.3	0	2.4	0	·	·	\$9,764
UPMC McKeesport	294	·	4.6	2.1	0	3.4	0	·	0	\$8,543
UPMC Northwest	214	0	4.1	4.7	0	3.8	0	·	·	\$5,861
UPMC Passavant	323	0	5.2	3.2	0	6.9	0	·	·	\$12,740
UPMC Presby Shadyside	287	0	3.9	7.7	0	1.8	0	•	·	\$16,028
UPMC South Side	101	·	4.7	3.0	0	3.0	0	·	·	\$9,675
UPMC St Margaret	237	0	4.5	4.2	0	4.2	0	·	·	\$11,598
Warren General	53	0	4.2	5.8	0	3.8	0	·	·	\$8,293
Washington	316	\odot	4.7	4.9	\odot	3.6	0	0	·	\$9,912
Western Pennsylvania	229	0	4.6	6.2	·	3.5	0	\odot	0	\$12,146
Westmoreland Regional	251	O	4.8	5.2	·	4.8	0	\odot	0	\$9,505
Windber	85	•	3.7	7.4	·	1.2	0	0	0	\$8,330
Western Pennsylvania	10,753		4.6	5.0		4.2				\$9,031
TOTAL: Statewide	27,793		4.7	5.0		5.0				\$16,851



 \odot Not significantly different than expected.

O Significantly lower than expected.

NR Not reported. Had fewer than five cases evaluated.

Congestive Heart Failure (CHF)

				Outlier Cases				Readmi		
			Length	Short Ler	igth of Stay	Long Len	igth of Stay	For	For	_
Hospital	Cases	Mortality Rating	of Stay	%	Rating	%	Rating	Any Reason	Complication or Infection	Average Charge
Aliquippa Community	156	0	5.0	4.6	0	2.6	0	·	0	\$9,043
Alle-Kiski	822	·	4.5	7.2	•	2.6	0	0	0	\$12,206
Allegheny General	462	·	4.8	6.9	0	4.9	0	0	0	\$15,707
Altoona	408	·	4.1	9.5	•	1.3	0	·	0	\$9,345
Bon Secours Holy Family	225	·	5.5	0.9	0	4.6	0	·	0	\$9,778
Bradford Regional	140	0	5.1	1.5	0	2.9	0	0	0	\$8,345
Brookville	96	0	3.9	3.3	0	0.0	0	0	0	\$6,215
Brownsville General	88	0	5.3	1.2	0	2.4	0	0	0	\$8,141
Butler Memorial	339	0	5.0	5.2	0	4.3	0	0	0	\$8,891
Canonsburg General	175	·	5.3	8.3	0	6.5	0	0	0	\$13,537
Charles Cole Memorial	124	·	4.5	4.2	0	0.8	0	0	0	\$5,754
Clarion	147	0	3.9	11.3	•	0.7	0	0	0	\$6,116
Clearfield	231	0	5.0	2.2	0	2.2	0	0	0	\$8,726
Conemaugh Valley Memorial	515	0	5.0	5.6	0	6.4	0	0	0	\$13,147
Corry Memorial	97	0	4.1	4.2	0	0.0	0	0	0	\$8,353
DuBois Regional	289	0	4.3	4.0	0	1.5	0	0	0	\$9,463
Elk Regional	129	0	3.6	11.8	•	0.0	0	0	0	\$6,026
Ellwood City	126	0	4.9	0.8	0	1.7	0	·	0	\$7,234
Forbes Regional	498	·	5.3	6.1	0	5.3	0	0	0	\$12,238
Frick	323	0	5.0	2.2	0	1.9	0	0	0	\$8,792
Greene County Memorial	124	0	3.6	3.4	0	0.0	0	0	0	\$6,546
Hamot	473	·	4.8	8.3	•	4.6	0	·	0	\$11,467
Highlands	114	·	3.9	5.4	0	1.8	0	0	0	\$5,845
Indiana Regional	324	0	4.8	4.2	0	2.3	0	0	0	\$8,256
Jameson Memorial	541	0	4.7	4.8	0	2.3	0	0	•	\$7,913
Kane Community	74	·	5.0	1.4	0	0.0	0	O	0	\$8,821
Latrobe Area	402	0	4.7	4.2	0	3.4	0	•	0	\$10,045
Magee-Womens	4	NR	NR	NR	NR	NR	NR	NR	NR	NR
Meadville	286	0	5.0	3.6	0	3.6	0	0	0	\$8,027
Medical Center Beaver	631	0	5.2	3.6	·	6.3	0	0	0	\$9,565
Mercy Jeannette	311	·	5.0	3.3	·	2.6	0	·	0	\$9,874
Mercy Pittsburgh	540	·	6.0	2.9	0	10.6	•	·	·	\$18,667
Mercy Providence	120	·	5.8	4.3	·	7.0	·	·	·	\$12,946

- Significantly higher than expected.
- O Not significantly different than expected.
- O Significantly lower than expected.
- NR Not reported. Had fewer than five cases evaluated.

Congestive Heart Failure (CHF)

					Outlie	r Cases		Readmi	ssion Rating	
			Length	Short Ler	ngth of Stay	Long Len	igth of Stay	For	For	
Hospital	Cases	Mortality Rating	of Stay	%	Rating	%	Rating	Any Reason	Complication or Infection	Average Charge
Meyersdale Community	26	0	3.0	28.0	•	0.0	0	<u></u>	·	\$4,807
Miners	67	\odot	4.4	1.6	0	1.6	\odot	0	0	\$9,937
Monongahela Valley	517	\odot	6.0	0.6	0	8.3	•	·	0	\$13,009
Monsour	73	·	8.2	2.9	·	26.5	•	·	·	\$16,628
Nason	97	0	4.9	2.1	·	4.2	0	·	·	\$6,310
Ohio Valley General	222	0	5.2	2.3	·	2.8	0	·	·	\$9,624
Punxsutawney Area	67	0	5.7	0.0	·	6.3	0	·	·	\$5,921
Saint Vincent Health	507	·	4.5	9.6	•	3.5	0	0	0	\$17,665
Sewickley Valley	309	·	4.5	4.0	0	1.7	0	0	0	\$9,775
Sharon Regional	376	·	5.0	3.9	0	3.9	0	0	0	\$9,577
Somerset Center Health	114	0	5.9	1.8	·	7.1	0	·	·	\$9,726
St Clair Memorial	589	•	5.2	4.1	0	6.1	0	0	0	\$10,915
Suburban General/Pgh	217	·	5.2	1.9	0	3.8	0	0	0	\$11,189
Titusville Area	110	·	4.4	9.5	0	1.9	0	0	•	\$6,253
Uniontown	460	·	5.3	3.1	0	4.3	0	0	0	\$6,663
United Community	97	0	4.0	6.4	0	2.1	0	0	0	\$8,159
UPMC Bedford	120	·	3.6	13.2	•	0.0	0	0	0	\$6,710
UPMC Braddock	266	·	4.8	6.1	0	3.4	0	0	0	\$11,190
UPMC Horizon	499	·	4.2	4.8	0	1.7	0	0	0	\$8,554
UPMC Lee Regional	336	·	4.9	4.9	0	3.4	0	0	0	\$11,071
UPMC McKeesport	504	·	4.7	10.0	•	2.9	0	•	•	\$12,080
UPMC Northwest	318	·	4.4	2.3	0	1.0	0	0	•	\$6,600
UPMC Passavant	539	·	5.0	5.4	0	3.8	0	0	0	\$15,098
UPMC Presby Shadyside	1,092	·	5.2	3.8	0	5.9	0	0	0	\$19,492
UPMC South Side	256	·	5.8	2.0	0	6.8	0	0	0	\$13,972
UPMC St Margaret	543	·	4.8	4.6	0	4.6	0	0	0	\$12,880
Warren General	108	·	5.0	2.9	0	2.9	0	0	0	\$10,738
Washington	596	0	4.5	6.7	·	1.9	0	·	·	\$11,187
Western Pennsylvania	527	0	4.5	5.5	0	2.9	0	0	0	\$14,680
Westmoreland Regional	429	0	4.9	3.6	·	2.9	0	·	0	\$11,006
Windber	128	\odot	4.2	1.7	·	0.0	0	·	0	\$9,492
Western Pennsylvania	20,732		4.9	4.8		3.9				\$11,494
TOTAL: Statewide	56,108		5.0	5.0		5.0				\$19,914



 \odot Not significantly different than expected.

O Significantly lower than expected.

NR Not reported. Had fewer than five cases evaluated.

Diabetes with Amputation

		ating

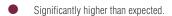
Hospital	Cases	Mortality Rating	Length of Stay	For Any Reason	For Complication or Infection	Average Charge
Aliquippa Community	2	NR	NR	NR	NR	NR
Alle-Kiski	12	·	8.0	•	·	\$20,036
Allegheny General	25	·	12.6	•	·	\$46,380
Altoona	9	0	5.5	0	·	\$17,870
Bon Secours Holy Family	5	0	NR	NR	NR	NR
Bradford Regional	5	0	11.0	0	·	NR
Brookville	4	NR	NR	NR	NR	NR
Brownsville General	1	NR	NR	NR	NR	NR
Butler Memorial	5	0	7.1	0	·	\$14,400
Canonsburg General	1	NR	NR	NR	NR	NR
Charles Cole Memorial	4	NR	NR	NR	NR	NR
Clarion	6	0	5.0	0	·	\$9,101
Clearfield	4	NR	NR	NR	NR	NR
Conemaugh Valley Memorial	16	0	8.4	0	·	\$21,603
Corry Memorial	2	NR	NR	NR	NR	NR
DuBois Regional	2	NR	NR	NR	NR	NR
Elk Regional	8	0	4.2	0	0	\$11,051
Ellwood City	1	NR	NR	NR	NR	NR
Forbes Regional	12	0	7.4	0	0	\$18,480
Frick	6	0	11.2	0	0	\$18,314
Greene County Memorial	1	NR	NR	NR	NR	NR
Hamot	20	0	8.2	0	0	\$23,571
Highlands	4	NR	NR	NR	NR	NR
Indiana Regional	4	NR	NR	NR	NR	NR
Jameson Memorial	10	0	9.6	0	0	\$15,639
Kane Community	0	NR	NR	NR	NR	NR
Latrobe Area	24	0	9.1	0	0	\$18,042
Magee-Womens	0	NR	NR	NR	NR	NR
Meadville	5	O	12.2	0	0	\$20,593
Medical Center Beaver	25	0	8.2	0	0	\$16,847
Mercy Jeannette	10	0	7.7	0	0	\$15,131
Mercy Pittsburgh	15	0	11.0	0	0	\$40,553
Mercy Providence	4	NR	NR	NR	NR	NR

- Significantly higher than expected.
- O Not significantly different than expected.
- O Significantly lower than expected.
- NR Not reported. Had fewer than five cases evaluated.

Diabetes with Amputation

Readmission Rating

				neauiii	issivii mattiiy	
Hospital	Cases	Mortality Rating	Length of Stay	For Any	For Complication	Average Charge
Meyersdale Community	0	NR	NR	NR	NR	NR
Miners	3	NR	NR	NR	NR	NR
Monongahela Valley	12	0	11.0	0	0	\$24,660
Monsour	0	NR	NR	NR	NR	NR
Nason	5	0	14.2	0	0	\$20,506
Ohio Valley General	7	0	9.0	0	0	\$23,311
Punxsutawney Area	7	0	7.6	0	0	\$11,283
Saint Vincent Health	28	0	6.9	0	0	\$39,031
Sewickley Valley	16	0	8.6	0	0	\$23,231
Sharon Regional	6	0	10.2	0	0	\$18,605
Somerset Center Health	6	0	9.4	0	0	\$18,671
St Clair Memorial	20	0	9.4	0	0	\$18,377
Suburban General/Pgh	3	NR	NR	NR	NR	NR
Titusville Area	2	NR	NR	NR	NR	NR
Uniontown	18	0	9.8	0	0	\$12,298
United Community	8	0	8.7	0	0	\$13,943
UPMC Bedford	3	NR	NR	NR	NR	NR
UPMC Braddock	4	NR	NR	NR	NR	NR
UPMC Horizon	8	0	8.7	0	0	\$32,574
UPMC Lee Regional	6	0	10.3	0	0	NR
UPMC McKeesport	11	0	10.2	0	0	\$27,834
UPMC Northwest	8	0	7.0	0	0	\$9,570
UPMC Passavant	16	0	8.3	0	0	\$24,193
UPMC Presby Shadyside	49	·	9.2	0	0	\$42,960
UPMC South Side	7	·	7.9	0	·	\$16,757
UPMC St Margaret	27	·	10.7	0	•	\$32,583
Warren General	1	NR	NR	NR	NR	NR
Washington	3	NR	NR	NR	NR	NR
Western Pennsylvania	18	·	12.5	•	•	\$32,951
Westmoreland Regional	14	•	7.1	0	·	\$11,194
Windber	2	NR	NR	NR	NR	NR
Western Pennsylvania	600		9.1			\$24,418
TOTAL: Statewide	2,084		9.9			\$48,374



 \odot Not significantly different than expected.

O Significantly lower than expected.

NR Not reported. Had fewer than five cases evaluated.

Diabetes - Medical Management

Readmission Rating

				Iteauiiis	Soluli mailing	_	
Hospital	Cases	Mortality Rating	Length of Stay	For Any Reason	For Complication or Infection	Average Charge	
Aliquippa Community	41	·	4.3	0	·	\$5,804	
Alle-Kiski	133	·	3.6	0	·	\$7,683	
Allegheny General	169	·	3.3	0	·	\$11,181	
Altoona	79	•	3.3	0	·	\$7,098	
Bon Secours Holy Family	48	\odot	4.1	0	0	\$6,937	
Bradford Regional	66	0	4.1	0	0	\$4,964	
Brookville	24	·	4.0	0	•	\$5,315	
Brownsville General	24	0	4.6	0	0	\$6,275	
Butler Memorial	99	0	4.2	0	0	\$6,185	
Canonsburg General	63	0	4.4	0	0	\$8,979	
Charles Cole Memorial	17	0	4.0	0	0	\$5,229	
Clarion	64	0	2.4	0	0	\$3,683	
Clearfield	46	0	3.4	•	0	\$6,117	
Conemaugh Valley Memorial	199	0	3.6	•	0	\$9,018	
Corry Memorial	20	0	4.1	0	0	\$6,730	
DuBois Regional	60	0	3.2	•	0	\$7,704	
Elk Regional	35	·	2.8	0	0	\$3,336	
Ellwood City	20	0	3.9	0	0	\$5,622	
Forbes Regional	135	0	3.9	0	0	\$8,484	
Frick	76	·	4.0	0	0	\$7,172	
Greene County Memorial	26	0	3.0	0	0	\$4,537	
Hamot	109	0	3.7	0	0	\$9,175	
Highlands	23	\odot	4.0	0	0	\$6,166	
Indiana Regional	72	·	3.5	0	0	\$6,641	
Jameson Memorial	155	\odot	3.9	0	0	\$5,879	
Kane Community	11	\odot	3.8	0	0	\$5,622	
Latrobe Area	103	\odot	3.5	0	0	\$6,807	
Magee-Womens	3	NR	NR	NR	NR	NR	
Meadville	82	0	4.3	0	0	\$6,433	
Medical Center Beaver	153	0	4.1	0	0	\$8,221	
Mercy Jeannette	46	0	3.5	0	0	\$6,367	
Mercy Pittsburgh	202	0	4.0	0	0	\$12,286	
Mercy Providence	35	0	4.6	0	0	\$8,349	

- Significantly higher than expected.
- O Not significantly different than expected.
- O Significantly lower than expected.
- NR Not reported. Had fewer than five cases evaluated.

Diabetes - Medical Management

Readmission Rating	Re	eadn	iiss	sion	Rating
--------------------	----	------	------	------	--------

				Readmis	ssion Rating	1
Hospital	Cases	Mortality Rating	Length of Stay	For Any Reason	For Complication or Infection	Average Charge
Meyersdale Community	13	<u></u>	4.3	0	·	\$6,353
Miners	20	·	2.3	0	·	\$5,125
Monongahela Valley	134	0	4.7	0	0	\$8,781
Monsour	18	0	4.8	0	0	\$8,818
Nason	27	0	3.3	0	0	\$3,690
Ohio Valley General	42	0	4.2	0	0	\$7,847
Punxsutawney Area	23	0	3.7	0	0	\$4,154
Saint Vincent Health	108	0	4.1	0	0	\$15,840
Sewickley Valley	79	0	3.4	0	0	\$6,340
Sharon Regional	90	·	3.9	0	0	\$7,662
Somerset Center Health	39	·	4.1	0	0	\$6,815
St Clair Memorial	114	·	4.3	0	·	\$8,305
Suburban General/Pgh	36	·	4.4	0	·	\$6,483
Titusville Area	30	·	3.5	0	·	\$3,421
Uniontown	128	·	4.0	0	·	\$4,932
United Community	34	·	3.4	0	0	\$5,844
UPMC Bedford	25	·	2.4	0	·	\$5,413
UPMC Braddock	103	0	3.8	0	0	\$7,022
UPMC Horizon	107	\odot	3.5	0		\$6,533
UPMC Lee Regional	87	\odot	3.7	0		\$7,032
UPMC McKeesport	135	\odot	3.4	0	\odot	\$8,524
UPMC Northwest	73	0	3.4	0	0	\$4,768
UPMC Passavant	92	\odot	3.6	0	\odot	\$9,938
UPMC Presby Shadyside	334	\odot	4.0	0	\odot	\$16,157
UPMC South Side	64	0	4.4	0	0	\$10,772
UPMC St Margaret	120	\odot	3.8	0		\$10,708
Warren General	27	0	4.3	0	0	\$8,761
Washington	87	0	3.5	0	0	\$8,935
Western Pennsylvania	237	0	3.9	0	0	\$10,612
Westmoreland Regional	90	0	3.5	0	0	\$7,721
Windber	25	•	2.6	0	0	\$5,922
Western Pennsylvania	5,312		3.8			\$8,495
TOTAL: Statewide	16,040		3.8			\$15,786
						· · · · · · · · · · · · · · · · · · ·



 \odot Not significantly different than expected.

O Significantly lower than expected.

NR Not reported. Had fewer than five cases evaluated.

Heart Attack - Medical Management

Outlier Cases

		Transfer		Length	Short Ler	ngth of Stay	Long Len	gth of Stay	_
Hospital	Cases	to Acute Care	Mortality Rating	of Stay	%	Rating	%	Rating	Average Charge
Aliquippa Community	32	57.4	· ·	6.1	3.8	· ·	0.0	· ·	\$14,713
Alle-Kiski	138	49.8	·	6.0	5.0	·	5.0	·	\$15,593
Allegheny General*	253	1.7	·	5.8	6.2	·	6.2	·	\$25,763
Altoona*	180	11.3	·	5.1	3.4	·	2.0	·	\$13,813
Bon Secours Holy Family*	107	5.8	0	6.4	2.1	·	8.2	0	\$15,561
Bradford Regional	20	55.0	0	5.8	5.6	0	5.6	0	\$10,965
Brookville	35	37.7	0	4.9	3.0	0	3.0	0	\$8,173
Brownsville General	45	34.8	0	6.8	2.4	\odot	7.1	0	\$11,548
Butler Memorial*	102	6.9	0	5.6	4.3	0	3.2	0	\$14,193
Canonsburg General	34	55.1	0	4.1	4.5	0	0.0	0	\$11,832
Charles Cole Memorial	23	51.3	0	5.9	5.3	0	0.0	0	\$8,714
Clarion	34	45.6	0	4.1	3.2	\odot	0.0	0	\$7,217
Clearfield	22	64.0	0	6.1	5.6	0	0.0	0	\$11,068
Conemaugh Valley Memorial*	195	7.4	0	5.4	8.0	0	4.0	0	\$17,981
Corry Memorial	25	54.3	0	4.6	9.5	0	0.0	0	\$10,099
DuBois Regional*	80	8.3	0	4.9	7.9	0	0.0	0	\$15,826
Elk Regional	76	34.4	0	5.1	9.5	0	1.6	0	\$9,351
Ellwood City	8	41.7	0	7.0	0.0	0	0.0	0	\$11,166
Forbes Regional	128	54.5	0	6.2	1.9	0	5.7	0	\$16,284
Frick	58	46.0	0	6.0	2.1	0	4.3	0	\$12,431
Greene County Memorial	17	54.1	0	4.0	11.8	0	0.0	0	\$7,073
Hamot*	236	5.4	0	4.7	13.3	•	3.8	0	\$18,087
Highlands	13	53.8	0	4.8	0.0	0	0.0	0	\$7,123
Indiana Regional	51	48.8	0	6.0	0.0	0	2.3	0	\$11,219
Jameson Memorial	147	39.7	0	6.1	0.8	0	4.1	0	\$12,297
Kane Community	10	47.1	0	5.6	0.0	0	0.0	0	\$8,923
Latrobe Area	84	63.0	0	6.4	7.1	0	8.6	0	\$15,610
Magee-Womens	1	NR	NR	NR	NR	NR	NR	NR	NR
Meadville	50	56.8	0	5.5	4.9	\odot	0.0	0	\$11,799
Medical Center Beaver*	149	4.5	·	5.6	4.7	·	3.9	0	\$16,004
Mercy Jeannette	45	61.1	0	5.4	5.4	0	2.7	0	\$11,182
Mercy Pittsburgh*	162	1.5	•	6.3	3.9	0	9.3	•	\$25,523
Mercy Providence	5	50.0	0	6.9	0.0	·	0.0	0	\$20,787

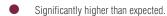
- Significantly higher than expected.
- \odot Not significantly different than expected.
- O Significantly lower than expected.
- NR Not reported. Had fewer than five cases evaluated.

^{*} Indicates hospitals that provided advanced cardiac services (angioplasty/stent procedures) during the report period. This information is provided since patients admitted to facilities that do not provide advanced cardiac services may be transferred, for further diagnosis and treatment, to facilities that provide these services.

Heart Attack - Medical Management

Outlier Cases

		Transfer		Length	Short Ler	igth of Stay	Long Len	gth of Stay	
Hospital	Cases	to Acute Care	Mortality Rating	of Stay	%	Rating	%	Rating	Average Charge
Meyersdale Community	10	18.2	0	3.8	0.0	<u></u>	0.0	0	\$5,085
Miners	17	27.3	0	4.8	0.0	0	0.0	0	\$11,790
Monongahela Valley*	53	63.9	0	7.3	2.6	0	12.8	•	\$19,528
Monsour	10	61.5	•	5.4	0.0	0	0.0	0	\$16,301
Nason	10	88.5	•	6.5	0.0	0	0.0	0	\$10,536
Ohio Valley General	54	50.5	0	5.7	2.3	0	0.0	0	\$13,106
Punxsutawney Area	30	47.7	0	6.6	0.0	0	4.3	0	\$7,302
Saint Vincent Health*	175	1.9	0	4.9	7.8	·	2.6	0	\$32,817
Sewickley Valley	48	64.0	0	6.1	2.4	0	2.4	0	\$15,887
Sharon Regional*	70	8.6	0	6.7	1.7	0	8.3	0	\$16,950
Somerset Center Health*	103	27.1	0	6.9	1.0	0	8.2	0	\$14,238
St Clair Memorial*	136	0.0	0	5.5	3.3	0	1.7	0	\$13,403
Suburban General/Pgh	47	33.3	0	6.5	2.5	·	7.5	0	\$15,703
Titusville Area	18	64.9	0	5.2	7.7	0	0.0	0	\$7,195
Uniontown*	130	36.3	0	5.9	3.6	0	5.5	0	\$7,899
United Community	21	34.6	0	5.7	5.9	0	5.9	0	\$11,470
UPMC Bedford	28	42.9	0	3.3	16.7	•	0.0	0	\$7,567
UPMC Braddock	66	46.2	0	6.0	5.3	0	3.5	0	\$14,628
UPMC Horizon	108	52.2	0	5.5	5.9	0	1.2	0	\$13,308
UPMC Lee Regional*	62	16.9	0	5.0	3.7	0	1.9	0	\$13,200
UPMC McKeesport	128	49.3	0	6.4	2.9	0	3.9	0	\$19,032
UPMC Northwest	75	50.0	0	4.9	6.0	0	1.5	0	\$7,902
UPMC Passavant*	146	6.9	0	5.9	3.0	0	5.2	0	\$18,893
UPMC Presby Shadyside*	305	1.1	0	5.2	6.3	0	4.1	0	\$29,165
UPMC South Side	41	39.0	0	6.5	2.8	0	8.3	0	\$19,218
UPMC St Margaret	109	47.8	0	5.5	2.2	0	5.4	0	\$16,162
Warren General	27	62.3	0	6.1	0.0	0	0.0	0	\$12,375
Washington*	98	3.2	0	4.6	6.7	0	2.2	0	\$14,982
Western Pennsylvania*	187	2.9	0	5.3	1.2	0	1.2	0	\$22,512
Westmoreland Regional*	184	11.9	0	5.5	4.1	0	3.5	0	\$15,385
Windber	32	48.0	0	5.1	0.0	0	0.0	0	\$13,043
Western Pennsylvania	5,392	30.7		5.6	4.7		3.9		\$16,891
TOTAL: Statewide	15,925	30.3		5.7	5.0		5.0		\$25,156



O Not significantly different than expected.

O Significantly lower than expected.

NR Not reported. Had fewer than five cases evaluated.

The mortality, length of stay, and readmission figures account for varying illness levels among patients. See page 3.

* Indicates hospitals that provided advanced cardiac services (angioplasty/stent procedures) during the report period. This information is provided since patients admitted to facilities that do not provide advanced cardiac services may be transferred, for further diagnosis and treatment, to facilities that provide these services.

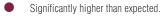
Intestinal Obstruction

Hospital	Cases	Mortality Rating	Length of Stay	Average Charge
Aliquippa Community	20	0	4.6	\$7,476
Alle-Kiski	87	0	3.9	\$7,597
Allegheny General	66	0	4.4	\$11,884
Altoona	69	0	4.2	\$7,170
Bon Secours Holy Family	45	•	5.1	\$7,121
Bradford Regional	10	0	6.0	\$7,187
Brookville	23	0	5.6	\$5,983
Brownsville General	11	0	2.9	\$4,384
Butler Memorial	62	0	4.5	\$6,880
Canonsburg General	24	0	4.3	\$7,953
Charles Cole Memorial	13	0	3.8	\$7,210
Clarion	10	0	3.7	\$4,222
Clearfield	10	0	4.4	\$5,017
Conemaugh Valley Memorial	53	0	4.3	\$8,834
Corry Memorial	10	0	3.7	\$5,600
DuBois Regional	27	0	3.4	\$7,078
Elk Regional	8	0	4.0	\$6,140
Ellwood City	9	0	4.5	\$5,698
Forbes Regional	84	0	4.2	\$8,064
Frick	34	0	4.6	\$6,549
Greene County Memorial	15	0	2.7	\$4,591
Hamot	81	0	4.5	\$11,042
Highlands	17	0	4.3	\$5,018
Indiana Regional	26	0	4.6	\$8,351
Jameson Memorial	50	0	4.6	\$6,818
Kane Community	6	0	3.1	\$4,484
Latrobe Area	67	0	4.0	\$7,211
Magee-Womens	35	0	3.7	\$12,967
Meadville	62	0	4.7	\$5,908
Medical Center Beaver	55	0	4.3	\$8,691
Mercy Jeannette	24	0	4.2	\$6,392
Mercy Pittsburgh	56	0	4.2	\$11,054
Mercy Providence	15	0	5.9	\$8,091

- Significantly higher than expected.
- O Not significantly different than expected.
- O Significantly lower than expected.
- NR Not reported. Had fewer than five cases evaluated.

Intestinal Obstruction

Hospital	Cases	Mortality Rating	Length of Stay	Average Charge
Meyersdale Community	4	NR	NR	NR
Miners	8	·	1.8	\$4,315
Monongahela Valley	53	·	5.3	\$9,354
Monsour	4	NR	NR	NR
Nason	30	·	4.7	\$5,276
Ohio Valley General	37	O	4.2	\$7,302
Punxsutawney Area	10	0	4.0	\$5,039
Saint Vincent Health	89	·	5.1	\$15,987
Sewickley Valley	30	·	3.3	\$8,312
Sharon Regional	37	0	3.8	\$5,846
Somerset Center Health	7	•	5.1	\$8,401
St Clair Memorial	79	·	4.0	\$8,687
Suburban General/Pgh	34	·	5.6	\$9,371
Titusville Area	13	·	3.0	\$4,605
Uniontown	38	·	4.4	\$5,708
United Community	10	·	2.5	\$5,235
UPMC Bedford	15	·	4.3	\$5,960
UPMC Braddock	25	O	4.5	\$7,791
UPMC Horizon	32	O	3.3	\$6,244
UPMC Lee Regional	60	·	4.2	\$7,749
UPMC McKeesport	105	·	4.3	\$8,089
UPMC Northwest	46	·	4.8	\$5,958
UPMC Passavant	81	·	4.4	\$11,292
UPMC Presby Shadyside	192	0	4.5	\$15,481
UPMC South Side	21	·	4.5	\$9,337
UPMC St Margaret	83	·	4.3	\$10,121
Warren General	21	·	3.4	\$6,749
Washington	64	·	4.0	\$8,607
Western Pennsylvania	70	·	4.2	\$10,975
Westmoreland Regional	62	·	4.4	\$8,018
Windber	7	0	3.6	\$10,077
Western Pennsylvania	2,724		4.3	\$8,873
TOTAL: Statewide	8,116		4.5	\$15,568



 \odot Not significantly different than expected.

O Significantly lower than expected.

NR Not reported. Had fewer than five cases evaluated.

Kidney Failure

					Outlier	Cases	Readmis			
			Length	Short Ler	ngth of Stay	Long Len	igth of Stay	For	For	_
Hospital	Cases	Mortality Rating	of Stay	%	Rating	%	Rating	Any Reason	Complication or Infection	Average Charge
Aliquippa Community	43	0	7.2	2.4	·	7.3	0	·	0	\$10,578
Alle-Kiski	134	0	5.8	7.3	0	4.8	0	0	0	\$12,857
Allegheny General	164	·	5.9	7.1	0	7.7	0	0	0	\$21,147
Altoona	70	0	5.4	13.3	•	0.0	0	\odot	\odot	\$12,811
Bon Secours Holy Family	47	0	8.4	0.0	\odot	7.0	0	\odot	\odot	\$15,928
Bradford Regional	20	0	5.3	5.6	\odot	0.0	0	\odot	\odot	\$8,366
Brookville	14	·	5.9	8.3	0	0.0	0	0	0	\$8,691
Brownsville General	13	·	4.7	0.0	0	0.0	0	0	•	\$7,021
Butler Memorial	109	0	6.5	2.0	0	6.9	0	0	0	\$11,830
Canonsburg General	34	0	6.2	3.1	0	3.1	0	0	0	\$14,738
Charles Cole Memorial	16	0	5.9	0.0	0	0.0	0	0	0	\$6,728
Clarion	35	0	4.1	11.4	0	0.0	0	0	0	\$6,516
Clearfield	20	0	4.8	10.0	0	0.0	0	0	0	\$6,537
Conemaugh Valley Memorial	175	0	6.2	4.4	0	5.0	0	0	0	\$14,970
Corry Memorial	7	0	4.6	0.0	0	0.0	0	0	0	\$6,866
DuBois Regional	50	0	5.0	6.5	0	0.0	0	0	0	\$12,453
Elk Regional	29	•	4.2	13.0	0	0.0	0	0	0	\$6,380
Ellwood City	24	0	5.2	0.0	0	0.0	0	0	0	\$9,392
Forbes Regional	133	0	6.1	5.7	0	3.3	0	0	0	\$13,761
Frick	59	0	5.9	3.8	0	5.8	0	0	0	\$10,695
Greene County Memorial	9	0	3.6	12.5	0	0.0	0	0	0	\$6,582
Hamot	133	·	6.7	3.2	0	4.8	0	0	0	\$16,917
Highlands	17	0	4.8	6.7	0	0.0	0	0	0	\$6,854
Indiana Regional	55	0	4.9	7.7	0	0.0	0	0	0	\$9,549
Jameson Memorial	63	·	6.2	0.0	0	1.7	0	0	0	\$12,739
Kane Community	3	NR	NR	NR	NR	NR	NR	NR	NR	NR
Latrobe Area	85	0	6.9	2.6	0	5.1	0	0	0	\$13,789
Magee-Womens	2	NR	NR	NR	NR	NR	NR	NR	NR	NR
Meadville	52	·	6.1	2.2	·	2.2	0	·	0	\$9,957
Medical Center Beaver	163	·	5.7	3.4	·	2.0	0	0	0	\$11,958
Mercy Jeannette	55	0	5.3	4.2	·	0.0	0	·	0	\$10,261
Mercy Pittsburgh	130	0	7.3	1.6	0	6.6	0	·	0	\$23,589
Mercy Providence	38	0	9.1	0.0	·	10.8	0	·	0	\$17,007
			-			-				-

- Significantly higher than expected.
- \odot Not significantly different than expected.
- O Significantly lower than expected.
- NR Not reported. Had fewer than five cases evaluated.

Kidney Failure

Hospital Cases Rating Stay % Rating % Rating Reason or Infection Chae						Outlie	Cases		Readmis	ssion Rating	
Hospital Cases Rating Stay % Rating Reason or infection Chae			8.0 4 - 124		Short Lei	ngth of Stay	Long Len	ngth of Stay			
Miners 6 ○ 7.5 0.0 ○ 16.7 ○ ○ S8 Monongahela Valley 67 • 7.0 1.8 ○ 5.5 ○ • \$15 Monsour 3 NR N	Hospital	Cases			%	Rating	%	Rating	-		Average Charge
Monongahela Valley 67 ■ 7.0 1.8 ○ 5.5 ○ ■ \$15 Monsour 3 NR	Meyersdale Community	1	NR	NR	NR	NR	NR	NR	NR	NR	NR
Monsour 3 NR NR <t< td=""><td>Miners</td><td>6</td><td>0</td><td>7.5</td><td>0.0</td><td>0</td><td>16.7</td><td>0</td><td>·</td><td>0</td><td>\$8,762</td></t<>	Miners	6	0	7.5	0.0	0	16.7	0	·	0	\$8,762
Nason 11 ○ 5.0 10.0 ○ 0.0 ○ ○ \$5 Ohio Valley General 37 ○ 6.6 0.0 ○ 3.1 ○ ○ \$11 Purxsulawney Area 21 ● 7.9 0.0 ○ 6.7 ○ ○ \$38 Saint Vincent Health 137 ○ 5.6 10.2 ● 2.3 ○ ○ \$28 Sewickley Valley 64 ○ 5.9 8.3 ○ 1.7 ○ ○ \$12 Sharon Regional 5.9 ○ 6.6 0.0 ○ 3.8 ○ ○ \$12 Sharon Regional 15.9 ○ 6.6 0.0 ○ 3.8 ○ ○ \$12 Sharon Regional 141 ○ 6.0 4.7 ○ 0.8 ○ ○ \$12 Suburban General/Pgh 28 ○ 7.0 3.7 ○ 0.0 <td< td=""><td>Monongahela Valley</td><td>67</td><td>•</td><td>7.0</td><td>1.8</td><td>\odot</td><td>5.5</td><td>0</td><td>•</td><td></td><td>\$15,910</td></td<>	Monongahela Valley	67	•	7.0	1.8	\odot	5.5	0	•		\$15,910
Ohio Valley General 37 ○ 6.6 0.0 ○ 3.1 ○ ○ \$11 Purusutawney Area 21 • 7.9 0.0 ○ 6.7 ○ ○ \$83 Saint Vincent Health 137 ○ 5.6 10.2 • 2.3 ○ ○ \$28 Sewickley Valley 64 ○ 5.9 8.3 ○ 1.7 ○ ○ \$12 Sharon Regional 59 ○ 6.6 0.0 ○ 3.8 ○ ○ \$12 Somerset Center Health 35 ○ 7.6 3.3 ○ 6.7 ○ ○ \$12 Study Memorial 141 ○ 6.0 4.7 ○ 0.8 ○ ○ \$12 Suburban General/Pgh 28 ○ 7.0 3.7 ○ 0.0 ○ ○ \$12 Titusville Area 9 ○ 4.6 0.0 ○ 0.0	Monsour	3	NR	NR	NR	NR	NR	NR	NR	NR	NR
Pursusulawney Area 21 ■ 7.9 0.0 ○ 6.7 ○ ○ 9 \$9 Saint Vincent Health 137 ○ 5.6 10.2 ■ 2.3 ○ ○ 0 \$28 Sewickley Valley 64 ○ 5.9 8.3 ○ 1.7 ○ ○ \$12 Sharon Regional 59 ○ 6.6 0.0 ○ 3.8 ○ ○ \$12 Somerset Center Health 35 ○ 7.6 3.3 ○ 6.7 ○ ○ \$12 Somerset Center Health 35 ○ 7.6 3.3 ○ 6.7 ○ ○ \$12 Suburban General/Pgh 28 ○ 7.0 3.7 ○ 0.8 ○ ○ \$12 Suburban General/Pgh 28 ○ 7.0 3.7 ○ 3.7 ○ ○ \$12 Titusville Area 9 ○ 4.6 0.0 ○ 0.0 ○ \$12 Titusville Area 9 ○ 4.6 0.0 ○ 0.0 ○ \$12 Uninted Community 2.9 ○ 5.2 7.7 ○ 3.8 ○ ○ ○ \$3 UPMC Bedford 10 ○ 3.8 12.5 ○ 0.0 ○ ○ \$3	Nason	11	\odot	5.0	10.0	\odot	0.0	0	\odot	\odot	\$5,827
Saint Vincent Health 137 ○ 5.6 10.2 ● 2.3 ○ ○ \$28 Sewickley Valley 64 ○ 5.9 8.3 ○ 1.7 ○ ○ ○ \$12 Sharon Regional 59 ○ 6.6 0.0 ○ 3.8 ○ ○ ○ \$12 Somerset Center Health 35 ○ 7.6 3.3 ○ 6.7 ○ ○ \$11 St Clair Memorial 141 ○ 6.0 4.7 ○ 0.8 ○ ○ ○ \$12 Suburban General/Pgh 28 ○ 7.0 3.7 ○ 0.8 ○ ○ ○ \$12 Titusville Area 9 ○ 4.6 0.0 ○ 0.0 ○ ○ ○ \$2 Unind Community 29 ○ 5.2 7.7 ○ 3.8 ○ ○ ○ 38 UPMC Bedford 10	Ohio Valley General	37	·	6.6	0.0	0	3.1	0	·	0	\$11,576
Sewickley Valley 64 O 5.9 8.3 O 1.7 O O \$12 Sharon Regional 59 O 6.6 0.0 O 3.8 O O \$12 Somerset Center Health 35 O 7.6 3.3 O 6.7 O O \$11 St Clair Memorial 141 O 6.0 4.7 O 0.8 O O \$12 Suburban General/Pgh 28 O 7.0 3.7 O 3.7 O O \$12 Suburban General/Pgh 28 O 7.0 3.7 O 3.7 O O \$12 Suburban General/Pgh 28 O 7.0 3.7 O 3.7 O 0 \$12 Unided Community 29 O 5.2 7.7 O 3.8 O O \$8 UPMC Bedrord 10 O 3.8 12.5 O 0.0	Punxsutawney Area	21	•	7.9	0.0	\odot	6.7	0	\odot	\odot	\$9,214
Sharon Regional 59 ○ 6.6 0.0 ○ 3.8 ○ ○ \$12 Somerset Center Health 35 ○ 7.6 3.3 ○ 6.7 ○ ○ \$11 St Clair Memorial 141 ○ 6.0 4.7 ○ 0.8 ○ ○ \$12 Suburban General/Pgh 28 ○ 7.0 3.7 ○ 3.7 ○ ○ \$12 Titusville Area 9 ○ 4.6 0.0 ○ 0.0 ○ ○ \$37 United Community 29 ○ 5.2 7.7 ○ 3.8 ○ ○ \$8 UPMC Beddord 10 ○ 3.8 12.5 ○ 0.0 ○ ○ \$8 UPMC Braddock 103 ○ 5.8 6.2 ○ 3.1 ○ ○ \$11 UPMC Braddock 103 ○ 5.9 7.1 ○ 2.0 ○ </td <td>Saint Vincent Health</td> <td>137</td> <td>·</td> <td>5.6</td> <td>10.2</td> <td>•</td> <td>2.3</td> <td>·</td> <td>·</td> <td>·</td> <td>\$28,157</td>	Saint Vincent Health	137	·	5.6	10.2	•	2.3	·	·	·	\$28,157
Somerset Center Health 35 ○ 7.6 3.3 ○ 6.7 ○ ○ \$11 St Clair Memorial 141 ○ 6.0 4.7 ○ 0.8 ○ ○ \$12 Suburban General/Pgh 28 ○ 7.0 3.7 ○ 3.7 ○ ○ \$12 Titusville Area 9 ○ 4.6 0.0 ○ 0.0 ○ ○ \$8 United Community 29 ○ 5.2 7.7 ○ 3.8 ○ ○ \$8 UPMC Bedford 10 ○ 3.8 12.5 ○ 0.0 ○ ○ \$8 UPMC Braddock 103 ○ 5.8 6.2 ○ 3.1 ○ ○ \$11 UPMC Braddock 103 ○ 5.8 6.2 ○ 3.1 ○ ○ \$11 UPMC Braddock 103 ○ 5.9 7.1 ○ 2.0 ○ <td>Sewickley Valley</td> <td>64</td> <td>\odot</td> <td>5.9</td> <td>8.3</td> <td>\odot</td> <td>1.7</td> <td>0</td> <td>\odot</td> <td>\odot</td> <td>\$12,424</td>	Sewickley Valley	64	\odot	5.9	8.3	\odot	1.7	0	\odot	\odot	\$12,424
St Clair Memorial 141 ○ 6.0 4.7 ○ 0.8 ○ ○ ○ \$12 Suburban General/Pgh 28 ○ 7.0 3.7 ○ ○ ○ ○ \$12 Titusville Area 9 ○ 4.6 0.0 ○ 0.0 ○ ○ ○ \$7 Uniontown 63 ○ 6.3 0.0 ○ 5.3 ○ ○ \$8 United Community 29 ○ 5.2 7.7 ○ 3.8 ○ ○ ○ \$8 UpMC Bedford 10 ○ 3.8 12.5 ○ 0.0 ○ ○ \$8 UPMC Braddock 103 ○ 5.8 6.2 ○ 3.1 ○ ○ \$11 UPMC Braddock 103 ○ 5.9 7.1 ○ 2.0 ○ ○ \$12 UPMC Horizon 103 ○ 5.9 7.1 ○ <td>Sharon Regional</td> <td>59</td> <td>O</td> <td>6.6</td> <td>0.0</td> <td>\odot</td> <td>3.8</td> <td>0</td> <td>\odot</td> <td>\odot</td> <td>\$12,551</td>	Sharon Regional	59	O	6.6	0.0	\odot	3.8	0	\odot	\odot	\$12,551
Suburban General/Pgh 28 ○ 7.0 3.7 ○ 3.7 ○	Somerset Center Health	35	\odot	7.6	3.3	\odot	6.7	0	\odot	\odot	\$11,923
Titusville Area 9 ○ 4.6 0.0 ○ 0.0 ○ ○ 5.7 Uniontown 63 ○ 6.3 0.0 ○ 5.3 ○ ○ ○ 88 United Community 29 ○ 5.2 7.7 ○ 3.8 ○ ○ ○ 88 UPMC Bedford 10 ○ 3.8 12.5 ○ 0.0 ○ ○ ○ \$8 UPMC Braddock 103 ○ 5.8 6.2 ○ 3.1 ○ ○ ○ \$11 UPMC Braddock 103 ○ 5.9 7.1 ○ 2.0 ○ ○ \$12 UPMC Horizon 103 ○ 5.9 7.1 ○ 2.0 ○ ○ \$12 UPMC Lee Regional 129 ○ 6.4 5.8 ○ 3.3 ○ ○ ○ \$12 UPMC McKeesport 110 ○ 4.6	St Clair Memorial	141	·	6.0	4.7	0	0.8	0	\odot	·	\$12,575
Uniontown 63 ○ 6.3 0.0 ○ 5.3 ○ ○ 88 United Community 29 ○ 5.2 7.7 ○ 3.8 ○ ○ \$8 UPMC Bedford 10 ○ 3.8 12.5 ○ 0.0 ○ ○ \$5 UPMC Braddock 103 ○ 5.8 6.2 ○ 3.1 ○ ○ \$11 UPMC Horizon 103 ○ 5.9 7.1 ○ 2.0 ○ ○ \$12 UPMC Horizon 103 ○ 5.9 7.1 ○ 2.0 ○ ○ \$12 UPMC Lee Regional 129 ○ 6.4 5.8 ○ 3.3 ○ ○ ○ \$13 UPMC McKeesport 110 ○ 4.6 8.7 ○ 1.0 ○ ○ \$12 UPMC Northwest 48 ○ 4.1 17.4 ● 0.0 ○ <td>Suburban General/Pgh</td> <td>28</td> <td>\odot</td> <td>7.0</td> <td>3.7</td> <td>\odot</td> <td>3.7</td> <td>·</td> <td>\odot</td> <td>\odot</td> <td>\$12,499</td>	Suburban General/Pgh	28	\odot	7.0	3.7	\odot	3.7	·	\odot	\odot	\$12,499
United Community 29 ○ 5.2 7.7 ○ 3.8 ○ ○ ○ 88 UPMC Bedford 10 ○ 3.8 12.5 ○ 0.0 ○ ○ ○ \$5 UPMC Braddock 103 ○ 5.8 6.2 ○ 3.1 ○ ○ \$11 UPMC Horizon 103 ○ 5.9 7.1 ○ 2.0 ○ ○ \$12 UPMC Lee Regional 129 ○ 6.4 5.8 ○ 3.3 ○ ○ ○ \$12 UPMC McKeesport 110 ○ 4.6 8.7 ○ 1.0 ○ ○ \$12 UPMC Northwest 48 ○ 4.1 17.4 ● 0.0 ○ ○ \$66 UPMC Passavant 116 ○ 6.8 6.5 ○ 7.4 ○ ○ \$17 UPMC Presby Shadyside 397 ○ 6.7 3.2	Titusville Area	9	\odot	4.6	0.0	\odot	0.0	0	\odot	\odot	\$7,354
UPMC Bedford 10 ○ 3.8 12.5 ○ 0.0 ○ ○ \$5 UPMC Braddock 103 ○ 5.8 6.2 ○ 3.1 ○ ○ \$11 UPMC Horizon 103 ○ 5.9 7.1 ○ 2.0 ○ ○ \$12 UPMC Lee Regional 129 ○ 6.4 5.8 ○ 3.3 ○ ○ ○ \$12 UPMC McKeesport 110 ○ 4.6 8.7 ○ 1.0 ○ ○ \$12 UPMC Northwest 48 ○ 4.1 17.4 ● 0.0 ○ ○ \$6 UPMC Presby Shadyside 397 ○ 6.7 3.2 ○ 7.8 ● ○ \$25 UPMC South Side 79 ○ 6.8 2.9 ○ 4.3 ○ ○ \$16 UPMC St Margaret 124 ○ 5.6 7.6 ○ 1.7	Uniontown	63	O	6.3	0.0	\odot	5.3	0	\odot	\odot	\$8,682
UPMC Braddock 103 ○ 5.8 6.2 ○ 3.1 ○ ○ \$11 UPMC Horizon 103 ○ 5.9 7.1 ○ 2.0 ○ ○ ○ \$12 UPMC Lee Regional 129 ○ 6.4 5.8 ○ 3.3 ○ ○ ○ \$13 UPMC McKeesport 110 ○ 4.6 8.7 ○ 1.0 ○ ○ \$12 UPMC Northwest 48 ○ 4.1 17.4 ● 0.0 ○ ○ \$12 UPMC Presby Shadyside 397 ○ 6.7 3.2 ○ 7.8 ● ○ \$25 UPMC South Side 79 ○ 6.8 2.9 ○ 4.3 ○ ○ ○ \$16 UPMC St Margaret 124 ○ 5.6 7.6 ○ 1.7 ○ ○ ○ \$16 Warren General 10 ○ 5.4	United Community	29	\odot	5.2	7.7	\odot	3.8	0	\odot	\odot	\$8,948
UPMC Horizon 103 ○ 5.9 7.1 ○ 2.0 ○ ○ \$12 UPMC Lee Regional 129 ○ 6.4 5.8 ○ 3.3 ○ ○ ○ \$13 UPMC McKeesport 110 ○ 4.6 8.7 ○ 1.0 ○ ○ ○ \$12 UPMC Northwest 48 ○ 4.1 17.4 ● 0.0 ○ ○ ○ \$6 UPMC Passavant 116 ○ 6.8 6.5 ○ 7.4 ○ ○ ○ \$17 UPMC Presby Shadyside 397 ○ 6.7 3.2 ○ 7.8 ● ○ \$25 UPMC South Side 79 ○ 6.8 2.9 ○ 4.3 ○ ○ ○ \$16 UPMC St Margaret 124 ○ 5.6 7.6 ○ 1.7 ○ ○ ○ \$16 Warren General 10	UPMC Bedford	10	\odot	3.8	12.5	\odot	0.0	\odot	\odot	\odot	\$5,849
UPMC Lee Regional 129 ○ 6.4 5.8 ○ 3.3 ○ ○ \$13 UPMC McKeesport 110 ○ 4.6 8.7 ○ 1.0 ○ ○ ○ \$12 UPMC Northwest 48 ○ 4.1 17.4 ● 0.0 ○ ○ ○ \$6 UPMC Passavant 116 ○ 6.8 6.5 ○ 7.4 ○ ○ ○ \$17 UPMC Presby Shadyside 397 ○ 6.7 3.2 ○ 7.8 ● ○ \$25 UPMC South Side 79 ○ 6.8 2.9 ○ 4.3 ○ ○ ○ \$16 UPMC St Margaret 124 ○ 5.6 7.6 ○ 1.7 ○ ○ ○ \$16 Warren General 10 ○ 5.4 0.0 ○ 0.0 ○ ○ ○ \$13 Western Pennsylvania 108	UPMC Braddock	103	\odot	5.8	6.2	\odot	3.1	\odot	0	\odot	\$11,254
UPMC McKeesport 110 ○ 4.6 8.7 ○ 1.0 ○ ○ \$12 UPMC Northwest 48 ○ 4.1 17.4 ● 0.0 ○ ○ ○ \$6 UPMC Passavant 116 ○ 6.8 6.5 ○ 7.4 ○ ○ ○ \$17 UPMC Presby Shadyside 397 ○ 6.7 3.2 ○ 7.8 ● ○ \$25 UPMC South Side 79 ○ 6.8 2.9 ○ 4.3 ○ ○ ○ \$16 UPMC St Margaret 124 ○ 5.6 7.6 ○ 1.7 ○ ○ ○ \$16 Warren General 10 ○ 5.4 0.0 ○ 0.0 ○ ○ \$9 Washington 114 ○ 5.7 4.6 ○ 2.8 ○ ○ ○ \$13 Western Pennsylvania 10 5.8	UPMC Horizon	103	\odot	5.9	7.1	\odot	2.0	\odot	\odot	\odot	\$12,188
UPMC Northwest 48 ○ 4.1 17.4 ● 0.0 ○ ○ ○ \$6 UPMC Passavant 116 ○ 6.8 6.5 ○ 7.4 ○ ○ ○ \$17 UPMC Presby Shadyside 397 ○ 6.7 3.2 ○ 7.8 ● ○ ○ \$25 UPMC South Side 79 ○ 6.8 2.9 ○ 4.3 ○ ○ ○ \$16 UPMC St Margaret 124 ○ 5.6 7.6 ○ 1.7 ○ ○ \$16 Warren General 10 ○ 5.4 0.0 ○ 0.0 ○ ○ ○ \$9 Washington 114 ○ 5.7 4.6 ○ 2.8 ○ ○ ○ \$13 Western Pennsylvania 108 ○ 6.0 6.1 ○ 3.0 ○ ○ ○ \$19 Westmoreland Regional <td>UPMC Lee Regional</td> <td>129</td> <td>\odot</td> <td>6.4</td> <td>5.8</td> <td>\odot</td> <td>3.3</td> <td>0</td> <td>\odot</td> <td>0</td> <td>\$13,882</td>	UPMC Lee Regional	129	\odot	6.4	5.8	\odot	3.3	0	\odot	0	\$13,882
UPMC Passavant 116 ⊙ 6.8 6.5 ⊙ 7.4 ⊙ ⊙ \$17 UPMC Presby Shadyside 397 ⊙ 6.7 3.2 ⊙ 7.8 ● ⊙ \$25 UPMC South Side 79 ⊙ 6.8 2.9 ⊙ 4.3 ⊙ ⊙ \$16 UPMC St Margaret 124 ⊙ 5.6 7.6 ⊙ 1.7 ⊙ ⊙ \$16 Warren General 10 ⊙ 5.4 0.0 ⊙ 0.0 ⊙ ⊙ \$9 Washington 114 ⊙ 5.7 4.6 ⊙ 2.8 ⊙ ⊙ ⊙ \$13 Western Pennsylvania 108 ⊙ 6.0 6.1 ⊙ 3.0 ⊙ ⊙ ○ \$19 Westmoreland Regional 91 ⊙ 5.8 4.9 ⊙ 4.9 ⊙ ⊙ ⊙ \$14 Windber 17 ✓ 4.8 0.0	UPMC McKeesport	110	\odot	4.6	8.7	\odot	1.0	0	\odot	\odot	\$12,931
UPMC Presby Shadyside 397 ⊙ 6.7 3.2 ⊙ 7.8 ● ⊙ \$25 UPMC South Side 79 ⊙ 6.8 2.9 ⊙ 4.3 ⊙ ⊙ © \$16 UPMC St Margaret 124 ⊙ 5.6 7.6 ⊙ 1.7 ⊙ ⊙ \$16 Warren General 10 ⊙ 5.4 0.0 ⊙ 0.0 ⊙ ⊙ 9 Washington 114 ⊙ 5.7 4.6 ⊙ 2.8 ⊙ ⊙ ⊙ \$13 Western Pennsylvania 108 ⊙ 6.0 6.1 ⊙ 3.0 ⊙ ⊙ ⊙ \$19 Westmoreland Regional 91 ⊙ 5.8 4.9 ⊙ 4.9 ⊙ ⊙ ⊙ \$9 Windber 17 ⊙ 4.8 0.0 ⊙ 0.0 ⊙ ⊙ ⊙ \$9	UPMC Northwest	48	\odot	4.1	17.4		0.0	\odot	\odot	\odot	\$6,494
UPMC South Side 79 ⊙ 6.8 2.9 ⊙ 4.3 ⊙ ⊙ \$16 UPMC St Margaret 124 ⊙ 5.6 7.6 ⊙ 1.7 ⊙ ⊙ \$16 Warren General 10 ⊙ 5.4 0.0 ⊙ 0.0 ⊙ ⊙ 9 Washington 114 ⊙ 5.7 4.6 ⊙ 2.8 ⊙ ⊙ ⊙ \$13 Western Pennsylvania 108 ⊙ 6.0 6.1 ⊙ 3.0 ⊙ ⊙ ⊙ \$19 Westmoreland Regional 91 ⊙ 5.8 4.9 ⊙ 4.9 ⊙ ⊙ ⊙ \$14 Windber 17 ⊙ 4.8 0.0 ⊙ 0.0 ⊙ ⊙ ⊙ 9	UPMC Passavant	116	\odot	6.8	6.5	\odot	7.4	\odot	\odot	\odot	\$17,962
UPMC St Margaret 124 ⊙ 5.6 7.6 ⊙ 1.7 ⊙ ⊙ \$16 Warren General 10 ⊙ 5.4 0.0 ⊙ 0.0 ⊙ ⊙ 99 Washington 114 ⊙ 5.7 4.6 ⊙ 2.8 ⊙ ⊙ ⊙ \$13 Western Pennsylvania 108 ⊙ 6.0 6.1 ⊙ 3.0 ⊙ ⊙ ⊙ \$19 Westmoreland Regional 91 ⊙ 5.8 4.9 ⊙ 4.9 ⊙ ⊙ ⊙ \$14 Windber 17 ⊙ 4.8 0.0 ⊙ 0.0 ⊙ ⊙ ⊙ \$9	UPMC Presby Shadyside	397	\odot	6.7	3.2	\odot	7.8	•		\odot	\$25,279
Warren General 10 ⊙ 5.4 0.0 ⊙ 0.0 ⊙ ⊙ \$9 Washington 114 ⊙ 5.7 4.6 ⊙ 2.8 ⊙ ⊙ ⊙ \$13 Western Pennsylvania 108 ⊙ 6.0 6.1 ⊙ 3.0 ⊙ ⊙ ⊙ \$19 Westmoreland Regional 91 ⊙ 5.8 4.9 ⊙ 4.9 ⊙ ⊙ ⊙ \$14 Windber 17 ⊙ 4.8 0.0 ⊙ 0.0 ⊙ ⊙ ⊙ 9	UPMC South Side	79	\odot	6.8	2.9	\odot	4.3	\odot	\odot	\odot	\$16,105
Washington 114 ⊙ 5.7 4.6 ⊙ 2.8 ⊙ ⊙ © \$13 Western Pennsylvania 108 ⊙ 6.0 6.1 ⊙ 3.0 ⊙ ⊙ ⊙ \$19 Westmoreland Regional 91 ⊙ 5.8 4.9 ⊙ 4.9 ⊙ ⊙ © \$14 Windber 17 ⊙ 4.8 0.0 ⊙ 0.0 ⊙ ⊙ 9	UPMC St Margaret	124	\odot	5.6	7.6	\odot	1.7	\odot	\odot	\odot	\$16,414
Western Pennsylvania 108 ⊙ 6.0 6.1 ⊙ 3.0 ⊙ ⊙ \$19 Westmoreland Regional 91 ⊙ 5.8 4.9 ⊙ 4.9 ⊙ ⊙ \$14 Windber 17 ⊙ 4.8 0.0 ⊙ 0.0 ⊙ ⊙ \$9	Warren General	10	\odot	5.4	0.0	\odot	0.0	\odot	\odot	\odot	\$9,375
Westmoreland Regional 91 ⊙ 5.8 4.9 ⊙ 4.9 ⊙ ⊙ \$14 Windber 17 ⊙ 4.8 0.0 ⊙ 0.0 ⊙ ⊙ \$9	Washington	114	0	5.7	4.6	0	2.8	0	0	0	\$13,279
Windber 17 ⊙ 4.8 0.0 ⊙ 0.0 ⊙ ⊙ \$9	Western Pennsylvania	108	0	6.0	6.1	O	3.0	0	0	0	\$19,287
	Westmoreland Regional	91	0	5.8	4.9	\odot	4.9	0	\odot	\odot	\$14,009
Western Pennsylvania 4,537 6.1 5.0 4.0 \$14	Windber	17	0	4.8	0.0	\odot	0.0	0	\odot	\odot	\$9,929
	Western Pennsylvania	4,537		6.1	5.0		4.0				\$14,793
TOTAL: Statewide 12,380 6.3 5.0 5.0 \$24	TOTAL: Statewide	12,380		6.3	5.0		5.0				\$24,798



 \odot Not significantly different than expected.

O Significantly lower than expected.

 $\ensuremath{\mathsf{NR}}$ $\ensuremath{\mathsf{Not}}$ reported. Had fewer than five cases evaluated.

Kidney and Urinary Tract Infections

					Outlie	Cases	Read			
Hospital			Length	Short Ler	ngth of Stay	Long Ler	ngth of Stay	% for	% for	
	Cases	Mortality Rating	of Stay	%	Rating	%	Rating	Any Reason	Complication or Infection	Average Charge
Aliquippa Community	80	0	4.0	5.1	0	3.8	0	0	0	\$6,081
Alle-Kiski	174	0	3.5	7.0	0	1.2	0	0	0	\$7,409
Allegheny General	175	0	4.0	5.2	0	4.6	0	0	0	\$12,460
Altoona	161	0	4.1	3.8	0	5.7	0	0	0	\$7,498
Bon Secours Holy Family	45	0	5.3	4.7	0	9.3	0	·	·	\$7,813
Bradford Regional	57	0	4.1	3.5	0	0.0	0	0	0	\$5,515
Brookville	63	0	4.1	1.6	0	1.6	0	0	0	\$5,213
Brownsville General	54	0	4.5	1.9	0	1.9	0	0	0	\$5,718
Butler Memorial	163	0	3.9	1.3	0	1.9	0	0	0	\$5,945
Canonsburg General	98	0	4.4	8.3	0	3.1	0	•	0	\$8,666
Charles Cole Memorial	44	0	4.1	4.7	0	0.0	0	0	0	\$5,243
Clarion	71	0	3.0	11.3	•	0.0	0	0	0	\$4,207
Clearfield	35	0	3.2	8.6	0	0.0	0	0	0	\$5,249
Conemaugh Valley Memorial	170	0	4.2	3.6	0	4.1	0	0	0	\$9,190
Corry Memorial	42	0	3.6	2.4	0	0.0	0	0	0	\$6,342
DuBois Regional	68	0	3.5	5.9	0	1.5	0	0	0	\$6,441
Elk Regional	31	·	3.7	0.0	·	0.0	0	·	0	\$5,275
Ellwood City	49	0	3.8	6.1	0	0.0	0	0	0	\$4,645
Forbes Regional	253	0	4.0	6.8	0	1.2	0	0	•	\$7,574
Frick	79	0	4.8	3.8	0	1.3	0	•	0	\$7,964
Greene County Memorial	51	0	3.4	4.1	0	0.0	0	0	0	\$4,628
Hamot	92	0	4.4	4.4	0	6.7	0	0	0	\$9,334
Highlands	23	0	3.4	4.3	0	0.0	0	0	0	\$3,610
Indiana Regional	204	0	4.4	3.6	0	4.1	0	0	0	\$7,075
Jameson Memorial	184	0	4.6	2.8	0	3.9	0	0	0	\$6,085
Kane Community	18	0	3.7	5.6	0	0.0	0	0	0	\$5,171
Latrobe Area	143	0	4.0	4.2	0	2.8	0	0	0	\$7,219
Magee-Womens	15	0	2.9	6.7	0	0.0	0	0	0	\$8,316
Meadville	61	0	4.6	3.3	0	6.6	0	\odot	0	\$5,892
Medical Center Beaver	229	0	4.1	7.6	0	2.7	0	0	0	\$7,412
Mercy Jeannette	96	0	4.1	5.2	0	2.1	0	0	0	\$6,687
Mercy Pittsburgh	204	0	4.2	8.4	0	4.4	0	0	0	\$11,601
Mercy Providence	59	0	5.8	0.0	0	15.3	•	•	0	\$9,105

- Significantly higher than expected.
- \odot Not significantly different than expected.
- O Significantly lower than expected.
- NR Not reported. Had fewer than five cases evaluated.

Kidney and Urinary Tract Infections

					Outlier	Cases	Read	_		
			Length	Short Ler	ngth of Stay	Long Ler	igth of Stay	% for	% for	
Hospital	Cases	Mortality Rating	of Stay	%	Rating	%	Rating	Any Reason	Complication or Infection	Average Charge
Meyersdale Community	25	0	3.3	16.0	•	0.0	0	0	0	\$5,552
Miners	37	0	3.8	2.7	0	2.7	0	0	0	\$7,031
Monongahela Valley	157	0	5.0	1.3	0	9.1	•	0	0	\$8,677
Monsour	31	0	5.0	0.0	0	0.0	0	0	0	\$11,123
Nason	71	0	4.2	1.4	0	8.6	0	0	0	\$5,117
Ohio Valley General	64	0	4.3	1.6	0	6.5	0	0	0	\$8,103
Punxsutawney Area	81	0	4.6	1.2	0	3.7	0	0	0	\$4,820
Saint Vincent Health	134	0	3.8	7.5	0	2.3	0	0	0	\$12,645
Sewickley Valley	166	0	3.9	6.9	0	3.8	0	0	0	\$8,708
Sharon Regional	116	0	4.7	3.4	0	6.9	0	0	0	\$6,960
Somerset Center Health	121	0	5.1	7.6	0	8.5	0	0	0	\$7,559
St Clair Memorial	230	0	4.6	4.5	0	7.6	0	0	0	\$8,420
Suburban General/Pgh	76	0	4.8	4.1	0	2.7	0	•	0	\$7,633
Titusville Area	49	0	3.6	10.6	0	0.0	0	0	0	\$4,183
Uniontown	181	0	4.7	2.3	0	6.8	0	0	0	\$5,479
United Community	70	0	3.7	5.9	0	1.5	0	0	0	\$6,123
UPMC Bedford	27	0	2.7	14.8	•	0.0	0	0	0	\$4,712
UPMC Braddock	101	0	4.1	3.0	0	2.0	0	0	0	\$7,064
UPMC Horizon	78	0	3.6	2.6	0	0.0	0	0	0	\$6,256
UPMC Lee Regional	72	0	3.6	6.9	0	2.8	0	0	0	\$7,234
UPMC McKeesport	88	0	3.5	10.2	•	2.3	0	0	0	\$8,179
UPMC Northwest	100	0	3.9	3.0	0	2.0	0	0	0	\$4,906
UPMC Passavant	155	0	4.2	5.9	0	2.6	0	0	0	\$10,590
UPMC Presby Shadyside	367	0	3.9	8.7	•	3.8	0	•	•	\$15,231
UPMC South Side	89	0	4.5	2.3	0	2.3	0	0	0	\$10,193
UPMC St Margaret	229	0	4.0	4.9	0	2.7	0	0	0	\$10,188
Warren General	35	0	4.6	2.9	0	2.9	0	0	0	\$7,919
Washington	169	0	4.1	4.8	0	3.0	0	0	0	\$8,775
Western Pennsylvania	213	0	3.7	8.1	0	4.3	0	0	0	\$10,495
Westmoreland Regional	141	0	4.2	4.3	0	2.9	0	0	0	\$8,371
Windber	42	·	3.2	5.0	0	0.0	0	·	0	\$7,280
Western Pennsylvania	7,260		4.2	5.0		3.7				\$8,172
TOTAL: Statewide	19,840		4.3	5.0		5.0				\$15,509



 \odot Not significantly different than expected.

O Significantly lower than expected.

NR Not reported. Had fewer than five cases evaluated.

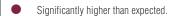
Pneumonia - Aspiration

					Outlier	Cases	Readmission Rating			
			Length	Short Le	ngth of Stay	Long Len	igth of Stay	For	For	_
Hospital	Cases	Mortality Rating	of Stay	%	Rating	%	Rating	Any Reason	Complication or Infection	Average Charge
Aliquippa Community	39	0	7.9	0.0	·	3.0	·	·	·	\$12,695
Alle-Kiski	126	\odot	6.5	4.6	\odot	2.8	0	\odot	0	\$14,755
Allegheny General	49	\odot	7.6	6.7	\odot	15.6		\odot	0	\$22,321
Altoona	62	\odot	6.0	6.1	\odot	2.0	\odot	\odot	0	\$13,068
Bon Secours Holy Family	35	\odot	6.7	3.7	\odot	0.0	·	\odot	O	\$11,635
Bradford Regional	13	\odot	10.3	11.1	\odot	22.2	0	\odot	0	\$16,218
Brookville	18	\odot	8.0	0.0	\odot	0.0	0	\odot	0	\$9,827
Brownsville General	8	\odot	9.9	0.0	\odot	0.0	0	\odot	0	\$10,848
Butler Memorial	91	0	5.8	2.5	0	0.0	0	·	·	\$9,871
Canonsburg General	36	0	7.0	6.7	0	3.3	0	·	•	\$13,237
Charles Cole Memorial	23	0	7.4	0.0	0	5.6	0	·	0	\$7,810
Clarion	23	0	5.0	21.1	•	0.0	0	·	0	\$7,789
Clearfield	12	0	5.7	9.1	·	0.0	0	0	0	\$9,773
Conemaugh Valley Memorial	88	0	7.6	0.0	0	4.9	0	0	0	\$20,682
Corry Memorial	6	0	NR	NR	NR	NR	NR	NR	NR	\$8,371
DuBois Regional	25	0	7.1	0.0	0	0.0	0	·	0	\$13,239
Elk Regional	10	0	6.9	0.0	0	0.0	0	0	0	\$7,252
Ellwood City	5	0	7.3	0.0	0	0.0	0	NR	NR	\$10,687
Forbes Regional	68	0	7.8	5.0	0	5.0	0	0	0	\$14,933
Frick	47	0	6.4	2.6	0	0.0	0	•	0	\$10,140
Greene County Memorial	49	0	4.5	4.4	0	0.0	0	0	0	\$7,666
Hamot	52	0	7.2	4.3	0	6.5	0	0	0	\$15,581
Highlands	3	NR	NR	NR	NR	NR	NR	NR	NR	NR
Indiana Regional	146	0	6.6	2.4	0	1.6	0	·	0	\$12,063
Jameson Memorial	83	0	8.0	4.3	0	1.4	0	·	•	\$12,028
Kane Community	14	0	6.0	0.0	0	0.0	0	0	0	\$9,330
Latrobe Area	61	0	5.9	4.3	0	0.0	0	0	0	\$11,460
Magee-Womens	0	NR	NR	NR	NR	NR	NR	NR	NR	NR
Meadville	72	·	8.1	1.5	·	1.5	0	·	0	\$11,572
Medical Center Beaver	158	•	8.5	4.9	0	8.9	0	0	0	\$15,201
Mercy Jeannette	63	0	6.9	1.9	0	1.9	0	0	0	\$11,574
Mercy Pittsburgh	108	0	7.7	4.2	0	8.3	0	0	0	\$21,652
Mercy Providence	6	0	7.5	0.0	0	0.0	0	0	0	\$14,046

- Significantly higher than expected.
- O Not significantly different than expected.
- O Significantly lower than expected.
- NR Not reported. Had fewer than five cases evaluated.

Pneumonia - Aspiration

					Outlier	Cases	Readmission Rating		_	
			Length	Short Ler	igth of Stay	Long Len	gth of Stay	For	For	
Hospital C	Cases	Mortality Rating	of Stay	%	Rating	%	Rating	Any Reason	Complication or Infection	Average Charge
Meyersdale Community	4	NR	NR	NR	NR	NR	NR	NR	NR	NR
Miners	10	\odot	3.3	0.0	\odot	14.3	0	\odot	0	\$8,767
Monongahela Valley	62	\odot	9.2	0.0	\odot	9.1	0	\odot	0	\$16,853
Monsour	22	\odot	10.9	0.0	\odot	15.8	0	•		\$26,878
Nason	3	NR	NR	NR	NR	NR	NR	NR	NR	NR
Ohio Valley General	17	\odot	7.9	0.0	\odot	7.1	0	\odot	0	\$12,754
Punxsutawney Area	11	\odot	9.9	0.0	\odot	20.0	0	\odot	0	\$11,226
Saint Vincent Health	39	\odot	7.9	0.0	\odot	3.6	0	0	0	\$22,601
Sewickley Valley	38	\odot	6.2	2.9	\odot	2.9	0	0	0	\$12,349
Sharon Regional	43	\odot	5.3	12.1	\odot	3.0	0	\odot	0	\$8,204
Somerset Center Health	27	\odot	8.3	4.5	\odot	13.6	0	\odot	0	\$13,875
St Clair Memorial	109	\odot	6.5	2.1	\odot	1.0	O	\odot	0	\$12,707
Suburban General/Pgh	10	\odot	8.7	0.0	\odot	0.0	0	0	0	\$13,847
Titusville Area	13	\odot	4.3	0.0	\odot	0.0	0	0	0	\$5,330
Uniontown	74	\odot	9.0	1.8	\odot	5.5	0	\odot	0	\$10,875
United Community	19	\odot	6.5	7.1	\odot	7.1	0	0	0	\$10,847
UPMC Bedford	5	0	NR	NR	NR	NR	NR	NR	NR	\$8,368
UPMC Braddock	38	0	6.1	13.3	\odot	0.0	0	0	0	\$13,399
UPMC Horizon	72	\odot	6.5	4.6	\odot	3.1	0	\odot	0	\$11,834
UPMC Lee Regional	23	\odot	7.5	0.0	\odot	5.3	0	\odot	0	\$12,840
UPMC McKeesport	76	\odot	7.1	7.2	\odot	4.3	0	0	0	\$13,944
UPMC Northwest	84	\odot	5.6	1.3	\odot	3.9	0	0	0	\$7,272
UPMC Passavant	149	\odot	7.4	4.0	\odot	2.4	0	0	0	\$18,750
UPMC Presby Shadyside	242	\odot	6.3	7.9	\odot	6.0	0	\odot	0	\$26,399
UPMC South Side	47	\odot	7.5	4.7	\odot	4.7	0	0	0	\$14,561
UPMC St Margaret	126	\odot	7.5	5.5	\odot	5.5	0	0	0	\$19,562
Warren General	17	\odot	6.5	7.1	\odot	0.0	0	O	0	\$13,886
Washington	76	\odot	6.2	4.5	\odot	0.0	0	0	0	\$14,534
Western Pennsylvania	80	O	6.4	8.3	O	2.8	0	O	0	\$19,317
Westmoreland Regional	105	O	6.2	6.8	0	2.3	0	0	0	\$12,234
Windber	12	0	5.3	0.0	0	0.0	0	0	0	\$13,938
Western Pennsylvania	3,510		7.0	4.5		3.9				\$14,803
TOTAL: Statewide	9,361		7.2	5.0		5.0				\$26,087



 \odot Not significantly different than expected.

O Significantly lower than expected.

NR Not reported. Had fewer than five cases evaluated.

Pneumonia - Infectious

Postpial Postpial						Outlier	Cases	Readmission Rating		_	
Hospital Cases Rating Stay	Hospital			_	Short Lei	ngth of Stay	Long Len	gth of Stay			
All-Hiski		Cases			%	Rating	%	Rating	-		
Allegheny General 268 ○ 4.9 11.3 ● 4.7 ○ ○ ○ \$16,962 Alloona 290 ○ 4.8 4.7 ○ 3.3 ○ ○ ○ \$9,226 Bon Secours Holy Family 164 ○ 6.0 3.9 ○ 8.6 ○ ○ ○ \$10,479 Bradford Regional 134 ○ 5.0 8.6 ○ 1.5 ○ ○ ○ \$8,448 Brownsville General 118 ○ 6.3 5.4 ○ 6.3 ○ ○ ○ \$8,448 Butler Memorial 317 ○ 5.0 10.8 ● 3.3 ○ ○ ○ \$8,248 Butler Memorial 114 ○ 5.2 0.9 ○ 2.8 ○ ○ ○ \$6,127 Caronsburg General 252 ○ 5.4 5.8 ○ 2.6 ○ ○ \$6,127 <tr< td=""><td>Aliquippa Community</td><td>134</td><td>0</td><td>6.0</td><td>3.1</td><td>0</td><td>5.4</td><td>0</td><td>·</td><td>•</td><td>\$9,247</td></tr<>	Aliquippa Community	134	0	6.0	3.1	0	5.4	0	·	•	\$9,247
Alloona 290	Alle-Kiski	461	0	5.1	7.0	0	4.0	0	·	·	\$11,706
Bon Secours Holy Family 164 ○ 6.0 3.9 ○ 8.6 ○ ○ ○ \$10,479 Bradford Regional 134 ○ 5.0 8.6 ○ 1.6 ○ ○ ○ \$8,244 Brownsville General 118 ○ 6.3 5.4 ○ 6.3 ○ ○ ○ \$8,461 Butter Memorial 317 ○ 5.0 10.8 ● 3.3 ○ ○ ○ \$7,76 Canonsburg General 252 ○ 5.4 5.8 ○ 5.0 ○ ● \$11,418 Charles Cole Memorial 114 ○ 5.2 0.9 ○ 2.8 ○ ○ ○ \$6,52 Clarion 159 ○ 4.6 5.8 ○ 2.6 ○ ○ ○ \$6,52 Clarion 159 ○ 4.6 5.8 ○ 2.6 ○ ○ ○ \$8,125	Allegheny General	268	\odot	4.9	11.3	•	4.7	0	\odot	\odot	\$16,962
Bradlord Regional 134 ○ 5.0 8.6 ○ 1.6 ○ ○ ○ 8,244 Brownsville General 118 ○ 4.7 7.7 ○ 1.5 ○ ○ ○ \$6,142 Brownsville General 118 ○ 6.3 5.4 ○ 6.3 ○ ○ ○ \$8,661 Butler Memorial 317 ○ 5.0 10.8 ● 3.3 ○ ○ ○ \$7,760 Canorsburg General 252 ○ 5.4 5.8 ○ 5.0 ○ ● \$11,418 Charles Cole Memorial 114 ○ 5.2 0.9 ○ 2.8 ○ ○ ○ \$6,127 Clarion 159 0 4.6 5.8 ○ 2.6 ○ ○ ○ \$6,224 Correlatigh Valley Memorial 318 ○ 5.2 3.3 ○ 4.9 ○ ○ ○ \$3,134 <td>Altoona</td> <td>290</td> <td>\odot</td> <td>4.8</td> <td>4.7</td> <td>\odot</td> <td>3.3</td> <td>0</td> <td>\odot</td> <td>\odot</td> <td>\$9,226</td>	Altoona	290	\odot	4.8	4.7	\odot	3.3	0	\odot	\odot	\$9,226
Brookville 137 ○ 4.7 7.7 ○ 1.5 ○ ○ \$6,142 Brownsville General 118 ○ 6.3 5.4 ○ 6.3 ○ ○ ○ \$8,461 Butler Memorial 317 ○ 5.0 10.8 ● 3.3 ○ ○ ○ \$7,760 Canonsburg General 252 ○ 5.4 5.8 ○ 5.0 ○ ● \$11,418 Charles Cole Memorial 114 ○ 5.2 0.9 ○ 2.8 ○ ○ ○ \$6,527 Clarion 159 ○ 4.6 5.8 ○ 2.6 ○ ○ \$6,356 Clearlield 118 ○ 5.2 2.7 ○ ○ ○ \$8,356 Conemaugh Valley Memorial 318 ○ 5.2 2.7 ○ ○ ○ \$8,231 Corry Memorial 155 ○ 4.6 4.0 <t< td=""><td>Bon Secours Holy Family</td><td>164</td><td>\odot</td><td>6.0</td><td>3.9</td><td>\odot</td><td>8.6</td><td>·</td><td>\odot</td><td>\odot</td><td>\$10,479</td></t<>	Bon Secours Holy Family	164	\odot	6.0	3.9	\odot	8.6	·	\odot	\odot	\$10,479
Brownsville General 118 ○ 6.3 5.4 ○ 6.3 ○ ○ S8,461 Butler Memorial 317 ○ 5.0 10.8 ● 3.3 ○ ○ ○ \$7,760 Canonsburg General 252 ○ 5.4 5.8 ○ 5.0 ○ ● \$11,418 Charles Cole Memorial 114 ○ 5.2 0.9 ○ 2.8 ○ ○ ○ \$6,127 Clarion 159 ○ 4.6 5.8 ○ 2.6 ○ ○ ○ \$6,356 Clearineld 118 ○ 5.2 2.7 ○ 2.7 ○ ○ \$8,245 Conemaugh Valley Memorial 318 ○ 5.2 2.7 ○ 2.7 ○ ○ ○ \$8,245 Conemaugh Valley Memorial 155 ○ 4.6 4.0 ○ 0.7 ○ ○ \$8,215 El Regional 151 <td>Bradford Regional</td> <td>134</td> <td>0</td> <td>5.0</td> <td>8.6</td> <td>0</td> <td>1.6</td> <td>0</td> <td>0</td> <td>·</td> <td>\$8,244</td>	Bradford Regional	134	0	5.0	8.6	0	1.6	0	0	·	\$8,244
Butler Memorial 317 ○ 5.0 10.8 ● 3.3 ○ ○ 57,760 Canonsburg General 252 ○ 5.4 5.8 ○ 5.0 ○ ● \$11,418 Charles Cole Memorial 114 ○ 5.2 0.9 ○ 2.8 ○ ○ ○ \$6,356 Clearlield 118 ○ 5.2 2.7 ○ ○ ○ \$8,245 Conemaugh Valley Memorial 318 ○ 5.2 2.7 ○ ○ ○ \$8,245 Corry Memorial 155 ○ 4.6 4.0 ○ 0.7 ○ ○ ○ \$13,164 Corry Memorial 155 ○ 4.6 4.0 ○ 0.7 ○ ○ ○ \$8,035 El Wood City 74 ○ 5.2 0.0 ○ 2.8 ○ ○ ○ \$6,556 Forbes Regional 452 ○ 5.8	Brookville	137	\odot	4.7	7.7	\odot	1.5	0	\odot	\odot	\$6,142
Canonsburg General 252 ○ 5.4 5.8 ○ 5.0 ○ ● \$11.418 Charles Cole Memorial 114 ○ 5.2 0.9 ○ 2.8 ○ ○ ○ \$6,127 Clarion 159 ○ 4.6 5.8 ○ 2.6 ○ ○ ○ \$6,356 Clearfield 118 ○ 5.2 2.7 ○ 2.7 ○ ○ \$8,245 Conemaugh Valley Memorial 318 ○ 5.2 3.3 ○ 4.9 ○ ○ \$13,164 Corry Memorial 155 ○ 4.6 4.0 ○ 0.7 ○ ○ \$9,031 DuBois Regional 211 ○ 4.3 8.6 ● 2.4 ○ ○ \$8,825 Elk Regional 154 ○ 4.3 8.3 ○ 1.4 ○ ○ \$6,550 Forbes Regional 452 ○ 5.8 <t< td=""><td>Brownsville General</td><td>118</td><td>\odot</td><td>6.3</td><td>5.4</td><td>\odot</td><td>6.3</td><td>0</td><td>\odot</td><td>\odot</td><td>\$8,461</td></t<>	Brownsville General	118	\odot	6.3	5.4	\odot	6.3	0	\odot	\odot	\$8,461
Charles Cole Memorial 114 ○ 5.2 0.9 ○ 2.8 ○ ○ ○ \$6,127 Clarion 159 ○ 4.6 5.8 ○ 2.6 ○ ○ ○ \$6,356 Clearlield 118 ○ 5.2 2.7 ○ ○ ○ \$8,245 Conemaugh Valley Memorial 318 ○ 5.2 2.3 ○ 4.9 ○ ○ ○ \$13,164 Corry Memorial 155 ○ 4.6 4.0 ○ 0.7 ○ ○ ○ \$9,031 DuBois Regional 211 ○ 4.3 8.6 ● 2.4 ○ ○ ○ \$8,825 Elik Regional 154 ○ 4.3 8.3 ○ 1.4 ○ ○ ○ \$6,510 Elikood City 74 ○ 5.2 0.0 ○ 2.8 ○ ○ ○ \$6,550 Forbes Regional	Butler Memorial	317	\odot	5.0	10.8	•	3.3	·	\odot	\odot	\$7,760
Clarion 159 ○ 4.6 5.8 ○ 2.6 ○ ○ \$6,356 Clearlield 118 ○ 5.2 2.7 ○ 2.7 ○ ○ ○ \$8,245 Conemaugh Valley Memorial 318 ○ 5.2 3.3 ○ 4.9 ○ ○ ○ \$13,164 Corry Memorial 155 ○ 4.6 4.0 ○ 0.7 ○ ○ \$9,031 DuBois Regional 211 ○ 4.3 8.6 ● 2.4 ○ ○ ○ \$8,825 Elk Regional 154 ○ 4.3 8.3 ○ 1.4 ○ ○ ○ \$8,655 Elk Regional 452 ○ 5.8 5.5 ○ 8.3 ● ○ ○ \$6,550 Forbes Regional 452 ○ 5.8 5.5 ○ 8.3 ● ○ ○ \$11,816 Frick 176 </td <td>Canonsburg General</td> <td>252</td> <td>\odot</td> <td>5.4</td> <td>5.8</td> <td>\odot</td> <td>5.0</td> <td>0</td> <td>•</td> <td>•</td> <td>\$11,418</td>	Canonsburg General	252	\odot	5.4	5.8	\odot	5.0	0	•	•	\$11,418
Clearfield 118 ○ 5.2 2.7 ○ 2.7 ○ ○ \$8,245 Conemaugh Valley Memorial 318 ○ 5.2 3.3 ○ 4.9 ○ ○ ○ \$13,164 Corry Memorial 155 ○ 4.6 4.0 ○ 0.7 ○ ○ ○ \$9,031 DuBois Regional 211 ○ 4.3 8.6 ● 2.4 ○ ○ \$8,825 Elk Regional 154 ○ 4.3 8.3 ○ 1.4 ○ ○ \$6,550 Elk Regional 154 ○ 4.3 8.3 ○ 1.4 ○ ○ \$6,550 Elk Regional 452 ○ 5.2 0.0 ○ 2.8 ○ ○ ○ \$6,550 Forbes Regional 452 ○ 5.8 5.5 ○ 8.3 ● ○ ○ \$11,816 Frick 176 ○ <t< td=""><td>Charles Cole Memorial</td><td>114</td><td>\odot</td><td>5.2</td><td>0.9</td><td>0</td><td>2.8</td><td>0</td><td>\odot</td><td>\odot</td><td>\$6,127</td></t<>	Charles Cole Memorial	114	\odot	5.2	0.9	0	2.8	0	\odot	\odot	\$6,127
Conemaugh Valley Memorial 318 ○ 5.2 3.3 ○ 4.9 ○ ○ ○ \$13,164 Corry Memorial 155 ○ 4.6 4.0 ○ 0.7 ○ ○ ○ \$9,031 DuBois Regional 211 ○ 4.3 8.6 ● 2.4 ○ ○ ○ \$8,825 Elk Regional 154 ○ 4.3 8.3 ○ 1.4 ○ ○ ○ \$6,115 Ellwood City 74 ○ 5.2 0.0 ○ 2.8 ○ ○ ○ \$6,550 Forbes Regional 452 ○ 5.8 5.5 ○ 8.3 ● ○ ○ \$11,816 Frick 176 ○ 5.6 0.0 ○ 4.1 ○ ○ ○ \$9,713 Greene County Memorial 163 ○ 3.8 8.8 ● 0.0 ○ ○ \$11,949 <td< td=""><td>Clarion</td><td>159</td><td>\odot</td><td>4.6</td><td>5.8</td><td>\odot</td><td>2.6</td><td>0</td><td>\odot</td><td>\odot</td><td>\$6,356</td></td<>	Clarion	159	\odot	4.6	5.8	\odot	2.6	0	\odot	\odot	\$6,356
Corry Memorial 155 ○ 4.6 4.0 ○ 0.7 ○ ○ \$9,031 DuBois Regional 211 ○ 4.3 8.6 ● 2.4 ○ ○ \$8,825 Elk Regional 154 ○ 4.3 8.3 ○ 1.4 ○ ○ \$6,115 Ellwood City 74 ○ 5.2 0.0 ○ 2.8 ○ ○ \$6,550 Forbes Regional 452 ○ 5.8 5.5 ○ 8.3 ○ ○ \$11,816 Frick 176 ○ 5.6 0.0 ○ 4.1 ○ ○ \$9,713 Greene County Memorial 163 ○ 3.8 8.8 ● 0.0 ○ ○ \$6,564 Hamot 309 ○ 4.9 6.6 ○ 2.6 ○ ○ \$11,949 Highlands 81 ○ 4.7 1.3 ○ 1.3 ○ <td>Clearfield</td> <td>118</td> <td>\odot</td> <td>5.2</td> <td>2.7</td> <td>\odot</td> <td>2.7</td> <td>·</td> <td>\odot</td> <td>\odot</td> <td>\$8,245</td>	Clearfield	118	\odot	5.2	2.7	\odot	2.7	·	\odot	\odot	\$8,245
DuBois Regional 211 ○ 4.3 8.6 ● 2.4 ○ ○ \$8,825 Elk Regional 154 ○ 4.3 8.3 ○ 1.4 ○ ○ \$6,115 Ellwood City 74 ○ 5.2 0.0 ○ 2.8 ○ ○ \$6,550 Forbes Regional 452 ○ 5.8 5.5 ○ 8.3 ○ ○ \$11,816 Frick 176 ○ 5.6 0.0 ○ 4.1 ○ ○ \$9,713 Greene County Memorial 163 ○ 3.8 8.8 ● 0.0 ○ 46,664 ○ 2.6 ○ ○ \$11,949 Highlands 81 ○ 4.7 1.3 ○ 1.3 ○ ○ \$5,878 Indiana Regional 311 ○ 5.1 2.7 ○ 3.0 ○ ○ \$9,054 Jameson Memorial 446 ○	Conemaugh Valley Memorial	318	\odot	5.2	3.3	\odot	4.9	0	\odot	\odot	\$13,164
Elk Regional 154 ○ 4.3 8.3 ○ 1.4 ○ ○ ○ \$6,115 Ellwood City 74 ○ 5.2 0.0 ○ 2.8 ○ ○ ○ \$6,550 Forbes Regional 452 ○ 5.8 5.5 ○ 8.3 ○ ○ \$11,816 Frick 176 ○ 5.6 0.0 ○ 4.1 ○ ○ \$9,713 Greene County Memorial 163 ○ 3.8 8.8 ● 0.0 ○ ○ \$6,564 Hamot 309 ○ 4.9 6.6 ○ 2.6 ○ ○ \$11,949 Highlands 81 ○ 4.7 1.3 ○ 1.3 ○ ○ \$5,878 Indiana Regional 311 ○ 5.1 2.7 ○ 3.0 ○ ○ \$9,054 Jameson Memorial 446 ○ 5.8 3.8 ○ <td>Corry Memorial</td> <td>155</td> <td>\odot</td> <td>4.6</td> <td>4.0</td> <td>\odot</td> <td>0.7</td> <td>0</td> <td>\odot</td> <td>\odot</td> <td>\$9,031</td>	Corry Memorial	155	\odot	4.6	4.0	\odot	0.7	0	\odot	\odot	\$9,031
Ellwood City 74 ○ 5.2 0.0 ○ 2.8 ○ ○ \$6,550 Forbes Regional 452 ○ 5.8 5.5 ○ 8.3 ○ ○ \$11,816 Frick 176 ○ 5.6 0.0 ○ 4.1 ○ ○ \$9,713 Greene County Memorial 163 ○ 3.8 8.8 ● 0.0 ○ ○ \$6,564 Hamot 309 ○ 4.9 6.6 ○ 2.6 ○ ○ \$11,949 Highlands 81 ○ 4.7 1.3 ○ 1.3 ○ ○ \$5,878 Indiana Regional 311 ○ 5.1 2.7 ○ 3.0 ○ ○ \$9,054 Jameson Memorial 446 ○ 5.8 3.8 ○ 7.3 ● ● \$8,465 Kane Community 75 ○ 4.6 4.2 ○ 2.8 ○	DuBois Regional	211	0	4.3	8.6		2.4	\odot	0	\odot	\$8,825
Forbes Regional 452 ○ 5.8 5.5 ○ 8.3 ● ○ ○ \$11,816 Frick 176 ○ 5.6 0.0 ○ 4.1 ○ ○ ○ \$9,713 Greene County Memorial 163 ○ 3.8 8.8 ● 0.0 ○ ○ ○ \$6,564 Hamot 309 ○ 4.9 6.6 ○ 2.6 ○ ○ ○ \$11,949 Highlands 81 ○ 4.7 1.3 ○ 1.3 ○ ○ ○ \$5,878 Indiana Regional 311 ○ 5.1 2.7 ○ 3.0 ○ ○ ○ \$9,054 Jameson Memorial 446 ○ 5.8 3.8 ○ 7.3 ● ● \$8,465 Kane Community 75 ○ 4.6 4.2 ○ 2.8 ○ ○ ○ \$7,927 Latrobe Area	Elk Regional	154	\odot	4.3	8.3	\odot	1.4	0	0	\odot	\$6,115
Frick 176 ○ 5.6 0.0 ○ 4.1 ○ ○ \$9,713 Greene County Memorial 163 ○ 3.8 8.8 ● 0.0 ○ ○ \$6,564 Hamot 309 ○ 4.9 6.6 ○ 2.6 ○ ○ \$11,949 Highlands 81 ○ 4.7 1.3 ○ 1.3 ○ ○ \$5,878 Indiana Regional 311 ○ 5.1 2.7 ○ 3.0 ○ ○ \$9,054 Jameson Memorial 446 ○ 5.8 3.8 ○ 7.3 ● ● \$8,465 Kane Community 75 ○ 4.6 4.2 ○ 2.8 ○ ○ ○ \$7,927 Latrobe Area 348 ○ 4.9 4.8 ○ 3.9 ○ ○ \$10,030 Magee-Womens 3 NR NR NR NR NR	Ellwood City	74	\odot	5.2	0.0	0	2.8	·	\odot	\odot	\$6,550
Greene County Memorial 163 ○ 3.8 8.8 ● 0.0 ○ ○ \$6,564 Hamot 309 ○ 4.9 6.6 ○ 2.6 ○ ○ ○ \$11,949 Highlands 81 ○ 4.7 1.3 ○ 1.3 ○ ○ ○ \$5,878 Indiana Regional 311 ○ 5.1 2.7 ○ 3.0 ○ ○ ○ \$9,054 Jameson Memorial 446 ○ 5.8 3.8 ○ 7.3 ● ● \$8,465 Kane Community 75 ○ 4.6 4.2 ○ 2.8 ○ ○ ○ \$7,927 Latrobe Area 348 ○ 4.9 4.8 ○ 3.9 ○ ○ \$10,030 Magee-Womens 3 NR	Forbes Regional	452	\odot	5.8	5.5	\odot	8.3		\odot	\odot	\$11,816
Hamot 309 ○ 4.9 6.6 ○ 2.6 ○ ○ \$11,949 Highlands 81 ○ 4.7 1.3 ○ 1.3 ○ ○ \$5,878 Indiana Regional 311 ○ 5.1 2.7 ○ 3.0 ○ ○ ○ \$9,054 Jameson Memorial 446 ○ 5.8 3.8 ○ 7.3 ● ● \$8,465 Kane Community 75 ○ 4.6 4.2 ○ 2.8 ○ ○ \$7,927 Latrobe Area 348 ○ 4.9 4.8 ○ 3.9 ○ ○ \$10,030 Magee-Womens 3 NR NR NR NR NR NR NR NR Meadville 290 ○ 5.6 3.2 ○ 3.2 ○ ○ \$7,279 Medical Center Beaver 552 ○ 5.7 4.0 ○ 7.1 <td>Frick</td> <td>176</td> <td>\odot</td> <td>5.6</td> <td>0.0</td> <td>0</td> <td>4.1</td> <td>\odot</td> <td>\odot</td> <td>\odot</td> <td>\$9,713</td>	Frick	176	\odot	5.6	0.0	0	4.1	\odot	\odot	\odot	\$9,713
Highlands 81 ○ 4.7 1.3 ○ 1.3 ○ ○ \$5,878 Indiana Regional 311 ○ 5.1 2.7 ○ 3.0 ○ ○ ○ \$9,054 Jameson Memorial 446 ○ 5.8 3.8 ○ 7.3 ● ● ● \$8,465 Kane Community 75 ○ 4.6 4.2 ○ 2.8 ○ ○ ○ \$7,927 Latrobe Area 348 ○ 4.9 4.8 ○ 3.9 ○ ○ ● \$10,030 Magee-Womens 3 NR NR <td>Greene County Memorial</td> <td>163</td> <td>0</td> <td>3.8</td> <td>8.8</td> <td>•</td> <td>0.0</td> <td>0</td> <td>\odot</td> <td>\odot</td> <td>\$6,564</td>	Greene County Memorial	163	0	3.8	8.8	•	0.0	0	\odot	\odot	\$6,564
Indiana Regional 311 ⊙ 5.1 2.7 ⊙ 3.0 ⊙ ⊙ \$9,054 Jameson Memorial 446 ⊙ 5.8 3.8 ⊙ 7.3 ● ● \$8,465 Kane Community 75 ⊙ 4.6 4.2 ⊙ 2.8 ⊙ ⊙ \$7,927 Latrobe Area 348 ⊙ 4.9 4.8 ⊙ 3.9 ⊙ ⊙ \$10,030 Magee-Womens 3 NR NR NR NR NR NR NR NR Meadville 290 ⊙ 5.6 3.2 ⊙ 3.2 ⊙ ⊙ \$7,279 Medical Center Beaver 552 ⊙ 5.7 4.0 ⊙ 7.1 ● ⊙ \$10,469 Mercy Jeannette 233 ⊙ 5.5 4.5 ⊙ 5.0 ⊙ ⊙ \$9,909 Mercy Pittsburgh 282 ⊙ 6.2 3.7 ⊙ 9.9	Hamot	309	\odot	4.9	6.6	\odot	2.6	\odot	\odot	\odot	\$11,949
Jameson Memorial 446 ⊙ 5.8 3.8 ⊙ 7.3 ● ● \$8,465 Kane Community 75 ⊙ 4.6 4.2 ⊙ 2.8 ⊙ ⊙ \$7,927 Latrobe Area 348 ⊙ 4.9 4.8 ⊙ 3.9 ⊙ ⊙ \$10,030 Magee-Womens 3 NR	Highlands	81	0	4.7	1.3	O	1.3	0	0	0	\$5,878
Kane Community 75 ○ 4.6 4.2 ○ 2.8 ○ ○ \$7,927 Latrobe Area 348 ○ 4.9 4.8 ○ 3.9 ○ ○ \$10,030 Magee-Womens 3 NR NR <td>Indiana Regional</td> <td>311</td> <td>0</td> <td>5.1</td> <td>2.7</td> <td>0</td> <td>3.0</td> <td>\odot</td> <td>\odot</td> <td>0</td> <td>\$9,054</td>	Indiana Regional	311	0	5.1	2.7	0	3.0	\odot	\odot	0	\$9,054
Latrobe Area 348 ⊙ 4.9 4.8 ⊙ 3.9 ⊙ ⊙ \$10,030 Magee-Womens 3 NR NR <td< td=""><td>Jameson Memorial</td><td>446</td><td>\odot</td><td>5.8</td><td>3.8</td><td>\odot</td><td>7.3</td><td></td><td>•</td><td>•</td><td>\$8,465</td></td<>	Jameson Memorial	446	\odot	5.8	3.8	\odot	7.3		•	•	\$8,465
Magee-Womens 3 NR	Kane Community	75	\odot	4.6	4.2	\odot	2.8	\odot	\odot	\odot	\$7,927
Meadville 290 ⊙ 5.6 3.2 ⊙ 3.2 ⊙ ⊙ \$7,279 Medical Center Beaver 552 ⊙ 5.7 4.0 ⊙ 7.1 ● ⊙ \$10,469 Mercy Jeannette 233 ⊙ 5.5 4.5 ⊙ 5.0 ⊙ ⊙ \$9,909 Mercy Pittsburgh 282 ⊙ 6.2 3.7 ⊙ 9.9 ● ⊙ ⊙ \$17,730	Latrobe Area	348	\odot	4.9	4.8	\odot	3.9	\odot	\odot		\$10,030
Medical Center Beaver 552 ⊙ 5.7 4.0 ⊙ 7.1 ● ⊙ ⊙ \$10,469 Mercy Jeannette 233 ⊙ 5.5 4.5 ⊙ 5.0 ⊙ ⊙ ⊙ \$9,909 Mercy Pittsburgh 282 ⊙ 6.2 3.7 ⊙ 9.9 ● ⊙ ⊙ \$17,730	Magee-Womens	3	NR	NR	NR	NR	NR	NR	NR	NR	NR
Mercy Jeannette 233 ⊙ 5.5 4.5 ⊙ 5.0 ⊙ ⊙ \$9,909 Mercy Pittsburgh 282 ⊙ 6.2 3.7 ⊙ 9.9 ● ⊙ ⊙ \$17,730	Meadville	290	0	5.6	3.2	0	3.2	0	0	0	\$7,279
Mercy Pittsburgh 282 ⊙ 6.2 3.7 ⊙ 9.9 ● ⊙ ⊙ \$17,730	Medical Center Beaver	552	0	5.7	4.0	·	7.1	•	·	0	\$10,469
	Mercy Jeannette	233	0	5.5	4.5	·	5.0	0	0	0	\$9,909
Mercy Providence 92 ⊙ 6.6 3.3 ⊙ 12.1 • ⊙ ⊙ \$12,064	Mercy Pittsburgh	282	·	6.2	3.7	·	9.9	•	0	0	\$17,730
	Mercy Providence	92	\odot	6.6	3.3	\odot	12.1		0	\odot	\$12,064

- Significantly higher than expected.
- O Not significantly different than expected.
- O Significantly lower than expected.
- NR Not reported. Had fewer than five cases evaluated.

Pneumonia - Infectious

					Outlier	Cases		Readmi	ssion Rating	
			Length	Short Lei	ngth of Stay	Long Len	gth of Stay	For	For	
Hospital	Cases	Mortality Rating	of Stay	%	Rating	%	Rating	Any Reason	Complication or Infection	Average Charge
Meyersdale Community	57	·	4.2	5.8	·	0.0	0	·	0	\$6,225
Miners	89	0	4.1	6.2	0	0.0	0	•	0	\$8,227
Monongahela Valley	289	0	6.1	2.1	0	7.1	0	•	\odot	\$11,826
Monsour	37	\odot	8.0	0.0	\odot	26.5	•	\odot	\odot	\$18,666
Nason	89	•	5.4	1.2	·	3.7	0	·	·	\$7,283
Ohio Valley General	204	0	5.1	4.1	0	3.6	0	·	0	\$9,006
Punxsutawney Area	123	0	6.0	1.6	0	4.1	0	·	0	\$6,385
Saint Vincent Health	288	0	4.8	3.6	0	2.9	0	0	0	\$19,550
Sewickley Valley	341	0	4.6	6.5	0	1.5	0	0	0	\$9,761
Sharon Regional	196	•	5.0	2.2	0	3.8	0	0	0	\$8,088
Somerset Center Health	151	0	5.7	5.5	0	6.2	0	·	·	\$9,544
St Clair Memorial	625	•	5.8	2.2	0	6.6	0	0	0	\$11,128
Suburban General/Pgh	150	0	5.9	2.8	0	6.3	0	0	0	\$12,143
Titusville Area	132	0	4.8	5.6	0	2.4	0	0	0	\$5,298
Uniontown	331	·	5.6	5.1	·	6.1	0	0	0	\$7,061
United Community	134	0	5.5	8.9	0	10.6	•	0	0	\$9,684
UPMC Bedford	120	0	4.0	7.8	0	0.9	0	0	0	\$6,331
UPMC Braddock	181	0	5.2	6.2	0	3.9	0	0	0	\$10,680
UPMC Horizon	430	0	4.8	2.6	0	1.9	0	0	0	\$8,130
UPMC Lee Regional	234	0	5.2	5.3	0	4.4	0	0	•	\$11,985
UPMC McKeesport	236	0	5.0	4.7	0	3.4	0	0	0	\$10,602
UPMC Northwest	347	0	4.8	5.4	0	2.1	0	•	•	\$7,086
UPMC Passavant	489	0	5.3	5.5	0	6.4	0	0	0	\$14,267
UPMC Presby Shadyside	599	0	4.8	8.2	•	3.9	0	0	•	\$19,713
UPMC South Side	193	0	5.5	2.7	0	2.1	0	0	0	\$12,388
UPMC St Margaret	369	0	5.2	2.5	0	4.7	0	0	0	\$14,741
Warren General	101	0	5.2	4.1	0	2.0	0	0	0	\$10,325
Washington	508	0	4.7	6.7	0	1.8	0	•	0	\$10,589
Western Pennsylvania	326	•	4.8	7.3	0	3.7	0	0	0	\$13,880
Westmoreland Regional	309	0	4.9	7.8	•	1.4	0	0	0	\$9,844
Windber	107	0	4.7	2.9	0	0.0	0	\odot	0	\$10,998
Western Pennsylvania	16,453		5.2	5.0		4.5				\$10,747
TOTAL: Statewide	44,145		5.3	5.0		5.0				\$18,006



 \odot Not significantly different than expected.

O Significantly lower than expected.

NR Not reported. Had fewer than five cases evaluated.

Respiratory Failure with Mechanical Ventilation

Read	lmission	Rating
		_

Hospital	Cases	Mortality Rating	Length of Stay	For Any Reason	For Complication or Infection	Average Charge
Aliquippa Community	10	·	12.1	· ·	·	\$31,248
Alle-Kiski	25	·	6.7	0	·	\$24,621
Allegheny General	20	·	11.2	0	·	\$48,324
Altoona	45	0	8.9	•	•	\$26,549
Bon Secours Holy Family	33	0	10.8	0	0	\$22,347
Bradford Regional	0	NR	NR	NR	NR	NR
Brookville	4	NR	NR	NR	NR	NR
Brownsville General	1	NR	NR	NR	NR	NR
Butler Memorial	43	0	8.3	0	0	\$26,512
Canonsburg General	25	0	7.4	0	0	\$26,045
Charles Cole Memorial	4	NR	NR	NR	NR	NR
Clarion	6	0	7.5	0	0	\$18,663
Clearfield	4	NR	NR	NR	NR	NR
Conemaugh Valley Memorial	41	0	8.8	0	0	\$36,250
Corry Memorial	1	NR	NR	NR	NR	NR
DuBois Regional	12	0	10.2	0	0	\$27,903
Elk Regional	8	·	6.0	0	·	\$15,468
Ellwood City	5	0	NR	NR	NR	\$21,630
Forbes Regional	38	0	11.0	0	0	\$36,883
Frick	5	·	NR	NR	NR	\$18,266
Greene County Memorial	0	NR	NR	NR	NR	NR
Hamot	56	\odot	9.8	0	\odot	\$37,505
Highlands	2	NR	NR	NR	NR	NR
Indiana Regional	6	\odot	NR	NR	NR	\$32,442
Jameson Memorial	59	\odot	9.5	0	\odot	\$21,545
Kane Community	0	NR	NR	NR	NR	NR
Latrobe Area	21	\odot	9.6	0	\odot	\$38,766
Magee-Womens	2	NR	NR	NR	NR	NR
Meadville	11	0	10.8	0	0	\$32,679
Medical Center Beaver	45	0	10.8	0	0	\$34,523
Mercy Jeannette	18	0	10.4	0	0	\$21,050
Mercy Pittsburgh	50	0	10.1	0	0	\$46,337
Mercy Providence	12	0	7.5	0	0	\$27,667

- Significantly higher than expected.
- O Not significantly different than expected.
- O Significantly lower than expected.
- NR Not reported. Had fewer than five cases evaluated.

Respiratory Failure with Mechanical Ventilation

				Readmis	Readmission Rating		
Hospital	Cases	Mortality Rating	Length of Stay	For Any Reason	For Complication or Infection	Average Charge	
Meyersdale Community	0	NR	NR	NR	NR	NR	
Miners	2	NR	NR	NR	NR	NR	
Monongahela Valley	17	0	11.4	0	•	\$37,653	
Monsour	1	NR	NR	NR	NR	NR	
Nason	3	NR	NR	NR	NR	NR	
Ohio Valley General	12	·	9.6	0	0	\$34,277	
Punxsutawney Area	9	•	NR	NR	NR	\$10,230	
Saint Vincent Health	38	0	8.7	0	0	\$60,742	
Sewickley Valley	21	0	12.4	0	0	\$41,289	
Sharon Regional	26	0	7.3	0	0	\$17,988	
Somerset Center Health	17	·	12.0	0	0	\$22,310	
St Clair Memorial	32	0	8.0	0	0	\$22,856	
Suburban General/Pgh	10	0	11.2	0	0	\$32,029	
Titusville Area	4	NR	NR	NR	NR	NR	
Uniontown	40	·	12.6	0	0	\$23,873	
United Community	11	0	8.3	0	0	\$17,732	
UPMC Bedford	3	NR	NR	NR	NR	NR	
UPMC Braddock	15	\odot	8.3	0	0	\$25,850	
UPMC Horizon	22	\odot	10.7	0	0	\$29,534	
UPMC Lee Regional	24	\odot	7.2	0	0	\$26,383	
UPMC McKeesport	54	\odot	6.8	•	\odot	\$27,667	
UPMC Northwest	21	·	10.8	0	0	\$32,566	
UPMC Passavant	42	\odot	8.3	0	0	\$39,385	
UPMC Presby Shadyside	96	\odot	11.9	0	0	\$75,950	
UPMC South Side	13	·	9.7	0	0	\$33,167	
UPMC St Margaret	28	·	9.9	0	0	\$44,999	
Warren General	7	·	NR	NR	NR	\$34,609	
Washington	28	0	7.1	0	0	\$25,493	
Western Pennsylvania	28	O	13.4	•	0	\$68,476	
Westmoreland Regional	51	•	9.4	0	0	\$32,878	
Windber	6	O	NR	NR	NR	\$20,310	
Western Pennsylvania	1,349		9.6			\$34,584	
TOTAL: Statewide	3,671		10.2			\$59,804	



 $[\]odot$ Not significantly different than expected.

NR Not reported. Had fewer than five cases evaluated.

O Significantly lower than expected.

Respiratory Failure without Mechanical Ventilation

Readmi	ission	Rating
--------	--------	--------

				neauiiiis		
Hospital	Cases	Mortality Rating	Length of Stay	For Any Reason	For Complication or Infection	Average Charge
Aliquippa Community	2	NR	NR	NR	NR	NR
Alle-Kiski	67	·	5.9	0	0	\$14,772
Allegheny General	8	0	4.4	0	0	\$20,802
Altoona	13	•	8.9	0	0	\$14,751
Bon Secours Holy Family	9	·	8.0	0	0	\$13,576
Bradford Regional	5	0	NR	NR	NR	\$8,258
Brookville	12	0	6.4	0	0	\$8,690
Brownsville General	0	NR	NR	NR	NR	NR
Butler Memorial	68	·	6.3	0	0	\$12,226
Canonsburg General	26	·	6.1	0	0	\$14,565
Charles Cole Memorial	7	·	5.6	0	0	\$8,899
Clarion	11	·	4.1	0	0	\$6,133
Clearfield	13	·	4.9	0	0	\$11,328
Conemaugh Valley Memorial	72	·	6.4	0	0	\$19,223
Corry Memorial	2	NR	NR	NR	NR	NR
DuBois Regional	18	0	4.9	0	0	\$9,669
Elk Regional	15	0	5.5	0	0	\$8,143
Ellwood City	5	•	NR	NR	NR	\$6,804
Forbes Regional	29	0	8.6	0	0	\$18,872
Frick	22	0	6.0	0	0	\$11,367
Greene County Memorial	1	NR	NR	NR	NR	NR
Hamot	51	0	6.5	0	0	\$18,727
Highlands	3	NR	NR	NR	NR	NR
Indiana Regional	14	0	4.6	0	0	\$9,702
Jameson Memorial	41	0	7.3	0	0	\$10,987
Kane Community	9	0	4.7	0	0	\$7,440
Latrobe Area	10	0	5.0	0	0	\$12,488
Magee-Womens	0	NR	NR	NR	NR	NR
Meadville	8	0	NR	NR	NR	\$7,748
Medical Center Beaver	65	0	8.2	0	0	\$15,499
Mercy Jeannette	28	0	7.5	0	0	\$12,332
Mercy Pittsburgh	31	0	8.9	0	0	\$24,859
Mercy Providence	4	NR	NR	NR	NR	NR

- Significantly higher than expected.
- \odot Not significantly different than expected.
- O Significantly lower than expected.
- NR Not reported. Had fewer than five cases evaluated.

Respiratory Failure without Mechanical Ventilation

				Readmis	ssion Rating	
Hospital	Cases	Mortality Rating	Length of Stay	For Any Reason	For Complication or Infection	Average Charge
Meyersdale Community	0	NR	NR	NR	NR	NR
Miners	2	NR	NR	NR	NR	NR
Monongahela Valley	17	\odot	10.9	0	0	\$28,819
Monsour	1	NR	NR	NR	NR	NR
Nason	0	NR	NR	NR	NR	NR
Ohio Valley General	10	·	5.9	0	0	\$11,267
Punxsutawney Area	27	•	6.5	0	0	\$7,780
Saint Vincent Health	33	0	6.1	0	0	\$27,325
Sewickley Valley	20	0	5.9	0	•	\$13,758
Sharon Regional	5	0	NR	NR	NR	\$11,118
Somerset Center Health	16	0	8.6	0	0	\$17,128
St Clair Memorial	19	0	6.4	0	0	\$13,790
Suburban General/Pgh	6	0	NR	NR	NR	\$15,296
Titusville Area	7	0	NR	NR	NR	\$8,517
Uniontown	39	0	6.4	•	•	\$8,574
United Community	5	0	NR	NR	NR	\$15,411
UPMC Bedford	5	0	NR	NR	NR	\$8,884
UPMC Braddock	31	0	6.1	0	0	\$15,325
UPMC Horizon	31	0	5.3	0	0	\$11,081
UPMC Lee Regional	28	0	5.1	0	0	\$12,890
UPMC McKeesport	143	0	6.4	0	0	\$14,998
UPMC Northwest	35	0	7.0	0	0	\$8,978
UPMC Passavant	85	0	6.3	0	0	\$15,838
UPMC Presby Shadyside	36	0	7.1	0	0	\$33,139
UPMC South Side	7	0	6.2	0	0	\$15,040
UPMC St Margaret	28	0	5.9	0	•	\$15,776
Warren General	5	0	NR	NR	NR	\$10,097
Washington	4	NR	NR	NR	NR	NR
Western Pennsylvania	19	0	5.9	0	0	\$17,426
Westmoreland Regional	11	0	5.5	0	0	\$10,855
Windber	12	\odot	5.0	0	0	\$15,672
Western Pennsylvania	1,428		6.5			\$14,823
TOTAL: Statewide	4,004		6.5			\$22,768

Significantly higher than expected.

 $[\]odot$ Not significantly different than expected.

O Significantly lower than expected.

NR Not reported. Had fewer than five cases evaluated.

Septicemia

Outlier Cases

		Mortality	Longth			-	Average	
			Length of	Short Length of Stay		Long Ler		igth of Stay
Hospital	Cases	Rating	Stay	%	Rating	%	Rating	Charge
Aliquippa Community	42	O	5.1	0.0	0	0.0	0	\$8,302
Alle-Kiski	256	O	6.2	2.4	0	0.0	0	\$12,902
Allegheny General	88	O	7.1	10.3	0	5.2	0	\$28,551
Altoona	131	\odot	6.3	4.7	\odot	3.7	\odot	\$11,746
Bon Secours Holy Family	74	\odot	7.6	3.5	0	8.8	\odot	\$13,278
Bradford Regional	50	\odot	6.2	7.3	0	0.0	\odot	\$10,507
Brookville	20	\odot	6.3	5.6	O	5.6	\odot	\$10,272
Brownsville General	17	·	7.5	0.0	<u></u>	5.9	·	\$8,675
Butler Memorial	158	·	6.6	0.8	0	2.3	0	\$10,942
Canonsburg General	82	·	6.9	13.1	•	6.6	0	\$13,926
Charles Cole Memorial	30	·	6.2	7.7	0	0.0	0	\$8,258
Clarion	60	0	4.5	17.0	•	0.0	0	\$7,968
Clearfield	134	0	5.7	5.6	0	0.8	0	\$8,926
Conemaugh Valley Memorial	187	0	6.5	4.7	0	3.3	0	\$15,890
Corry Memorial	20	·	5.1	0.0	0	0.0	·	\$8,603
DuBois Regional	96	0	6.3	3.7	0	1.2	0	\$12,358
Elk Regional	57	·	4.5	26.0	•	0.0	0	\$7,149
Ellwood City	15	·	7.2	0.0	0	0.0	0	\$10,287
Forbes Regional	176	·	7.2	2.7	0	2.7	·	\$15,492
Frick	129	0	6.8	3.9	0	2.9	0	\$10,302
Greene County Memorial	27	0	4.9	0.0	0	0.0	0	\$7,736
Hamot	88	0	5.6	13.0	•	2.9	0	\$15,796
Highlands	47	·	5.4	0.0	0	0.0	0	\$5,841
Indiana Regional	90	·	6.1	2.6	0	0.0	0	\$10,532
Jameson Memorial	117	•	7.9	4.6	0	5.7	0	\$10,737
Kane Community	14	0	5.3	0.0	0	0.0	0	\$7,249
Latrobe Area	127	·	8.0	6.1	0	10.1	•	\$17,401
Magee-Womens	5	0	6.0	40.0	•	0.0	0	NR
Meadville	123	0	6.4	5.7	0	1.0	0	\$10,162
Medical Center Beaver	141	0	6.9	2.6	0	0.9	0	\$13,421
Mercy Jeannette	123	0	6.7	3.7	0	1.9	0	\$11,821
Mercy Pittsburgh	85	0	8.1	9.1	0	12.7	•	\$25,124
Mercy Providence	31	0	9.7	8.0	0	16.0	•	\$21,936

- Significantly higher than expected.
- O Not significantly different than expected.
- O Significantly lower than expected.
 - IR Not reported. Had fewer than five cases evaluated.

Septicemia

Outlier Cases

Length		
Mortality of Snort Length of Stay Long Length o	AVEI &	•
	ating Char	rge
Meyersdale Community 16 ⊙ 4.2 20.0 • 0.0	⊙ \$6,3	320
Miners 18 ⊙ 4.3 6.3 ⊙ 0.0		358
Monongahela Valley 97 ⊙ 8.5 0.0 O 8.2	⊙ \$16,5	567
Monsour 6 ⊙ NR NR NR NR	NR \$18,5	542
Nason 14 ⊙ 6.8 0.0 ⊙ 0.0		168
Ohio Valley General 23 ⊙ 7.2 5.9 ⊙ 5.9		087
Punxsutawney Area 27 ⊙ 8.0 0.0 ⊙ 4.0		151
Saint Vincent Health 83 ⊙ 6.7 10.9 ⊙ 5.5	\$22,6	608
Sewickley Valley 50 ⊙ 6.4 4.3 ⊙ 2.1	⊙ \$16,4	413
Sharon Regional 138 ⊙ 7.2 3.6 ⊙ 6.3		430
Somerset Center Health 31 ⊙ 8.4 8.3 ⊙ 8.3	⊙ \$13,5	535
St Clair Memorial 151 ⊙ 6.9 4.3 ⊙ 0.9	O \$14,1	171
Suburban General/Pgh 28 ⊙ 7.8 0.0 ⊙ 0.0		439
Titusville Area 18 ⊙ 5.9 11.8 ⊙ 0.0	⊙ \$6,8	872
Uniontown 72 ● 6.0 2.3 ⊙ 0.0		348
United Community 35 ⊙ 6.2 3.7 ⊙ 0.0	⊙ \$10,9	967
UPMC Bedford 12 ⊙ 4.0 20.0 ⊙ 0.0	⊙ \$6,8	828
UPMC Braddock 71 ⊙ 5.7 0.0 ⊙ 0.0		250
UPMC Horizon 107 ⊙ 5.7 2.2 ⊙ 1.1		492
UPMC Lee Regional 95 ⊙ 6.3 8.6 ⊙ 1.4		600
UPMC McKeesport 189 ⊙ 6.2 9.4 ● 2.0		982
UPMC Northwest 160 ⊙ 6.2 2.1 ⊙ 2.1		488
UPMC Passavant 136 ⊙ 8.2 4.4 ⊙ 4.4		794
UPMC Presby Shadyside 271 ⊙ 7.0 6.3 ⊙ 6.3		884
UPMC South Side 46 ⊙ 7.4 4.9 ⊙ 0.0		445
UPMC St Margaret 153 ⊙ 5.7 6.4 ⊙ 0.8	O \$16,7	766
Warren General 46 ⊙ 6.9 0.0 ⊙ 0.0		891
Washington 96 ⊙ 6.9 0.0 O 2.4		488
Western Pennsylvania 125 ⊙ 7.4 8.8 ⊙ 5.9	O \$23,2	206
Westmoreland Regional 153 ⊙ 6.6 4.3 ⊙ 5.1		342
Windber 28 ⊙ 5.9 0.0 ⊙ 3.7	O \$12,4	496
Western Pennsylvania 5,733 6.7 5.2 3.1	\$14,2	249
TOTAL: Statewide 14,714 7.2 5.0 5.0	\$24,5	529

Significantly higher than expected.

 \odot Not significantly different than expected.

O Significantly lower than expected.

NR Not reported. Had fewer than five cases evaluated.

Stomach and Intestinal Bleeding

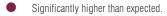
Read	lmiss	sion	Rat	ting

Hospital	Cases	Mortality Rating	Length of Stay	For Any Reason	For Complication or Infection	Average Charge
Aliquippa Community	48	·	5.0	0	0	\$8,631
Alle-Kiski	247	·	3.7	0	·	\$9,643
Allegheny General	204	0	4.3	0	O	\$17,073
Altoona	212	0	4.1	0	·	\$9,953
Bon Secours Holy Family	96	•	5.1	0	•	\$9,298
Bradford Regional	50	0	4.4	0	·	\$7,152
Brookville	42	·	3.5	0	·	\$5,677
Brownsville General	41	·	4.2	0	·	\$8,023
Butler Memorial	208	·	4.5	0	·	\$7,956
Canonsburg General	91	·	3.9	0	·	\$9,264
Charles Cole Memorial	20	·	4.2	0	·	\$6,575
Clarion	44	·	3.5	0	·	\$6,096
Clearfield	50	·	4.7	0	·	\$10,002
Conemaugh Valley Memorial	217	·	4.1	0	·	\$11,752
Corry Memorial	26	0	3.8	0	O	\$7,460
DuBois Regional	67	0	3.7	0	·	\$11,428
Elk Regional	63	·	3.4	0	·	\$6,290
Ellwood City	49	0	4.1	0	0	\$7,692
Forbes Regional	242	0	4.4	•	•	\$10,790
Frick	73	0	4.1	0	0	\$7,725
Greene County Memorial	63	0	2.9	0	0	\$6,530
Hamot	188	0	3.9	0	0	\$12,597
Highlands	30	0	3.1	0	0	\$6,018
Indiana Regional	155	0	4.3	0	0	\$11,234
Jameson Memorial	188	0	4.5	0	0	\$9,113
Kane Community	20	0	3.9	0	0	\$5,622
Latrobe Area	145	0	4.2	0	0	\$9,614
Magee-Womens	6	0	2.9	0	0	\$10,826
Meadville	118	0	4.4	0	0	\$7,741
Medical Center Beaver	202	0	4.1	0	0	\$9,566
Mercy Jeannette	106	0	3.8	•	0	\$8,216
Mercy Pittsburgh	169	0	4.8	0	0	\$15,089
Mercy Providence	31	·	4.6	0	0	\$10,206

- Significantly higher than expected.
- O Not significantly different than expected.
- O Significantly lower than expected.
- NR Not reported. Had fewer than five cases evaluated.

Stomach and Intestinal Bleeding

				Readmis	ssion Rating		
Hospital	Cases	Mortality Rating	Length of Stay	For Any Reason	For Complication or Infection	Average Charge	
Meyersdale Community	8	·	3.8	0	0	\$7,195	
Miners	45	·	3.8	0	0	\$9,353	
Monongahela Valley	158	O	4.9	0	0	\$10,651	
Monsour	18	·	5.6	0	0	\$14,239	
Nason	26	·	5.3	0	0	\$7,724	
Ohio Valley General	54	·	4.1	0	0	\$8,256	
Punxsutawney Area	31	·	4.0	0	0	\$5,901	
Saint Vincent Health	172	0	3.9	0	0	\$18,826	
Sewickley Valley	137	·	3.6	0	0	\$8,281	
Sharon Regional	159	·	4.8	•	0	\$10,513	
Somerset Center Health	49	·	4.4	0	0	\$9,106	
St Clair Memorial	228	0	4.0	0	0	\$9,909	
Suburban General/Pgh	78	·	4.4	0	0	\$10,206	
Titusville Area	56	·	3.6	0	0	\$5,256	
Uniontown	204	·	4.4	0	0	\$7,232	
United Community	59	0	3.9	0	0	\$6,685	
UPMC Bedford	42	·	3.3	0	0	\$7,247	
UPMC Braddock	109	•	4.1	0	0	\$9,197	
UPMC Horizon	147	·	4.1	0	0	\$9,150	
UPMC Lee Regional	102	·	3.6	0	0	\$9,418	
UPMC McKeesport	191	·	3.9	0	0	\$10,119	
UPMC Northwest	151	0	3.7	0	0	\$6,291	
UPMC Passavant	255	0	4.4	0	0	\$12,769	
UPMC Presby Shadyside	428	·	4.4	•	•	\$21,186	
UPMC South Side	103	0	5.1	•	0	\$10,125	
UPMC St Margaret	233	·	4.0	0	0	\$10,934	
Warren General	60	·	4.7	0	0	\$9,159	
Washington	241	·	4.2	0	0	\$11,085	
Western Pennsylvania	205	0	4.0	0	•	\$14,843	
Westmoreland Regional	204	0	4.3	0	0	\$10,635	
Windber	44	0	3.4	0	0	\$8,664	
Western Pennsylvania	8,047		4.2			\$10,734	
TOTAL: Statewide	21,373		4.3			\$17,333	



 $[\]odot$ Not significantly different than expected.

NR Not reported. Had fewer than five cases evaluated.

O Significantly lower than expected.


Stroke - Hemorrhagic

					Readmis					
			Length	Short Ler	igth of Stay	Long Len	gth of Stay	For	For	
Hospital	Cases	Mortality Rating	of Stay	%	Rating	%	Rating	Any Reason	Complication or Infection	Average Charge
Aliquippa Community	2	NR	NR	NR	NR	NR	NR	NR	NR	NR
Alle-Kiski	33	0	5.9	13.0	0	4.3	0	·	0	\$14,125
Allegheny General	161	0	7.3	4.7	0	4.7	0	·	0	\$26,503
Altoona	40	0	4.0	5.6	0	0.0	0	·	0	\$10,397
Bon Secours Holy Family	9	0	NR	NR	NR	NR	NR	NR	NR	\$13,091
Bradford Regional	2	NR	NR	NR	NR	NR	NR	NR	NR	NR
Brookville	2	NR	NR	NR	NR	NR	NR	NR	NR	NR
Brownsville General	1	NR	NR	NR	NR	NR	NR	NR	NR	NR
Butler Memorial	12	0	6.2	0.0	0	0.0	0	·	·	\$7,781
Canonsburg General	3	NR	NR	NR	NR	NR	NR	NR	NR	NR
Charles Cole Memorial	3	NR	NR	NR	NR	NR	NR	NR	NR	NR
Clarion	5	0	NR	NR	NR	NR	NR	NR	NR	\$3,949
Clearfield	2	NR	NR	NR	NR	NR	NR	NR	NR	NR
Conemaugh Valley Memorial	33	0	7.2	0.0	0	0.0	0	0	0	\$19,657
Corry Memorial	2	NR	NR	NR	NR	NR	NR	NR	NR	NR
DuBois Regional	10	0	3.5	16.7	0	0.0	0	0	0	\$6,747
Elk Regional	3	NR	NR	NR	NR	NR	NR	NR	NR	NR
Ellwood City	1	NR	NR	NR	NR	NR	NR	NR	NR	NR
Forbes Regional	16	0	5.4	11.1	0	0.0	0	0	0	\$11,977
Frick	6	0	NR	NR	NR	NR	NR	NR	NR	\$7,208
Greene County Memorial	2	NR	NR	NR	NR	NR	NR	NR	NR	NR
Hamot	50	0	6.5	0.0	0	3.0	0	·	0	\$14,505
Highlands	1	NR	NR	NR	NR	NR	NR	NR	NR	NR
Indiana Regional	10	0	6.0	0.0	0	0.0	0	0	0	\$9,302
Jameson Memorial	10	0	4.6	0.0	0	0.0	0	·	0	\$8,692
Kane Community	1	NR	NR	NR	NR	NR	NR	NR	NR	NR
Latrobe Area	21	0	6.0	0.0	0	0.0	0	·	·	\$10,699
Magee-Womens	0	NR	NR	NR	NR	NR	NR	NR	NR	NR
Meadville	12	0	7.0	0.0	0	0.0	0	·	·	\$9,716
Medical Center Beaver	24	·	5.4	0.0	\odot	0.0	0	•	0	\$8,610
Mercy Jeannette	11	·	5.1	0.0	\odot	0.0	0	·	0	\$8,966
Mercy Pittsburgh	54	•	9.7	0.0	\odot	10.7	0	·	0	\$23,687
Mercy Providence	0	NR	NR	NR	NR	NR	NR	NR	NR	NR

- Significantly higher than expected.
- O Not significantly different than expected.
- O Significantly lower than expected.
- NR Not reported. Had fewer than five cases evaluated.

Stroke - Hemorrhagic

			Outlier Cases						Readmission Rating		
			Length	Short Length of Stay		Long Len	igth of Stay	For	For	_	
Hospital	Cases	Mortality Rating	of Stay	%	Rating	%	Rating	Any Reason	Complication or Infection	Average Charge	
Meyersdale Community	1	NR	NR	NR	NR	NR	NR	NR	NR	NR	
Miners	1	NR	NR	NR	NR	NR	NR	NR	NR	NR	
Monongahela Valley	11	0	4.6	0.0	\odot	0.0	0	\odot	\odot	\$15,011	
Monsour	0	NR	NR	NR	NR	NR	NR	NR	NR	NR	
Nason	3	NR	NR	NR	NR	NR	NR	NR	NR	NR	
Ohio Valley General	3	NR	NR	NR	NR	NR	NR	NR	NR	NR	
Punxsutawney Area	3	NR	NR	NR	NR	NR	NR	NR	NR	NR	
Saint Vincent Health	32	·	5.2	5.0	\odot	0.0	·	·	·	\$21,191	
Sewickley Valley	9	O	4.6	0.0	\odot	0.0	0	NR	NR	\$10,516	
Sharon Regional	16	O	5.8	9.1	\odot	0.0	0	O	\odot	\$9,043	
Somerset Center Health	3	NR	NR	NR	NR	NR	NR	NR	NR	NR	
St Clair Memorial	25	·	6.4	0.0	·	0.0	·	O	·	\$8,790	
Suburban General/Pgh	12	·	4.2	0.0	0	0.0	0	<u></u>	·	\$7,317	
Titusville Area	2	NR	NR	NR	NR	NR	NR	NR	NR	NR	
Uniontown	4	NR	NR	NR	NR	NR	NR	NR	NR	NR	
United Community	0	NR	NR	NR	NR	NR	NR	NR	NR	NR	
UPMC Bedford	1	NR	NR	NR	NR	NR	NR	NR	NR	NR	
UPMC Braddock	9	O	4.7	0.0	\odot	0.0	0	O	\odot	\$9,176	
UPMC Horizon	11	0	5.5	12.5	\odot	0.0	0	O	\odot	\$10,886	
UPMC Lee Regional	19	0	5.4	8.3	\odot	0.0	0	\odot	\odot	\$11,813	
UPMC McKeesport	12	0	3.6	0.0	·	0.0	0	NR	NR	\$9,056	
UPMC Northwest	12	0	4.9	0.0	\odot	0.0	0	\odot	\odot	\$6,810	
UPMC Passavant	22	O	5.5	7.1	\odot	0.0	0	O	\odot	\$12,013	
UPMC Presby Shadyside	245	O	6.2	3.0	\odot	3.0	0	·	\odot	\$38,205	
UPMC South Side	1	NR	NR	NR	NR	NR	NR	NR	NR	NR	
UPMC St Margaret	30	O	6.0	0.0	\odot	8.3	0	O	\odot	\$15,922	
Warren General	4	NR	NR	NR	NR	NR	NR	NR	NR	NR	
Washington	14	O	5.7	0.0	\odot	0.0	0	0	\odot	\$10,729	
Western Pennsylvania	28	·	7.1	0.0	·	5.0	0	·	0	\$26,291	
Westmoreland Regional	16	0	5.7	0.0	·	0.0	0	·	0	\$11,539	
Windber	3	NR	NR	NR	NR	NR	NR	NR	NR	NR	
Western Pennsylvania	1,157		6.3	3.3		3.0				\$20,479	
TOTAL: Statewide	3,619		6.6	5.0		5.0				\$29,709	



 \odot Not significantly different than expected.

O Significantly lower than expected.

NR Not reported. Had fewer than five cases evaluated.

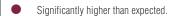
Stroke - Non-Hemorrhagic

		Outlier Cases							Readmission Rating	
			Length	Short Ler	igth of Stay	Long Len	gth of Stay	For	For	
Hospital	Cases	Mortality Rating	of Stay	%	Rating	%	Rating	Any Reason	Complication or Infection	Average Charge
Aliquippa Community	32	·	4.2	0.0	·	0.0	0	·	0	\$8,279
Alle-Kiski	239	·	5.0	6.2	0	1.3	0	·	0	\$14,459
Allegheny General	236	\odot	6.4	3.2	\odot	8.7	•	\odot	\odot	\$23,312
Altoona	146	\odot	4.5	8.3	\odot	3.0	0	\odot	\odot	\$11,369
Bon Secours Holy Family	56	\odot	6.0	7.7	\odot	9.6	0	\odot	\odot	\$13,798
Bradford Regional	32	\odot	4.9	3.3	\odot	0.0	0	\odot	\odot	\$9,042
Brookville	40	\odot	4.0	0.0	\odot	0.0	0	\odot	\odot	\$6,886
Brownsville General	25	0	4.9	4.5	0	0.0	0	·	0	\$10,238
Butler Memorial	197	·	4.9	4.8	0	1.1	0	0	0	\$9,518
Canonsburg General	66	0	4.9	8.1	0	3.2	0	·	0	\$12,707
Charles Cole Memorial	29	0	4.8	3.8	0	0.0	0	·	0	\$7,560
Clarion	14	·	4.2	7.1	0	0.0	0	·	0	\$6,277
Clearfield	48	0	4.7	6.7	0	0.0	0	·	·	\$10,235
Conemaugh Valley Memorial	176	0	5.2	8.5	0	2.4	0	·	0	\$14,305
Corry Memorial	22	0	5.0	0.0	0	0.0	0	·	0	\$9,199
DuBois Regional	83	0	4.3	2.5	0	0.0	0	·	0	\$10,887
Elk Regional	41	·	4.4	7.7	0	0.0	0	0	0	\$9,650
Ellwood City	25	0	4.0	8.0	0	0.0	0	·	0	\$6,361
Forbes Regional	202	0	5.4	5.1	0	1.5	0	0	•	\$13,323
Frick	97	0	5.3	4.3	0	3.3	0	•	•	\$10,624
Greene County Memorial	41	·	3.9	5.0	0	0.0	0	·	0	\$6,164
Hamot	236	0	4.9	5.8	0	2.7	0	0	0	\$15,559
Highlands	30	0	4.1	10.3	0	0.0	0	·	·	\$7,087
Indiana Regional	115	0	4.9	4.5	0	2.7	0	·	0	\$10,510
Jameson Memorial	135	0	5.4	4.8	0	4.0	0	·	0	\$10,903
Kane Community	13	O	3.5	22.2	0	0.0	0	0	0	\$8,536
Latrobe Area	138	0	5.4	2.3	0	3.1	0	0	0	\$11,155
Magee-Womens	0	NR	NR	NR	NR	NR	NR	NR	NR	NR
Meadville	103	·	4.9	4.1	0	3.1	0	·	0	\$8,782
Medical Center Beaver	205	•	5.6	1.7	0	1.7	0	0	0	\$11,136
Mercy Jeannette	82	0	4.9	6.5	\odot	2.6	0	O	0	\$10,544
Mercy Pittsburgh	226	•	6.6	2.0	0	9.3	•	•	0	\$22,575
Mercy Providence	28	O	5.8	3.8	0	7.7	0	0	0	\$11,788

- Significantly higher than expected.
- O Not significantly different than expected.
- O Significantly lower than expected.
- NR Not reported. Had fewer than five cases evaluated.

Stroke - Non-Hemorrhagic

Inspiration May of the properties of the pr						Outlier Cases				Readmission Rating	
Hospital Cases Rating Stay Nating Nating Rating R					Short Lei	ngth of Stay	Long Len	gth of Stay			_
Miners 11 O 4.4 0.0 O 0.0 O \$12,33 Monongahela Valley 152 O 7.0 1.4 O 7.6 O O \$16,073 Monsour 3 NR	Hospital	Cases			%	Rating	%	Rating	•		_
Monongahela Valley	Meyersdale Community	18	·	3.4	11.1	0	0.0	0	<u></u>	·	\$6,048
Monsour 3 NR NB N8 NB Q 40 20 0 \$10,885 Saint Vincent Health 22 0 4.5 5.1 6.1 0 0 0 \$112,673 Someriset Center Health 79 6.2	Miners	11	\odot	4.4	0.0	\odot	0.0	0	•	0	\$12,335
Nason 43 ○ 6.1 0.0 ○ 5.0 ○ ○ \$8,537 Ohio Valley General 72 ○ 3.9 7.2 ○ 0.0 ○ ○ ○ \$10,895 Purosultawney Area 42 ○ 4.9 2.6 ○ 0.0 ○ ○ ○ \$6,134 Saint Vincent Health 221 ○ 4.5 7.1 ○ 1.4 ○ ○ ○ \$26,133 Sewickley Valley 143 ○ 4.5 5.1 ○ 0.0 ○ ○ \$11,271 Stanton Regional 89 ○ 4.9 7.0 ○ 1.2 ○ ○ \$11,271 Smerset Center Health 7.9 ○ 6.2 5.6 ○ 7.0 ○ ○ ○ \$11,647 St Clair Memorial 249 ○ 5.1 6.1 ○ 2.2 ○ ○ \$10,688 Subruban General/Pgh 7.1 <td>Monongahela Valley</td> <td>152</td> <td>\odot</td> <td>7.0</td> <td>1.4</td> <td>0</td> <td>7.6</td> <td>0</td> <td>\odot</td> <td>0</td> <td>\$16,073</td>	Monongahela Valley	152	\odot	7.0	1.4	0	7.6	0	\odot	0	\$16,073
Ohio Valley General 72 ○ 3.9 7.2 ○ 0.0 ○ ○ \$10,895 Purxsutawney Area 42 ○ 4,9 2.6 ○ 0.0 ○ ○ \$6,134 Saint Vincent Health 221 ○ 4,5 7,1 ○ 1,4 ○ ○ ○ \$26,133 Sewickety Valley 143 ○ 4,5 5,1 ○ 0.0 ○ ○ \$11,271 Sharon Regional 89 ○ 4,9 7,0 ○ 1,2 ○ ○ \$11,271 Sharon Regional 89 ○ 4,9 7,0 ○ 1,2 ○ ○ ○ \$11,271 Sharon Regional 89 ○ 4,9 7,0 ○ 1,2 ○ ○ ○ \$11,271 Sharon Regional 29 5,1 6,1 ○ 2,2 ○ ○ ○ \$11,488 Suburban General/Pgh 71 ○	Monsour	3	NR	NR	NR	NR	NR	NR	NR	NR	NR
Punsutawney Area 42 ○ 4.9 2.6 ○ 0.0 ○ ○ \$6.134 Saint Vincent Health 221 ○ 4.5 7.1 ○ 1.4 ○ ○ ○ \$26,133 Sewickley Valley 143 ○ 4.5 5.1 ○ 0.0 ○ ○ \$11,271 Sharon Regional 89 ○ 4.9 7.0 ○ 1.2 ○ ○ \$12,279 Somerset Center Health 79 ○ 6.2 5.6 ○ 7.0 ○ ○ \$14,647 St Clair Memorial 249 ○ 5.1 6.1 ○ 2.2 ○ ○ \$14,667 St Clair Memorial 249 ○ 5.3 0.0 ○ 4.3 ○ ○ ○ \$12,668 Titusville Area 29 ○ 5.3 0.0 ○ 8.0 ○ ○ ○ \$12,668 United Community 39 ○<	Nason	43	\odot	6.1	0.0	\odot	5.0	0	0	0	\$8,537
Saint Vincent Health 221 ○ 4.5 7.1 ○ 1.4 ○ ○ \$26,133 Sewickley Valley 143 ○ 4.5 5.1 ○ 0.0 ○ ○ \$11,271 Sharon Regional 89 ○ 4.9 7.0 ○ 1.2 ○ ○ ○ \$12,279 Somerset Center Health 79 ○ 6.2 5.6 ○ 7.0 ○ ○ \$14,647 St Clair Memorial 249 ○ 5.1 6.1 ○ 2.2 ○ ○ \$10,888 Suburban General/Pgh 71 ○ 5.5 0.0 ○ 4.3 ○ ○ ○ \$10,888 Suburban General/Pgh 71 ○ 5.5 0.0 ○ 4.3 ○ ○ ○ \$12,068 Itusville Area 29 ○ 5.3 0.0 ○ 0 ○ \$9,669 Unind Community 39 0	Ohio Valley General	72	\odot	3.9	7.2	\odot	0.0	0	\odot	\odot	\$10,895
Sewickley Valley 143 ○ 4.5 5.1 ○ 0.0 ○ ○ \$11,271 Sharon Regional 89 ○ 4.9 7.0 ○ 1.2 ○ ○ \$12,279 Somerset Center Health 79 ○ 6.2 5.6 ○ 7.0 ○ ○ \$14,647 St Clair Memorial 249 ○ 5.1 6.1 ○ 2.2 ○ ○ \$10,888 Suburban General/Pgh 71 ○ 5.5 0.0 ○ 4.3 ○ ○ ○ \$10,888 Suburban General/Pgh 71 ○ 5.5 0.0 ○ 4.3 ○ ○ ○ \$10,888 Titusville Area 2.9 ○ 5.3 0.0 ○ 8.0 ○ ○ ○ \$1,068 Titusville Area 2.9 ○ 5.0 4.5 ○ 1.8 ○ ○ ○ \$1,368 United Community 39	Punxsutawney Area	42	\odot	4.9	2.6	\odot	0.0	0	\odot	\odot	\$6,134
Sharon Regional 89 ○ 4.9 7.0 ○ 1.2 ○ ○ \$12,279 Somerset Center Health 79 ○ 6.2 5.6 ○ 7.0 ○ ○ ○ \$14,647 St Clair Memorial 249 ○ 5.1 6.1 ○ 2.2 ○ ○ ○ \$10,888 Suburban General/Pgh 71 ○ 5.5 0.0 ○ 4.3 ○ ○ ○ \$12,068 Titusville Area 29 ○ 5.3 0.0 ○ 8.0 ○ ○ ○ \$9,607 United Community 39 ○ 4.7 10.8 ○ 0.0 ○ ○ \$7,362 United Community 39 ○ 4.7 10.8 ○ 0.0 ○ ○ \$13,463 UPMC Bedford 55 ○ 3.8 15.2 ● 0.0 ○ ○ \$13,463 UPMC Braddock 86	Saint Vincent Health	221	\odot	4.5	7.1	\odot	1.4	0	0	0	\$26,133
Somerset Center Health 79 ○ 6.2 5.6 ○ 7.0 ○ ○ \$14,647 St Clair Memorial 249 ○ 5.1 6.1 ○ 2.2 ○ ○ ○ \$10,888 Suburban General/Pgh 71 ○ 5.5 0.0 ○ 4.3 ○ ○ ○ \$12,068 Titusville Area 29 ○ 5.3 0.0 ○ 8.0 ○ ○ \$9,607 United Community 39 ○ 4.7 10.8 ○ 0.0 ○ ○ \$13,463 UPMC Bedford 55 ○ 3.8 15.2 ● 0.0 ○ ○ \$13,463 UPMC Braddock 86 ○ 5.3 4.9 ○ 6.2 ○ ○ ○ \$13,755 UPMC Braddock 86 ○ 5.3 4.9 ○ 6.2 ○ ○ ○ \$13,755 UPMC Braddock 86 <	Sewickley Valley	143	\odot	4.5	5.1	\odot	0.0	0	\odot	0	\$11,271
St Clair Memorial 249 ○ 5.1 6.1 ○ 2.2 ○ ○ \$10,888 Suburban General/Pgh 71 ○ 5.5 0.0 ○ 4.3 ○ ○ ○ \$12,068 Titusville Area 29 ○ 5.3 0.0 ○ 8.0 ○ ○ \$9,607 United Community 39 ○ 4.7 10.8 ○ 0.0 ○ ○ \$13,463 UPMC Bedford 55 ○ 3.8 15.2 ● 0.0 ○ ○ \$13,463 UPMC Braddock 86 ○ 5.3 4.9 ○ 6.2 ○ ○ \$13,755 UPMC Braddock 86 ○ 5.3 4.9 ○ 6.2 ○ ○ \$13,755 UPMC Braddock 86 ○ 5.3 4.9 ○ 6.2 ○ ○ \$13,755 UPMC Braddock 86 ○ 5.3 4.3 ○<	Sharon Regional	89	\odot	4.9	7.0	\odot	1.2	0	\odot	0	\$12,279
Suburban General/Pgh 71 ○ 5.5 0.0 ○ 4.3 ○ ○ \$12,068 Titusville Area 29 ○ 5.3 0.0 ○ 8.0 ○ ○ \$9,607 Unintown 123 ○ 5.0 4.5 ○ 1.8 ○ ○ \$7,362 United Community 39 ○ 4.7 10.8 ○ 0.0 ○ ○ \$13,463 UPMC Bedford 55 ○ 3.8 15.2 ● 0.0 ○ ○ \$7,311 UPMC Braddock 86 ○ 5.3 4.9 ○ 6.2 ○ ○ \$13,755 UPMC Braddock 86 ○ 5.3 4.9 ○ 6.2 ○ ○ \$13,775 UPMC Braddock 86 ○ 5.3 4.3 ○ 2.1 ○ ○ \$13,775 UPMC Braddock 86 ○ 5.3 4.3 ○ 2.1	Somerset Center Health	79	\odot	6.2	5.6	\odot	7.0	0	\odot	\odot	\$14,647
Titusville Area 29 ○ 5.3 0.0 ○ 8.0 ○ ○ \$9,607 Uniontown 123 ○ 5.0 4.5 ○ 1.8 ○ ○ ○ \$7,362 United Community 39 ○ 4.7 10.8 ○ 0.0 ○ ○ \$13,463 UPMC Bedford 55 ○ 3.8 15.2 ● 0.0 ○ ○ \$13,463 UPMC Bedford 55 ○ 3.8 15.2 ● 0.0 ○ ○ \$13,463 UPMC Bedford 55 ○ 3.8 15.2 ● 0.0 ○ ○ \$13,463 UPMC Bedford 55 ○ 3.8 15.2 ● 0.0 ○ \$13,463 UPMC Bedford 86 ○ 5.3 4.9 ○ 6.2 ○ ○ \$11,775 UPMC Dead 1 1 1 4.7 1 2.2 ○ <td>St Clair Memorial</td> <td>249</td> <td>\odot</td> <td>5.1</td> <td>6.1</td> <td>\odot</td> <td>2.2</td> <td>0</td> <td>0</td> <td>0</td> <td>\$10,888</td>	St Clair Memorial	249	\odot	5.1	6.1	\odot	2.2	0	0	0	\$10,888
Uniontown 123 ○ 5.0 4.5 ○ 1.8 ○ ○ \$7,362 United Community 39 ○ 4.7 10.8 ○ 0.0 ○ ○ ○ \$13,463 UPMC Bedford 55 ○ 3.8 15.2 ● 0.0 ○ ○ \$7,311 UPMC Braddock 86 ○ 5.3 4.9 ○ 6.2 ○ ○ \$13,755 UPMC Horizon 98 ○ 4.7 8.3 ○ 2.1 ○ ○ \$11,374 UPMC Lee Regional 123 ○ 5.3 4.3 ○ 4.3 ○ ○ \$11,676 UPMC McKeesport 141 ○ 4.4 7.2 ○ 2.2 ○ ○ \$11,676 UPMC Northwest 140 ○ 4.5 6.7 ○ 0.7 ○ ○ \$9,069 UPMC Passavant 231 ○ 4.9 8.5 ●	Suburban General/Pgh	71	\odot	5.5	0.0	\odot	4.3	0	\odot	0	\$12,068
United Community 39 ○ 4.7 10.8 ○ 0.0 ○ ○ \$13,463 UPMC Bedford 55 ○ 3.8 15.2 ● 0.0 ○ ○ ○ \$7,311 UPMC Braddock 86 ○ 5.3 4.9 ○ 6.2 ○ ○ ○ \$13,755 UPMC Horizon 98 ○ 4.7 8.3 ○ 2.1 ○ ○ \$11,374 UPMC Lee Regional 123 ○ 5.3 4.3 ○ 4.3 ○ ○ \$11,548 UPMC McKeesport 141 ○ 4.4 7.2 ○ 2.2 ○ ○ \$11,676 UPMC Northwest 140 ○ 4.5 6.7 ○ 0.7 ○ ○ \$9,069 UPMC Passavant 231 ○ 4.9 6.4 ○ 1.8 ○ ○ ○ \$15,683 UPMC Presby Shadyside 501 ○ 4	Titusville Area	29	\odot	5.3	0.0	\odot	8.0	0	\odot	0	\$9,607
UPMC Bedford 55 ○ 3.8 15.2 ● 0.0 ○ ○ \$7,311 UPMC Braddock 86 ○ 5.3 4.9 ○ 6.2 ○ ○ ○ \$13,755 UPMC Horizon 98 ○ 4.7 8.3 ○ 2.1 ○ ○ \$11,374 UPMC Lee Regional 123 ○ 5.3 4.3 ○ 4.3 ○ ○ \$11,548 UPMC McKeesport 141 ○ 4.4 7.2 ○ 2.2 ○ ○ \$11,676 UPMC Northwest 140 ○ 4.5 6.7 ○ 0.7 ○ ○ \$9,069 UPMC Passavant 231 ○ 4.9 6.4 ○ 1.8 ○ ○ ○ \$27,709 UPMC Presby Shadyside 501 ○ 4.9 8.5 ● 4.9 ○ ○ ○ \$27,709 UPMC St Margaret 231 ○ 4	Uniontown	123	\odot	5.0	4.5	\odot	1.8	0	\odot	0	\$7,362
UPMC Braddock 86 ○ 5.3 4.9 ○ 6.2 ○ ○ \$13,755 UPMC Horizon 98 ○ 4.7 8.3 ○ 2.1 ○ ○ ○ \$11,374 UPMC Lee Regional 123 ○ 5.3 4.3 ○ 4.3 ○ ○ \$11,548 UPMC McKeesport 141 ○ 4.4 7.2 ○ 2.2 ○ ○ \$11,676 UPMC Northwest 140 ○ 4.5 6.7 ○ 0.7 ○ ○ \$9,069 UPMC Passavant 231 ○ 4.9 6.4 ○ 1.8 ○ ○ \$15,683 UPMC Presby Shadyside 501 ○ 4.9 8.5 ● 4.9 ○ ○ ○ \$27,709 UPMC South Side 46 ○ 4.7 2.2 ○ 0.0 ○ ○ \$12,631 UPMC St Margaret 231 ○ 4.3	United Community	39	\odot	4.7	10.8	\odot	0.0	0	0	0	\$13,463
UPMC Horizon 98 ○ 4.7 8.3 ○ 2.1 ○ ○ \$11,374 UPMC Lee Regional 123 ○ 5.3 4.3 ○ 4.3 ○ ○ ○ \$11,548 UPMC McKeesport 141 ○ 4.4 7.2 ○ 2.2 ○ ○ \$11,676 UPMC Northwest 140 ○ 4.5 6.7 ○ 0.7 ○ ○ \$9,069 UPMC Passavant 231 ○ 4.9 6.4 ○ 1.8 ○ ○ \$15,683 UPMC Presby Shadyside 501 ○ 4.9 8.5 ◆ 4.9 ○ ○ \$27,709 UPMC South Side 46 ○ 4.7 2.2 ○ 0.0 ○ ○ \$12,631 UPMC St Margaret 231 ○ 4.3 5.0 ○ 1.4 ○ ○ ● \$14,215 Warren General 48 ◆ 4.8	UPMC Bedford	55	\odot	3.8	15.2	•	0.0	0	\odot	\odot	\$7,311
UPMC Lee Regional 123 ○ 5.3 4.3 ○ 4.3 ○ ○ \$11,548 UPMC McKeesport 141 ○ 4.4 7.2 ○ 2.2 ○ ○ \$11,676 UPMC Northwest 140 ○ 4.5 6.7 ○ 0.7 ○ ○ \$9,069 UPMC Passavant 231 ○ 4.9 6.4 ○ 1.8 ○ ○ \$15,683 UPMC Presby Shadyside 501 ○ 4.9 8.5 ● 4.9 ○ ○ \$27,709 UPMC South Side 46 ○ 4.7 2.2 ○ 0.0 ○ ○ \$12,631 UPMC St Margaret 231 ○ 4.3 5.0 ○ 1.4 ○ ○ \$14,215 Warren General 48 ● 4.8 4.8 ○ 0.0 ○ ○ \$11,962 Western Pennsylvania 184 ○ 4.8 7.3 ○ </td <td>UPMC Braddock</td> <td>86</td> <td>\odot</td> <td>5.3</td> <td>4.9</td> <td>\odot</td> <td>6.2</td> <td>0</td> <td>\odot</td> <td>\odot</td> <td>\$13,755</td>	UPMC Braddock	86	\odot	5.3	4.9	\odot	6.2	0	\odot	\odot	\$13,755
UPMC McKeesport 141 ○ 4.4 7.2 ○ 2.2 ○ ○ \$11,676 UPMC Northwest 140 ○ 4.5 6.7 ○ 0.7 ○ ○ \$9,069 UPMC Passavant 231 ○ 4.9 6.4 ○ 1.8 ○ ○ ○ \$15,683 UPMC Presby Shadyside 501 ○ 4.9 8.5 ● 4.9 ○ ○ ○ \$27,709 UPMC South Side 46 ○ 4.7 2.2 ○ 0.0 ○ ○ \$22,709 UPMC St Margaret 231 ○ 4.3 5.0 ○ 1.4 ○ ○ \$12,631 UPMC St Margaret 231 ○ 4.3 5.0 ○ 1.4 ○ ○ \$12,631 Warren General 48 ● 4.8 4.8 ○ 0.0 ○ ○ \$11,962 Western Pennsylvania 184 ○ 4.8	UPMC Horizon	98	\odot	4.7	8.3	\odot	2.1	0	\odot	\odot	\$11,374
UPMC Northwest 140 ○ 4.5 6.7 ○ 0.7 ○ ○ \$9,069 UPMC Passavant 231 ○ 4.9 6.4 ○ 1.8 ○ ○ ○ \$15,683 UPMC Presby Shadyside 501 ○ 4.9 8.5 ● 4.9 ○ ○ ○ \$27,709 UPMC South Side 46 ○ 4.7 2.2 ○ 0.0 ○ ○ \$12,631 UPMC St Margaret 231 ○ 4.3 5.0 ○ 1.4 ○ ○ \$14,215 Warren General 48 ● 4.8 4.8 ○ 0.0 ○ ○ \$12,367 Washington 186 ○ 4.1 9.7 ● 0.6 ○ ○ \$11,962 Western Pennsylvania 184 ○ 4.8 7.3 ○ 2.8 ○ ○ ○ \$22,234 Western Pennsylvania 7,284 5.0 <td>UPMC Lee Regional</td> <td>123</td> <td>\odot</td> <td>5.3</td> <td>4.3</td> <td>\odot</td> <td>4.3</td> <td>0</td> <td>\odot</td> <td>\odot</td> <td>\$11,548</td>	UPMC Lee Regional	123	\odot	5.3	4.3	\odot	4.3	0	\odot	\odot	\$11,548
UPMC Passavant 231 ○ 4.9 6.4 ○ 1.8 ○ ○ ○ \$15,683 UPMC Presby Shadyside 501 ○ 4.9 8.5 ● 4.9 ○ ○ ○ \$27,709 UPMC South Side 46 ○ 4.7 2.2 ○ 0.0 ○ ○ \$12,631 UPMC St Margaret 231 ○ 4.3 5.0 ○ 1.4 ○ ○ \$14,215 Warren General 48 ● 4.8 4.8 ○ 0.0 ○ ○ \$12,367 Washington 186 ○ 4.1 9.7 ● 0.6 ○ ○ \$11,962 Western Pennsylvania 184 ○ 4.8 7.3 ○ 2.8 ○ ○ ○ \$22,234 Western Pennsylvania 188 ○ 4.6 6.1 ○ 1.7 ○ ○ ○ \$9,539 Western Pennsylvania 7,284	UPMC McKeesport	141	\odot	4.4	7.2	\odot	2.2	0	0	0	\$11,676
UPMC Presby Shadyside 501 ○ 4.9 8.5 ● 4.9 ○ ○ \$27,709 UPMC South Side 46 ○ 4.7 2.2 ○ 0.0 ○ ○ \$12,631 UPMC St Margaret 231 ○ 4.3 5.0 ○ 1.4 ○ ○ \$14,215 Warren General 48 ● 4.8 4.8 ○ 0.0 ○ ○ \$12,367 Washington 186 ○ 4.1 9.7 ● 0.6 ○ ○ ○ \$11,962 Western Pennsylvania 184 ○ 4.8 7.3 ○ 2.8 ○ ○ ○ \$22,234 Westmoreland Regional 188 ○ 4.6 6.1 ○ 1.7 ○ ○ \$11,520 Windber 36 ○ 4.0 8.8 ○ 0.0 ○ ○ ◆ \$9,539 Western Pennsylvania 7,284 5.0	UPMC Northwest	140	\odot	4.5	6.7	\odot	0.7	0	\odot	\odot	\$9,069
UPMC South Side 46 ⊙ 4.7 2.2 ⊙ 0.0 ⊙ ⊙ \$12,631 UPMC St Margaret 231 ⊙ 4.3 5.0 ⊙ 1.4 ○ ⊙ \$14,215 Warren General 48 ● 4.8 4.8 ⊙ 0.0 ⊙ ⊙ \$12,367 Washington 186 ⊙ 4.1 9.7 ● 0.6 ○ ⊙ ⊙ \$11,962 Western Pennsylvania 184 ⊙ 4.8 7.3 ⊙ 2.8 ⊙ ⊙ ⊙ \$22,234 Westmoreland Regional 188 ⊙ 4.6 6.1 ⊙ 1.7 ○ ⊙ ⊙ \$11,520 Windber 36 ⊙ 4.0 8.8 ⊙ 0.0 ⊙ ⊙ 9,539 Western Pennsylvania 7,284 5.0 5.5 2.8 \$13,965	UPMC Passavant	231	\odot	4.9	6.4	\odot	1.8	0	\odot	\odot	\$15,683
UPMC St Margaret 231 ⊙ 4.3 5.0 ⊙ 1.4 O ⊙ \$14,215 Warren General 48 ● 4.8 4.8 ⊙ 0.0 ⊙ ⊙ ⊙ \$12,367 Washington 186 ⊙ 4.1 9.7 ● 0.6 ○ ⊙ ⊙ \$11,962 Western Pennsylvania 184 ⊙ 4.8 7.3 ⊙ 2.8 ⊙ ⊙ ⊙ \$22,234 Westmoreland Regional 188 ⊙ 4.6 6.1 ⊙ 1.7 ○ ⊙ ⊙ \$11,520 Windber 36 ⊙ 4.0 8.8 ⊙ 0.0 ⊙ ⊙ ⊙ \$9,539 Western Pennsylvania 7,284 5.0 5.5 2.8 \$13,965	UPMC Presby Shadyside	501	\odot	4.9	8.5	•	4.9	0	\odot	\odot	\$27,709
Warren General 48 ● 4.8 4.8 ○ 0.0 ○ ○ ○ \$12,367 Washington 186 ○ 4.1 9.7 ● 0.6 ○ ○ ○ \$11,962 Western Pennsylvania 184 ○ 4.8 7.3 ○ 2.8 ○ ○ ○ \$22,234 Westmoreland Regional 188 ○ 4.6 6.1 ○ 1.7 ○ ○ ○ \$11,520 Windber 36 ○ 4.0 8.8 ○ 0.0 ○ ○ ○ \$9,539 Western Pennsylvania 7,284 5.0 5.5 2.8 \$13,965	UPMC South Side	46	\odot	4.7	2.2	\odot	0.0	0	\odot	\odot	\$12,631
Washington 186 ⊙ 4.1 9.7 ● 0.6 O ⊙ ⊙ \$11,962 Western Pennsylvania 184 ⊙ 4.8 7.3 ⊙ 2.8 ⊙ ⊙ ⊙ \$22,234 Westmoreland Regional 188 ⊙ 4.6 6.1 ⊙ 1.7 ○ ⊙ ⊙ \$11,520 Windber 36 ⊙ 4.0 8.8 ⊙ 0.0 ⊙ ⊙ ⊙ \$9,539 Western Pennsylvania 7,284 5.0 5.5 2.8 \$13,965	UPMC St Margaret	231	\odot	4.3	5.0	\odot	1.4	0	\odot		\$14,215
Western Pennsylvania 184 O 4.8 7.3 O 2.8 O O \$22,234 Westmoreland Regional 188 O 4.6 6.1 O 1.7 O O O \$11,520 Windber 36 O 4.0 8.8 O 0.0 O O S9,539 Western Pennsylvania 7,284 5.0 5.5 2.8 \$13,965	Warren General	48		4.8	4.8	\odot	0.0	0	\odot	0	\$12,367
Westmoreland Regional 188 ⊙ 4.6 6.1 ⊙ 1.7 O ⊙ \$11,520 Windber 36 ⊙ 4.0 8.8 ⊙ 0.0 ⊙ ⊙ ⊙ \$9,539 Western Pennsylvania 7,284 5.0 5.5 2.8 \$13,965	Washington	186	\odot	4.1	9.7	•	0.6	0	\odot	\odot	\$11,962
Windber 36 ⊙ 4.0 8.8 ⊙ 0.0 ⊙ ⊙ ⊙ \$9,539 Western Pennsylvania 7,284 5.0 5.5 2.8 \$13,965	Western Pennsylvania	184	\odot	4.8	7.3	\odot	2.8	0	\odot	\odot	\$22,234
Western Pennsylvania 7,284 5.0 5.5 2.8 \$13,965	Westmoreland Regional	188	0	4.6	6.1	0	1.7	0	0	0	\$11,520
	Windber	36	0	4.0	8.8	0	0.0	0	0	0	\$9,539
TOTAL: Statewide 20,696 5.4 5.0 5.0 \$23,247	Western Pennsylvania	7,284		5.0	5.5		2.8				\$13,965
	TOTAL: Statewide	20,696		5.4	5.0		5.0				\$23,247



 \odot Not significantly different than expected.

O Significantly lower than expected.

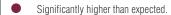
NR Not reported. Had fewer than five cases evaluated.

Abdominal Aortic Aneurysm Repair

The facilities listed below are those that performed Abdominal Aortic Aneurysm Repair during the report period.

Dood	miccin	n Rating

Hospital	Cases	Mortality Rating	Length of Stay	For Any Reason	For Complication or Infection	Average Charge				
Alle-Kiski	4	NR	NR	NR	NR	NR				
Allegheny General	24	\odot	9.6	0	0	\$49,056				
Altoona	5	·	8.7	0	0	NR				
Bon Secours Holy Family	5	0	NR	NR	NR	NR				
Brookville	1	NR	NR	NR	NR	NR				
Butler Memorial	17	0	8.0	0	0	\$27,773				
Canonsburg General	1	NR	NR	NR	NR	NR				
Conemaugh Valley Memorial	12	0	6.0	0	0	\$38,863				
DuBois Regional	4	NR	NR	NR	NR	NR				
Forbes Regional	6	\odot	6.4	0	0	\$34,103				
Frick	4	NR	NR	NR	NR	NR				
Hamot	48	0	6.7	0	0	\$33,668				
Indiana Regional	4	NR	NR	NR	NR	NR				
Jameson Memorial	2	NR	NR	NR	NR	NR				
Latrobe Area	6	\odot	8.0	0	0	\$32,450				
Meadville	3	NR	NR	NR	NR	NR				
Medical Center Beaver	5	·	NR	NR	NR	\$38,480				
Mercy Pittsburgh	23	0	6.8	0	0	\$45,440				
Monongahela Valley	6	0	6.0	0	0	\$21,401				
Ohio Valley General	4	NR	NR	NR	NR	NR				



 $[\]odot$ Not significantly different than expected.

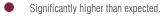
Significantly lower than expected.

NR Not reported. Had fewer than five cases evaluated.

Abdominal Aortic Aneurysm Repair

Read	mission	Rating

Hospital	Cases	Mortality Rating	Length of Stay	For Any Reason	For Complication or Infection	Average Charge
Saint Vincent Health	32	\odot	3.7	0	0	\$69,515
Sewickley Valley	13	\odot	7.7	0	\odot	\$26,094
Sharon Regional	2	NR	NR	NR	NR	NR
St Clair Memorial	8	\odot	6.0	0	0	\$31,741
Uniontown	2	NR	NR	NR	NR	NR
United Community	1	NR	NR	NR	NR	NR
UPMC Braddock	1	NR	NR	NR	NR	NR
UPMC Horizon	2	NR	NR	NR	NR	NR
UPMC Lee Regional	4	NR	NR	NR	NR	NR
UPMC McKeesport	4	NR	NR	NR	NR	NR
UPMC Passavant	5	\odot	8.7	NR	NR	\$50,991
UPMC Presby Shadyside	43	\odot	6.4	0	0	\$64,046
UPMC South Side	2	NR	NR	NR	NR	NR
Warren General	1	NR	NR	NR	NR	NR
Washington	11	\odot	9.4	0	0	\$48,056
Western Pennsylvania	17	\odot	6.0	0	0	\$49,685
Westmoreland Regional	16	0	7.3	0	0	\$23,904
Western Pennsylvania	388		7.2			\$43,461
TOTAL: Statewide	1,012		7.7			\$57,586



 \odot Not significantly different than expected.

O Significantly lower than expected.

NR Not reported. Had fewer than five cases evaluated.

Colorectal Procedures

Hospital	Cases	Mortality Rating	Length of Stay	Average Charge
Aliquippa Community	20	· ·	9.5	\$26,262
Alle-Kiski	125	0	8.4	\$32,984
Allegheny General	347	0	9.1	\$31,079
Altoona	157	0	9.3	\$26,291
Bon Secours Holy Family	48	•	8.1	\$21,497
Bradford Regional	29	0	8.8	\$25,001
Brookville	23	0	7.6	\$15,095
Brownsville General	18	·	9.6	\$25,323
Butler Memorial	77	·	8.7	\$23,523
Canonsburg General	29	0	7.2	\$27,251
Charles Cole Memorial	17	0	7.7	\$18,200
Clarion	28	·	6.3	\$15,331
Clearfield	62	0	8.2	\$19,419
Conemaugh Valley Memorial	142	·	8.6	\$30,310
Corry Memorial	4	NR	NR	NR
DuBois Regional	79	·	7.0	\$24,272
Elk Regional	34	0	9.0	\$27,516
Ellwood City	22	0	6.2	\$17,792
Forbes Regional	124	0	9.0	\$25,575
Frick	20	·	9.8	\$20,270
Greene County Memorial	18	·	5.3	\$14,400
Hamot	132	0	7.8	\$31,358
Highlands	22	0	9.5	\$16,764
Indiana Regional	68	0	9.0	\$28,778
Jameson Memorial	87	·	10.0	\$24,802
Kane Community	7	0	8.1	\$27,973
Latrobe Area	105	0	8.8	\$25,719
Magee-Womens	33	·	6.8	\$36,001
Meadville	75	0	9.5	\$22,613
Medical Center Beaver	159	0	7.9	\$22,727
Mercy Jeannette	55	0	10.1	\$29,606
Mercy Pittsburgh	106	0	9.4	\$41,385
Mercy Providence	17	·	9.5	\$29,729

- Significantly higher than expected.
- O Not significantly different than expected.
- O Significantly lower than expected.
- NR Not reported. Had fewer than five cases evaluated.

Colorectal Procedures

Hospital	Cases	Mortality Rating	Length of Stay	Average Charge
Meyersdale Community	1	NR	NR	NR
Miners	15	0	8.0	\$26,909
Monongahela Valley	77	0	11.1	\$30,044
Monsour	5	0	13.1	\$47,273
Nason	36	0	10.5	\$16,409
Ohio Valley General	23	0	7.0	\$23,460
Punxsutawney Area	24	0	7.5	\$16,503
Saint Vincent Health	140	0	9.0	\$62,949
Sewickley Valley	129	0	7.6	\$29,778
Sharon Regional	52	0	10.2	\$30,692
Somerset Center Health	30	0	8.9	\$20,778
St Clair Memorial	195	0	10.5	\$30,397
Suburban General/Pgh	35	0	9.2	\$23,313
Titusville Area	12	•	6.8	\$13,396
Uniontown	128	0	8.3	\$18,099
United Community	34	0	7.5	\$20,428
UPMC Bedford	40	0	6.3	\$15,778
UPMC Braddock	38	0	11.6	\$30,471
UPMC Horizon	89	0	9.6	\$29,835
UPMC Lee Regional	65	0	8.0	\$24,362
UPMC McKeesport	78	0	7.8	\$23,366
UPMC Northwest	49	0	7.8	\$19,649
UPMC Passavant	140	0	9.4	\$38,999
UPMC Presby Shadyside	425	0	9.3	\$66,274
UPMC South Side	56	·	8.4	\$24,869
UPMC St Margaret	143	0	9.1	\$32,262
Warren General	32	0	7.6	\$21,047
Washington	125	0	8.9	\$27,084
Western Pennsylvania	164	0	9.5	\$47,042
Westmoreland Regional	131	·	9.6	\$24,013
Windber	33	0	7.5	\$21,356
Western Pennsylvania	5,234		8.9	\$31,635
TOTAL: Statewide	15,497		9.0	\$46,058



 \odot Not significantly different than expected.

O Significantly lower than expected.

NR Not reported. Had fewer than five cases evaluated.

Gallbladder Removal - Laparoscopic

Readmission	H	la	tıng	
-------------	---	----	------	--


				neauiiis	Sivil Italiliy	_	
Hospital	Cases	Mortality Rating	Length of Stay	For Any Reason	For Complication or Infection	Average Charge	
Aliquippa Community	9	<u></u>	3.4	0	0	\$16,614	
Alle-Kiski	107	·	3.5	0	0	\$20,019	
Allegheny General	121	<u></u>	3.4	0	0	\$18,599	
Altoona	101	·	3.7	0	0	\$16,092	
Bon Secours Holy Family	40	·	4.1	0	0	\$14,870	
Bradford Regional	7	·	2.1	0	0	\$10,683	
Brookville	19	·	2.6	0	0	\$10,063	
Brownsville General	10	0	3.5	0	0	\$11,173	
Butler Memorial	137	·	3.3	0	0	\$13,231	
Canonsburg General	82	<u></u>	3.1	0	0	\$16,658	
Charles Cole Memorial	34	<u></u>	3.8	0	0	\$10,613	
Clarion	23	<u></u>	2.2	0	0	\$7,860	
Clearfield	33	·	3.1	0	0	\$13,794	
Conemaugh Valley Memorial	111	·	3.2	0	0	\$21,061	
Corry Memorial	3	NR	NR	NR	NR	NR	
DuBois Regional	50	·	3.2	0	0	\$16,766	
Elk Regional	27	·	2.7	0	0	\$9,887	
Ellwood City	20	·	4.5	0	0	\$10,050	
Forbes Regional	115	·	3.4	0	0	\$16,901	
Frick	53	0	3.8	0	0	\$13,720	
Greene County Memorial	20	·	3.0	0	0	\$10,916	
Hamot	49	·	2.8	0	0	\$18,256	
Highlands	48	·	3.3	0	0	\$7,875	
Indiana Regional	50	·	3.7	0	0	\$18,646	
Jameson Memorial	101	0	3.6	0	0	\$13,835	
Kane Community	3	NR	NR	NR	NR	NR	
Latrobe Area	102	·	3.4	0	0	\$12,677	
Magee-Womens	7	·	2.3	0	0	\$20,852	
Meadville	43	·	3.7	0	0	\$9,821	
Medical Center Beaver	124	·	3.7	0	0	\$15,167	
Mercy Jeannette	43	0	3.4	0	0	\$13,453	
Mercy Pittsburgh	101	0	4.0	0	0	\$24,450	
Mercy Providence	10	0	3.5	0	0	\$14,939	
				-			

- Significantly higher than expected.
- O Not significantly different than expected.
- Significantly lower than expected.
- NR Not reported. Had fewer than five cases evaluated.

Gallbladder Removal - Laparoscopic

	Rating

				neauiiis		
Hospital	Cases	Mortality Rating	Length of Stay	For Any Reason	For Complication or Infection	Average Charge
Meyersdale Community	3	NR	NR	NR	NR	NR
Miners	13	0	3.1	0	0	\$11,513
Monongahela Valley	111	0	4.0	0	0	\$14,277
Monsour	10	0	5.3	0	0	\$21,090
Nason	23	0	3.7	0	0	\$11,210
Ohio Valley General	49	0	3.8	0	0	\$17,430
Punxsutawney Area	20	0	2.9	0	0	\$10,170
Saint Vincent Health	119	0	3.3	0	•	\$34,519
Sewickley Valley	127	0	3.8	0	0	\$16,357
Sharon Regional	39	0	3.1	0	0	\$14,888
Somerset Center Health	75	0	3.9	0	•	\$13,980
St Clair Memorial	186	0	3.5	0	0	\$15,648
Suburban General/Pgh	40	0	4.0	0	0	\$16,913
Titusville Area	29	0	2.7	0	0	\$8,975
Uniontown	124	0	3.6	0	0	\$8,961
United Community	22	·	3.1	0	0	\$10,691
UPMC Bedford	23	0	2.4	0	0	\$10,076
UPMC Braddock	40	0	3.2	0	0	\$15,786
UPMC Horizon	53	0	4.0	0	0	\$16,686
UPMC Lee Regional	54	0	3.2	0	0	\$15,743
UPMC McKeesport	58	0	3.6	0	0	\$17,263
UPMC Northwest	86	0	2.9	0	0	\$9,448
UPMC Passavant	181	0	3.9	0	0	\$25,889
UPMC Presby Shadyside	142	0	3.4	0	0	\$34,582
UPMC South Side	19	0	4.1	0	0	\$16,474
UPMC St Margaret	122	0	3.5	0	0	\$17,622
Warren General	6	0	2.4	0	0	\$14,893
Washington	108	0	3.6	0	0	\$14,212
Western Pennsylvania	71	0	4.0	0	0	\$26,738
Westmoreland Regional	81	0	3.8	0	0	\$14,731
Windber	11	0	3.5	0	0	\$19,073
Western Pennsylvania	4,122		3.5			\$16,642
TOTAL: Statewide	14,322		3.4			\$23,138
	-,			I		,



 \odot Not significantly different than expected.

O Significantly lower than expected.

NR Not reported. Had fewer than five cases evaluated.

Gallbladder Removal - Open

Read	missi	ion I	Rating


				Reauiiii	ı	
Hospital	Cases	Mortality Rating	Length of Stay	For Any Reason	For Complication or Infection	Average Charge
Aliquippa Community	4	NR	NR	NR	NR	NR
Alle-Kiski	20	0	6.4	0	0	\$25,274
Allegheny General	41	·	5.9	•	0	\$31,859
Altoona	42	•	7.2	0	0	\$22,187
Bon Secours Holy Family	13	0	8.1	0	0	\$16,268
Bradford Regional	6	0	7.3	0	0	\$18,261
Brookville	7	0	6.2	0	0	\$13,092
Brownsville General	5	0	8.3	0	0	\$18,044
Butler Memorial	11	0	5.0	0	0	\$26,404
Canonsburg General	10	0	7.7	0	0	\$24,147
Charles Cole Memorial	7	0	4.2	0	0	\$12,932
Clarion	4	NR	NR	NR	NR	NR
Clearfield	16	0	6.9	0	0	\$15,320
Conemaugh Valley Memorial	24	0	7.2	0	0	\$26,947
Corry Memorial	1	NR	NR	NR	NR	NR
DuBois Regional	1	NR	NR	NR	NR	NR
Elk Regional	9	0	5.2	0	0	\$15,477
Ellwood City	6	0	5.5	0	0	\$13,760
Forbes Regional	30	0	6.3	0	0	\$19,939
Frick	3	NR	NR	NR	NR	NR
Greene County Memorial	1	NR	NR	NR	NR	NR
Hamot	33	0	6.3	0	0	\$25,045
Highlands	5	0	8.5	NR	NR	\$12,989
Indiana Regional	21	0	6.8	0	0	\$22,433
Jameson Memorial	17	0	6.1	0	0	\$15,737
Kane Community	5	0	6.5	0	0	\$13,041
Latrobe Area	22	0	5.5	0	0	\$16,804
Magee-Womens	1	NR	NR	NR	NR	NR
Meadville	18	0	7.6	0	0	\$16,600
Medical Center Beaver	25	0	6.5	0	0	\$22,453
Mercy Jeannette	8	0	5.9	0	0	\$14,471
Mercy Pittsburgh	12	·	7.1	0	0	\$31,723
Mercy Providence	13	0	7.5	0	0	\$21,696

- Significantly higher than expected.
- O Not significantly different than expected.
- O Significantly lower than expected.
- NR Not reported. Had fewer than five cases evaluated.

Gallbladder Removal - Open

Readmission Ra	atina
----------------	-------

				Keadmis		
Hospital	Cases	Mortality Rating	Length of Stay	For Any Reason	For Complication or Infection	Average Charge
Meyersdale Community	1	NR	NR	NR	NR	NR
Miners	4	NR	NR	NR	NR	NR
Monongahela Valley	21	0	8.1	0	0	\$19,703
Monsour	6	0	9.7	0	0	\$26,066
Nason	7	·	10.6	0	0	\$24,501
Ohio Valley General	8	0	6.9	0	0	\$19,895
Punxsutawney Area	3	NR	NR	NR	NR	NR
Saint Vincent Health	34	0	7.3	0	0	\$42,687
Sewickley Valley	22	·	7.6	0	0	\$30,284
Sharon Regional	11	·	6.4	0	0	\$23,624
Somerset Center Health	10	·	7.7	0	0	\$29,020
St Clair Memorial	27	0	7.6	0	0	\$25,682
Suburban General/Pgh	4	NR	NR	NR	NR	NR
Titusville Area	12	·	6.5	0	0	\$15,113
Uniontown	16	·	6.8	0	0	\$12,640
United Community	13	0	6.7	•	0	\$14,035
UPMC Bedford	1	NR	NR	NR	NR	NR
UPMC Braddock	16	0	5.6	0	0	\$19,706
UPMC Horizon	28	·	7.0	0	0	\$19,963
UPMC Lee Regional	17	·	5.7	0	0	\$19,323
UPMC McKeesport	16	·	4.0	0	0	\$16,042
UPMC Northwest	23	0	5.4	0	0	\$14,723
UPMC Passavant	23	·	7.4	0	0	\$31,483
UPMC Presby Shadyside	60	·	6.2	0	0	\$45,601
UPMC South Side	16	0	7.5	0	0	\$25,107
UPMC St Margaret	13	0	6.6	0	0	\$25,344
Warren General	1	NR	NR	NR	NR	NR
Washington	44	0	6.2	0	0	\$22,016
Western Pennsylvania	29	0	8.6	0	0	\$37,374
Westmoreland Regional	17	0	7.6	0	0	\$20,909
Windber	9	0	5.2	0	0	\$25,483
Western Pennsylvania	1,044		6.7			\$23,540
TOTAL: Statewide	3,156		6.7			\$36,888
	-,		***	<u> </u>		,



 \odot Not significantly different than expected.

O Significantly lower than expected.

NR Not reported. Had fewer than five cases evaluated.

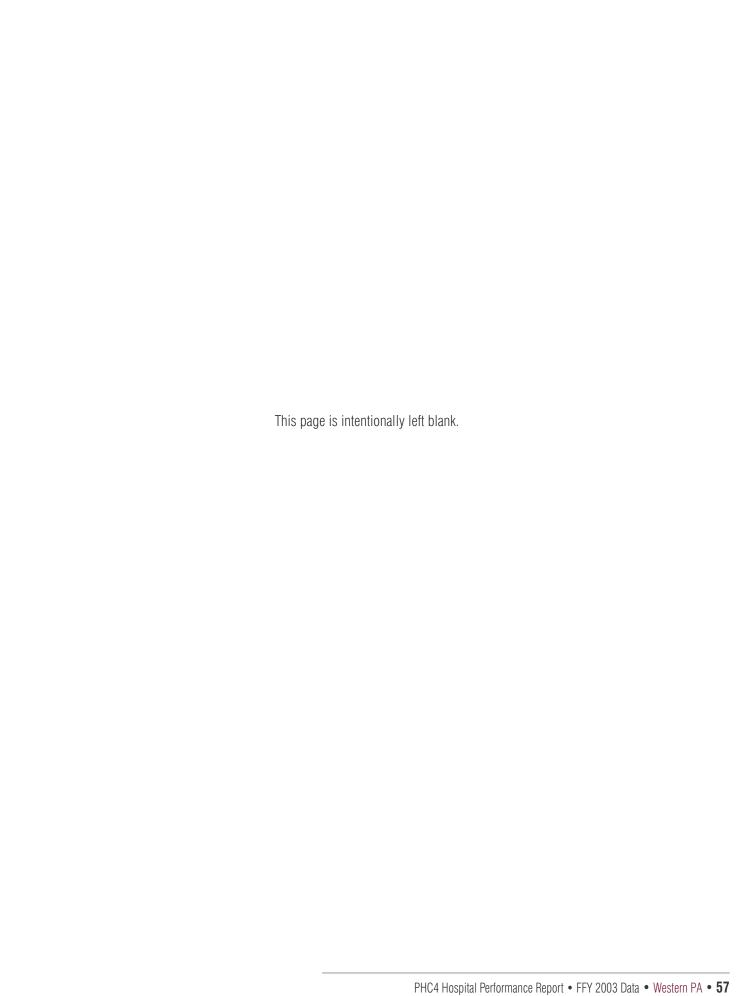
Heart Attack - Angioplasty/Stent

The facilities listed below are those that provided advanced cardiac services (angioplasy/stent) during the report period.

Outlier Cases

		Mortality	Length of	Short Length of Stay		Long Len	Average	
Hospital	Cases	Rating	Stay	%	Rating	%	Rating	Charge
Allegheny General	451	<u></u>	3.8	3.6	<u></u>	3.4	0	\$43,164
Altoona	188	0	4.1	5.3	0	4.3	\odot	\$27,718
Bon Secours Holy Family	102	0	3.6	4.0	0	3.0	\odot	\$20,074
Butler Memorial	142	0	4.2	2.2	0	5.0	\odot	\$32,758
Conemaugh Valley Memorial	250	\odot	3.6	10.2		2.4	\odot	\$41,662
DuBois Regional	119	\odot	3.4	2.6	\odot	0.9	0	\$23,079
Hamot	312	\odot	3.5	10.0		3.5	\odot	\$38,090
Medical Center Beaver	244	0	3.8	6.2	0	2.5	\odot	\$38,347
Mercy Pittsburgh	308		3.8	3.1	\odot	3.7	\odot	\$34,900
Monongahela Valley	7	\odot	4.5	0.0	0	0.0	\odot	\$50,557
Saint Vincent Health	291	0	3.7	7.3	0	1.7	0	\$81,332
Sharon Regional	74	0	4.9	1.4	0	8.3	0	\$37,580
Somerset Center Health	18	0	4.4	5.6	0	5.6	0	\$30,533
St Clair Memorial	130	0	3.8	2.4	0	4.0	0	\$30,311
Uniontown	48	0	3.7	4.3	0	4.3	0	\$18,137
UPMC Lee Regional	64	0	3.7	1.6	\odot	1.6	\odot	\$25,875
UPMC Passavant	108	\odot	4.3	0.0	0	4.7	\odot	\$35,742
UPMC Presby Shadyside	596	\odot	3.5	7.3		3.2	0	\$54,074
Washington	150	\odot	3.9	6.0	\odot	3.4	\odot	\$33,822
Western Pennsylvania	284	\odot	3.8	1.8	0	3.3	\odot	\$39,407
Westmoreland Regional	66	0	4.6	0.0	\odot	4.6	\odot	\$30,075
Western Pennsylvania	4,088		3.8	5.2		3.4		\$41,075
TOTAL: Statewide	11,673		4.0	5.0		5.0		\$49,867

- Significantly higher than expected.
- \odot Not significantly different than expected.
- O Significantly lower than expected.
- NR Not reported. Had fewer than five cases evaluated.



Hip Fracture - Surgical Repair

Readmission Rating

				Hoadiiii		
Hospital	Cases	Mortality Rating	Length of Stay	For Any Reason	For Complication or Infection	Average Charge
Aliquippa Community	16	·	4.5	0	·	\$17,218
Alle-Kiski	142	·	5.6	0	·	\$22,713
Allegheny General	101	·	7.7	•	·	\$34,957
Altoona	103	•	5.8	0	0	\$21,279
Bon Secours Holy Family	56	0	5.9	0	0	\$16,775
Bradford Regional	46	0	5.4	0	0	\$14,034
Brookville	20	0	3.8	0	·	\$10,068
Brownsville General	36	·	4.8	0	·	\$17,735
Butler Memorial	132	·	5.6	0	·	\$15,255
Canonsburg General	70	0	5.8	0	0	\$17,702
Charles Cole Memorial	20	·	6.4	0	·	\$15,143
Clarion	34	·	3.4	0	·	\$10,253
Clearfield	48	·	5.6	0	·	\$19,767
Conemaugh Valley Memorial	129	·	6.1	0	·	\$27,244
Corry Memorial	11	0	5.4	0	0	\$16,794
DuBois Regional	55	·	5.0	0	·	\$19,429
Elk Regional	46	0	5.1	0	0	\$16,917
Ellwood City	30	0	5.3	0	0	\$12,342
Forbes Regional	153	0	4.9	0	0	\$23,120
Frick	49	0	6.0	0	0	\$16,818
Greene County Memorial	37	0	5.9	0	0	\$13,787
Hamot	144	0	5.0	0	0	\$21,842
Highlands	25	0	5.4	0	0	\$11,978
Indiana Regional	85	0	5.6	0	0	\$22,492
Jameson Memorial	92	0	5.1	0	0	\$14,971
Kane Community	3	NR	NR	NR	NR	NR
Latrobe Area	117	0	6.7	0	0	\$18,600
Magee-Womens	0	NR	NR	NR	NR	NR
Meadville	88	0	6.4	0	0	\$16,265
Medical Center Beaver	148	0	4.9	0	0	\$14,712
Mercy Jeannette	67	0	5.7	0	0	\$18,240
Mercy Pittsburgh	115	0	7.0	0	0	\$31,229
Mercy Providence	15	0	8.4	0	0	\$23,876

- Significantly higher than expected.
- O Not significantly different than expected.
- O Significantly lower than expected.
- NR Not reported. Had fewer than five cases evaluated.

Hip Fracture - Surgical Repair

				Readmis	Readmission Rating		
Hospital	Cases	Mortality Rating	Length of Stay	For Any Reason	For Complication or Infection	Average Charge	
Meyersdale Community	5	0	5.3	0	0	\$15,024	
Miners	12	0	6.9	0	0	\$22,114	
Monongahela Valley	108	\odot	6.9	0	0	\$20,971	
Monsour	1	NR	NR	NR	NR	NR	
Nason	20	\odot	5.0	0	0	\$12,226	
Ohio Valley General	56	\odot	5.3	0	0	\$17,695	
Punxsutawney Area	22	O	5.3	0	0	\$12,759	
Saint Vincent Health	156	·	5.2	0	·	\$42,555	
Sewickley Valley	121	·	5.9	0	0	\$18,092	
Sharon Regional	68	·	7.1	0	0	\$25,326	
Somerset Center Health	44	·	6.9	0	0	\$17,387	
St Clair Memorial	229	0	6.2	0	0	\$17,488	
Suburban General/Pgh	51	·	6.5	0	0	\$16,713	
Titusville Area	30	0	5.8	0	0	\$11,141	
Uniontown	57	0	5.5	0	0	\$12,401	
United Community	31	0	5.4	0	0	\$14,542	
UPMC Bedford	27	·	5.6	0	0	\$13,847	
UPMC Braddock	55	0	5.1	•	•	\$17,414	
UPMC Horizon	116	·	5.2	0	0	\$16,082	
UPMC Lee Regional	71	·	6.1	0	0	\$22,251	
UPMC McKeesport	115	0	5.2	0	0	\$17,067	
UPMC Northwest	80	0	4.8	0	0	\$11,768	
UPMC Passavant	174	0	5.8	0	0	\$22,784	
UPMC Presby Shadyside	158	0	6.5	0	0	\$42,987	
UPMC South Side	64	0	6.4	0	0	\$23,010	
UPMC St Margaret	168	0	6.3	•	0	\$21,993	
Warren General	68	0	6.3	0	0	\$18,022	
Washington	132	0	5.1	0	0	\$17,195	
Western Pennsylvania	93	0	4.9	0	0	\$27,037	
Westmoreland Regional	106	0	6.1	0	0	\$17,435	
Windber	26	0	5.7	0	0	\$19,992	
Western Pennsylvania	5,004		5.8			\$20,534	
TOTAL: Statewide	13,866		6.0			\$29,995	



 \odot Not significantly different than expected.

O Significantly lower than expected.

NR Not reported. Had fewer than five cases evaluated.

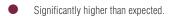
Hysterectomy - Abdominal

Hospital	Cases	Mortality Rating	Length of Stay	Average Charge
Aliquippa Community	2	NR	NR	NR
Alle-Kiski	132	·	2.3	\$14,971
Allegheny General	183	·	4.0	\$14,349
Altoona	261	·	2.7	\$8,507
Bon Secours Holy Family	48	0	3.1	\$8,504
Bradford Regional	120	0	3.0	\$8,730
Brookville	20	0	3.0	\$6,466
Brownsville General	0	NR	NR	NR
Butler Memorial	229	0	2.3	\$8,314
Canonsburg General	1	NR	NR	NR
Charles Cole Memorial	63	0	2.3	\$5,870
Clarion	40	0	2.9	\$7,350
Clearfield	59	0	3.0	\$7,275
Conemaugh Valley Memorial	58	0	3.1	\$12,654
Corry Memorial	31	0	2.6	\$6,656
DuBois Regional	126	0	2.4	\$10,931
Elk Regional	73	0	2.8	\$10,726
Ellwood City	21	0	3.0	\$6,936
Forbes Regional	110	0	3.0	\$14,445
Frick	82	0	2.6	\$6,471
Greene County Memorial	0	NR	NR	NR
Hamot	164	0	2.9	\$8,781
Highlands	8	0	2.7	\$7,284
Indiana Regional	84	0	2.6	\$10,986
Jameson Memorial	126	0	3.2	\$9,691
Kane Community	44	0	2.1	\$5,201
Latrobe Area	100	0	2.7	\$7,879
Magee-Womens	753	0	3.0	\$16,386
Meadville	73	·	3.2	\$7,520
Medical Center Beaver	174	·	2.7	\$8,159
Mercy Jeannette	111	0	3.0	\$9,613
Mercy Pittsburgh	323	•	4.1	\$16,471
Mercy Providence	2	NR	NR	NR

- Significantly higher than expected.
- O Not significantly different than expected.
- O Significantly lower than expected.
- NR Not reported. Had fewer than five cases evaluated.

Hysterectomy - Abdominal

Hospital	Cases	Mortality Rating	Length of Stay	Average Charge
Meyersdale Community	1	NR	NR	NR
Miners	1	NR	NR	NR
Monongahela Valley	48	0	2.9	\$9,181
Monsour	0	NR	NR	NR
Nason	44	0	3.3	\$5,828
Ohio Valley General	32	0	2.5	\$10,977
Punxsutawney Area	43	0	2.8	\$8,118
Saint Vincent Health	123	0	2.9	\$20,227
Sewickley Valley	157	0	2.2	\$11,519
Sharon Regional	32	0	3.1	\$9,827
Somerset Center Health	37	0	2.8	\$8,272
St Clair Memorial	143	0	3.2	\$7,766
Suburban General/Pgh	2	NR	NR	NR
Titusville Area	57	0	2.8	\$7,416
Uniontown	173	·	2.7	\$5,086
United Community	50	·	3.3	\$6,377
UPMC Bedford	40	0	2.1	\$7,400
UPMC Braddock	12	0	3.6	\$12,768
UPMC Horizon	117	·	3.0	\$9,128
UPMC Lee Regional	137	·	3.0	\$12,077
UPMC McKeesport	62	·	2.7	\$11,855
UPMC Northwest	122	0	2.3	\$5,534
UPMC Passavant	105	·	2.5	\$14,269
UPMC Presby Shadyside	80	·	2.8	\$23,172
UPMC South Side	6	·	3.8	\$13,140
UPMC St Margaret	65	0	3.5	\$15,144
Warren General	65	0	3.1	\$7,251
Washington	151	·	2.8	\$10,337
Western Pennsylvania	362	0	2.9	\$20,364
Westmoreland Regional	166	0	2.7	\$6,862
Windber	55	0	2.7	\$9,118
Western Pennsylvania	6,295		2.9	\$11,796
TOTAL: Statewide	17,749		2.9	\$17,614



 $[\]odot$ Not significantly different than expected.

NR Not reported. Had fewer than five cases evaluated.

O Significantly lower than expected.

Hysterectomy - Vaginal

Readmission Rating

				Keaamis		
Hospital	Cases	Mortality Rating	Length of Stay	For Any Reason	For Complication or Infection	Average Charge
Aliquippa Community	0	NR	NR	NR	NR	NR
Alle-Kiski	112	0	1.6	0	0	\$11,415
Allegheny General	53	0	2.2	0	0	\$11,327
Altoona	80	0	2.0	0	0	\$8,341
Bon Secours Holy Family	30	0	2.4	0	0	\$8,064
Bradford Regional	82	0	2.4	0	0	\$7,395
Brookville	17	·	2.3	0	0	\$6,620
Brownsville General	0	NR	NR	NR	NR	NR
Butler Memorial	77	0	1.5	0	•	\$7,336
Canonsburg General	2	NR	NR	NR	NR	NR
Charles Cole Memorial	22	·	2.1	0	0	\$5,261
Clarion	26	0	2.1	0	0	\$7,662
Clearfield	59	·	2.2	0	0	\$5,455
Conemaugh Valley Memorial	30	·	1.7	0	0	\$12,491
Corry Memorial	19	·	1.5	0	·	\$4,524
DuBois Regional	35	0	1.9	0	0	\$10,860
Elk Regional	2	NR	NR	NR	NR	NR
Ellwood City	41	·	1.6	0	·	\$5,857
Forbes Regional	141	0	1.8	0	0	\$12,181
Frick	21	\odot	2.2	0	\odot	\$5,191
Greene County Memorial	0	NR	NR	NR	NR	NR
Hamot	249	·	2.0	0	·	\$9,038
Highlands	6	0	2.3	0	0	\$6,141
Indiana Regional	59	0	1.8	0	0	\$9,886
Jameson Memorial	29	·	2.8	0	·	\$10,222
Kane Community	0	NR	NR	NR	NR	NR
Latrobe Area	51	\odot	2.1	0	\odot	\$5,858
Magee-Womens	364	\odot	1.7	•		\$14,148
Meadville	52	0	1.9	0	0	\$6,789
Medical Center Beaver	203	0	1.7	0	0	\$5,960
Mercy Jeannette	30	0	2.2	0	0	\$8,678
Mercy Pittsburgh	35	0	2.6	0	0	\$14,846
Mercy Providence	0	NR	NR	NR	NR	NR

- Significantly higher than expected.
- O Not significantly different than expected.
- Significantly lower than expected.
- NR Not reported. Had fewer than five cases evaluated.

Hysterectomy - Vaginal

	Rati	

				Hoadiiii	soluli mailily	
Hospital	Cases	Mortality Rating	Length of Stay	For Any Reason	For Complication or Infection	Average Charge
Meyersdale Community	2	NR	NR	NR	NR	NR
Miners	2	NR	NR	NR	NR	NR
Monongahela Valley	60	0	1.5	0	0	\$8,178
Monsour	0	NR	NR	NR	NR	NR
Nason	18	0	2.4	0	0	\$5,594
Ohio Valley General	38	0	2.3	0	0	\$9,137
Punxsutawney Area	10	0	1.8	0	0	\$7,095
Saint Vincent Health	98	0	2.3	0	0	\$20,558
Sewickley Valley	74	0	1.7	0	0	\$10,730
Sharon Regional	21	0	2.3	0	0	\$11,170
Somerset Center Health	25	0	1.7	0	0	\$6,277
St Clair Memorial	36	·	2.4	0	·	\$6,632
Suburban General/Pgh	6	·	1.6	0	·	\$7,154
Titusville Area	17	0	1.9	0	0	\$7,059
Uniontown	91	0	2.0	0	0	\$5,532
United Community	24	0	2.4	0	0	\$5,676
UPMC Bedford	46	0	1.5	0	0	\$6,379
UPMC Braddock	1	NR	NR	NR	NR	NR
UPMC Horizon	73	0	2.2	0	0	\$8,571
UPMC Lee Regional	78	0	2.2	0	0	\$10,374
UPMC McKeesport	14	0	2.0	0	0	\$12,448
UPMC Northwest	20	0	2.3	0	0	\$6,141
UPMC Passavant	45	0	2.0	0	0	\$12,595
UPMC Presby Shadyside	32	0	2.2	0	0	\$17,898
UPMC South Side	4	NR	NR	NR	NR	NR
UPMC St Margaret	12	0	2.1	0	0	\$12,944
Warren General	9	0	2.1	0	0	\$12,209
Washington	98	0	1.7	0	0	\$7,813
Western Pennsylvania	76	0	1.8	0	0	\$18,396
Westmoreland Regional	49	0	1.8	0	0	\$5,526
Windber	10	0	2.1	0	0	\$9,284
Western Pennsylvania	3,166		1.9			\$9,886
TOTAL: Statewide	7,491		1.8			\$13,511

Significantly higher than expected.

 \odot Not significantly different than expected.

O Significantly lower than expected.

NR Not reported. Had fewer than five cases evaluated.

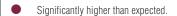
Prostatectomy - Radical

Hospital	Cases	Mortality Rating	Length of Stay	Average Charge
Aliquippa Community	1	NR	NR	NR
Alle-Kiski	24	0	3.7	\$16,866
Allegheny General	98	0	2.2	\$16,126
Altoona	14	0	3.5	\$13,625
Bon Secours Holy Family	4	NR	NR	NR
Bradford Regional	9	0	3.9	\$14,781
Brookville	1	NR	NR	NR
Brownsville General	3	NR	NR	NR
Butler Memorial	22	0	2.8	\$13,666
Canonsburg General	2	NR	NR	NR
Charles Cole Memorial	2	NR	NR	NR
Clarion	10	0	3.6	\$12,257
Clearfield	0	NR	NR	NR
Conemaugh Valley Memorial	33	0	2.8	\$14,564
Corry Memorial	0	NR	NR	NR
DuBois Regional	2	NR	NR	NR
Elk Regional	2	NR	NR	NR
Ellwood City	4	NR	NR	NR
Forbes Regional	20	0	3.9	\$14,854
Frick	15	0	4.7	\$12,064
Greene County Memorial	8	0	2.9	\$10,743
Hamot	24	0	4.6	\$14,301
Highlands	0	NR	NR	NR
Indiana Regional	5	0	2.7	\$15,434
Jameson Memorial	22	0	4.5	\$18,272
Kane Community	0	NR	NR	NR
Latrobe Area	28	O	2.7	\$9,471
Magee-Womens	2	NR	NR	NR
Meadville	1	NR	NR	NR
Medical Center Beaver	20	0	3.5	\$10,610
Mercy Jeannette	10	O	4.9	\$18,396
Mercy Pittsburgh	41	0	3.1	\$17,459
Mercy Providence	6	0	4.1	\$14,486

- Significantly higher than expected.
- O Not significantly different than expected.
- Significantly lower than expected.
- NR Not reported. Had fewer than five cases evaluated.

Prostatectomy - Radical

Hospital	Cases	Mortality Rating	Length of Stay	Average Charge
Meyersdale Community	0	NR	NR	NR
Miners	3	NR	NR	NR
Monongahela Valley	6	·	4.3	\$12,201
Monsour	0	NR	NR	NR
Nason	4	NR	NR	NR
Ohio Valley General	8	·	4.3	\$14,133
Punxsutawney Area	0	NR	NR	NR
Saint Vincent Health	41	·	4.3	\$35,794
Sewickley Valley	9	0	4.2	\$16,038
Sharon Regional	9	0	4.6	\$24,636
Somerset Center Health	9	0	2.8	\$9,248
St Clair Memorial	18	0	2.8	\$15,185
Suburban General/Pgh	1	NR	NR	NR
Titusville Area	10	0	3.4	\$10,682
Uniontown	23	0	3.4	\$7,099
United Community	4	NR	NR	NR
UPMC Bedford	8	0	4.3	\$12,417
UPMC Braddock	3	NR	NR	NR
UPMC Horizon	7	0	5.0	\$17,183
UPMC Lee Regional	18	•	2.6	\$14,777
UPMC McKeesport	5	0	5.7	\$21,799
UPMC Northwest	8	·	4.7	\$10,271
UPMC Passavant	49	•	3.5	\$17,619
UPMC Presby Shadyside	171	·	2.4	\$28,440
UPMC South Side	1	NR	NR	NR
UPMC St Margaret	23	·	3.1	\$15,842
Warren General	0	NR	NR	NR
Washington	11	·	4.2	\$15,281
Western Pennsylvania	30	·	2.8	\$24,269
Westmoreland Regional	27	·	4.8	\$11,299
Windber	10	·	2.5	\$13,301
Western Pennsylvania	1,125		3.2	\$19,062
TOTAL: Statewide	3,336		3.2	\$25,842



 \odot Not significantly different than expected.

O Significantly lower than expected.

NR Not reported. Had fewer than five cases evaluated.

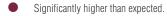
Prostatectomy - Transurethral

Hospital	Cases	Mortality Rating	Length of Stay	Average Charge
Aliquippa Community	1	NR	NR	NR
Alle-Kiski	64	0	2.5	\$10,919
Allegheny General	34	0	2.5	\$10,645
Altoona	101	0	2.8	\$6,558
Bon Secours Holy Family	24	0	2.7	\$6,842
Bradford Regional	12	0	2.6	\$5,406
Brookville	14	0	3.6	\$4,822
Brownsville General	5	0	2.6	\$7,156
Butler Memorial	59	0	2.3	\$6,497
Canonsburg General	14	0	3.1	\$12,003
Charles Cole Memorial	17	0	2.3	\$4,394
Clarion	18	0	2.1	\$6,581
Clearfield	18	0	3.6	\$8,404
Conemaugh Valley Memorial	55	0	2.6	\$8,156
Corry Memorial	0	NR	NR	NR
DuBois Regional	40	0	2.5	\$10,703
Elk Regional	11	0	1.9	\$7,929
Ellwood City	9	0	3.0	\$4,012
Forbes Regional	64	0	3.0	\$8,627
Frick	37	0	3.9	\$6,745
Greene County Memorial	8	0	2.4	\$6,831
Hamot	33	0	3.0	\$7,971
Highlands	1	NR	NR	NR
Indiana Regional	11	0	3.3	\$10,338
Jameson Memorial	9	0	2.5	\$10,190
Kane Community	4	NR	NR	NR
Latrobe Area	24	0	3.2	\$8,569
Magee-Womens	0	NR	NR	NR
Meadville	29	·	2.9	\$5,907
Medical Center Beaver	60	0	3.1	\$7,245
Mercy Jeannette	17	·	3.4	\$8,593
Mercy Pittsburgh	44	·	2.5	\$10,533
Mercy Providence	10	·	3.1	\$7,991
Meyersdale Community	0	NR	NR	NR

- Significantly higher than expected.
- O Not significantly different than expected.
 - Significantly lower than expected.
- NR Not reported. Had fewer than five cases evaluated.

Prostatectomy - Transurethral

Hospital	Cases	Mortality Rating	Length of Stay	Average Charge
Miners	1	NR	NR	NR
Monongahela Valley	21	0	3.0	\$11,133
Monsour	2	NR	NR	NR
Nason	16	0	2.6	\$4,763
Ohio Valley General	18	0	2.1	\$7,728
Punxsutawney Area	5	0	4.1	\$8,494
Saint Vincent Health	82	0	2.2	\$20,843
Sewickley Valley	34	0	2.7	\$9,610
Sharon Regional	52	0	3.2	\$9,777
Somerset Center Health	37	0	2.3	\$5,571
St Clair Memorial	82	0	2.7	\$7,729
Suburban General/Pgh	9	0	2.5	\$6,394
Titusville Area	15	0	3.0	\$7,558
Uniontown	84	0	2.9	\$5,164
United Community	32	0	3.0	\$5,514
UPMC Bedford	22	•	2.4	\$6,696
UPMC Braddock	18	0	2.8	\$9,699
UPMC Horizon	17	0	2.4	\$6,670
UPMC Lee Regional	22	0	2.7	\$9,124
UPMC McKeesport	49	0	2.6	\$9,400
UPMC Northwest	8	0	1.9	\$6,001
UPMC Passavant	54	0	2.3	\$11,505
UPMC Presby Shadyside	52	0	2.8	\$16,627
UPMC South Side	13	0	3.7	\$9,603
UPMC St Margaret	34	0	2.5	\$8,317
Warren General	2	NR	NR	NR
Washington	74	O	2.0	\$7,421
Western Pennsylvania	30	0	2.1	\$12,962
Westmoreland Regional	36	0	3.1	\$7,448
Windber	3	NR	NR	NR
Western Pennsylvania	1,857		2.7	\$8,931
TOTAL: Statewide	5,067		2.7	\$12,550



 \odot Not significantly different than expected.

O Significantly lower than expected.

NR Not reported. Had fewer than five cases evaluated.



Pennsylvania Health Care Cost Containment Council

Marc P. Volavka, Executive Director 225 Market Street, Suite 400 Harrisburg, PA 17101 Phone: 717-232-6787 Fax: 717-232-3821

www.phc4.org

Hospitals may have commented on this report.

Copies of their comments are available on the PHC4 Web site or by request.